#### entertainment network (India) limited

**Corporate Office**: 14<sup>th</sup> Floor, Trade World, D-Wing, Kamala Mills Compound, Senapati Bapat Marg, Lower Parel (West), Mumbai – 400 013, India. Tel: 022 6753 6983.

August 30, 2023

BSE Limited,	National Stock Exchange of India
Rotunda Building, P. J. Towers,	Limited,
Dalal Street, Fort, Mumbai- 400001	Exchange Plaza, Bandra Kurla Complex,
	Bandra (East), Mumbai – 400 051

BSE Scrip Code: 532700/ Symbol: ENIL

#### **Sub: Annual Report for the Financial Year 2022-23**

Dear Sir/Madam,

Pursuant to the Regulation 34 of the Securities and Exchange Board of India (Listing Obligations and Disclosure Requirements) Regulations, 2015, as amended from time to time ('Listing Regulations'), please find enclosed herewith the Annual Report of Entertainment Network (India) Limited for the financial year 2022-2023 comprising of the Notice of the AGM, Report of the Board of Directors, Auditors' Report, Audited Standalone and Consolidated Financial Statements, Report on Corporate Governance, Management Discussion and Analysis, Business Responsibility & Sustainability Report, Integrated Report, other documents required to be attached thereto, etc. for the financial year 2022-2023.

Annual Report is also available at the Company's website: <a href="www.enil.co.in/financials-annual-reports.php">www.enil.co.in/financials-annual-reports.php</a>.

24<sup>th</sup> Annual General Meeting (AGM) will be held on **Friday, September 22, 2023** at **3.00 p.m. IST** through Video Conference (VC) / Other Audio-Visual Means (OAVM).

Thanking you,

For Entertainment Network (India) Limited

Mehul Shah *EVP - Compliance & Company Secretary*(FCS no- F5839)

Encl: a/a



Entertainment Network (India) Limited















Annual Report 2022-23

# **Corporate Information**



#### **Board of Directors**

(As on August 11, 2023)

**Mr. Vineet Jain** 

(DIN: 00003962)

Non- Executive Chairman

Mr. N. Kumar

(DIN: 00007848) Independent Director

Mr. Ravindra Kulkarni

(DIN: 00059367) Independent Director

Mr. Richard Saldanha

(DIN: 00189029) Independent Director

Ms. Sukanya Kripalu

(DIN: 06994202) Independent Director

Mr. N. Subramanian

(DIN: 03083775) Non-Executive Director

#### **Management Team**

Yatish Mehrishi

Manager & Chief Executive Officer

Preeti Nihalani

**Chief Operating Officer** 

Sanjay Kumar Ballabh

Chief Financial Officer

**Udit Tyagi** 

Chief Digital Officer

**Vishal Sethia** 

**EVP & National Content Director** 

**Indira Rangarajan** 

**EVP & National Content Director-**Digital

**Gayatri Kakkar** 

SVP & Head - Human Resources

**Manoj Mathan** 

EVP & Head of International Business

**Kanan Dave** 

VP & Head - Marketing

**Prashant Ramdas** 

VP & Legal Head

#### **Company Secretary**

**Mehul Shah** 

**EVP- Compliance & Company** Secretary

**Auditors** 

Walker Chandiok & Co LLP. **Chartered Accountants** (ICAI Firm Registration number -001076N/ N500013)

**Legal Advisors** 

Singh & Singh Law Firm LLP

Halai & Co., Advocates & Legal Consultants

Khaitan & Co.

**Bankers** 

**HDFC Bank Limited** 

#### **Registrar & Share Transfer Agents (R & TA)**

KFin Technologies Limited (Formerly known as KFin Technologies Private Limited).

Unit: - Entertainment Network (India) Limited, Selenium Tower B, Plot 31-32, Gachibowli, Financial District, Nanakramguda, Hyderabad - 500 032.

Phone: 040-67162222

Toll Free no.: 1800-309-4001

E-mail: einward.ris@kfintech.com

Website: www.kfintech.com

#### **Registered Office**

Entertainment Network (India) Limited. CIN: L92140MH1999PLC120516, 4th Floor, A-Wing, Matulya Centre, Senapati Bapat Marg, Lower Parel (West),

Mumbai - 400 013.

Tel: 022 6662 0600 Fax: 022 6661 5030

E-mail: enil.investorstimesgroup.com

Website: www.enil.co.in

#### **Corporate Office**

Entertainment Network (India) Limited.

14th Floor, Trade World, D wing, Kamala Mills Compound, Senapati Bapat Marg, Lower Parel (West), Mumbai 400 013

Tel: 022 6753 6983



# What's Where



## 02-26

#### **Corporate Overview**

02	Financial	Highl	lights
~-	· ···airciat		5

04 Mirchi – Going beyond the Dial!

05 Digital's remarkable journey

06 Embracing tomorrow with Al

**07** Introducing Mirchi ShAl

08 M-Ping

09 Customized Brand Solutions

10 International Ventures

12 Content – Our North star!

13 Margue audio stories on Mirchi Plus

14 Digital video content on Mirchi Plus

**16** Staying committed to FM

19 Mirchi Music Awards – Bangla

**22** Letter from the CEO

24 Board of Directors

## **27-142**

#### **Statutory Reports**

	•	O,	• •		
	ΝТ	$\sim$		~	$\overline{}$
	м				_

45 Board of Directors' Report

**105** Report on Corporate Governance

130 Management Discussion & Analysis

# 145-264

#### **Financial Statements**

#### **Standalone Financial Statements**

146 Independent Auditor's Report

**160** Balance Sheet

161 Statement of Profit & Loss

**162** Statement of Changes in Equity

163 Statement of Cash Flows

**165** Notes forming part of the Financial

Statements

204 Form AOC-1

#### **Consolidated Financial Statements**

207 Independent Auditor's Report

218 Balance Sheet

219 Statement of Profit & Loss

221 Statement of Changes in Equity

223 Statement of Cash Flows

225 Notes forming part of the Financial

Statements

#### **Forward-looking statements**

Some information in this report may contain forward-looking statements which include statements regarding Company's expected financial position and results of operations, business plans and prospects etc. and are generally identified by forward-looking words such as "believe," "plan," "anticipate," "continue," "estimate," "expect," "may," "will" or other similar words. Forward-looking statements are dependent on assumptions or basis underlying such statements. We have chosen these assumptions or basis in good faith, and we believe that they are reasonable in all material respects. However, we caution that actual results, performances or achievements could differ materially from those expressed or implied in such forward-looking statements. We undertake no obligation to update or revise any forward-looking statement, whether as a result of new information, future events, or otherwise.



Scan the above QR code to know more about us



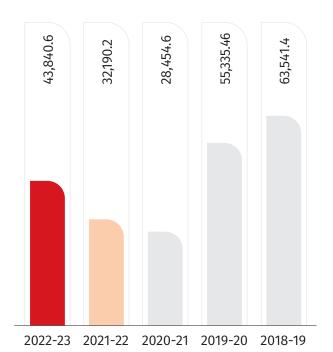
# **Financial Highlights**



					(₹ in lakhs)
Particulars	2022-23	2021-22	2020-21	2019-20	2018-19
Results of Operations			-		
Total Revenue	43,840.6	32,190.2	28,454.6	55,335.5	63,541.4
Earnings before Interest, Taxes, Depreciation and Amortisation (EBITDA) & Exceptional items	8,639.4	5,864.7	3,398.8	13,627.0	15,474.3
Profit/(Loss) before Tax	(2,420.7)	(3,635.6)	(15,339.7)	1,880.8	8,366.2
Net Profit / (Loss)	(1,948.1)	(2,748.1)	(10,926.7)	1,455.8	5,391.9
Financial position					
Equity Share Capital	4,767.0	4,767.0	4,767.0	4,767.0	4,767.0
Reserves and Surplus	69,966.2	72,406.9	75,672.3	87,056.9	88,456.2
Net Worth	74,733.3	77,173.9	80,439.4	91,823.9	93,223.2
Stock information					
Earnings Per Share (in ₹)	(4.1)	(5.8)	(22.9)	3.1	11.3

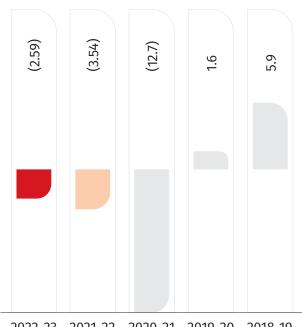
#### **Total Revenue**

(₹ in Lakhs)



#### **Return on Average Net Worth**

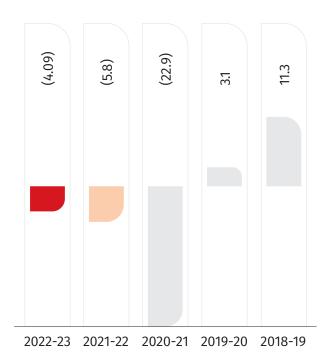
(%)





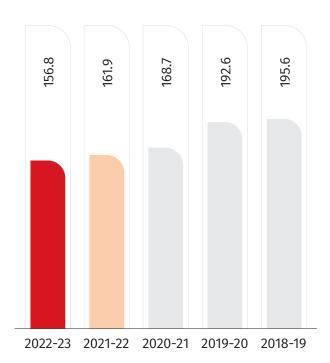
#### **Earnings Per Share**

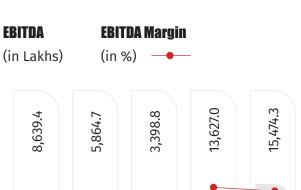
(₹)

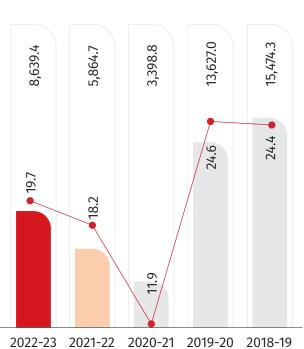


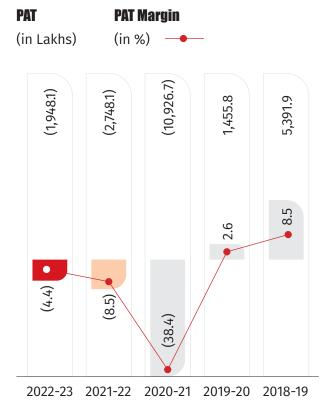
#### **Book Value Per Share**

(₹)











# Mirchi – Going beyond the Dial!



multiplatform entertainment company. This transformation marks the beginning of a new chapter as we embark on a path to achieve significant digital milestones.

Last year, we took a momentous stride towards digital transformation with the launch of our proprietary digital platform, Mirchi Plus. Available as an App (on Android & iOS), a Progressive Web App (PWA), and a Desktop site, Mirchi Plus has seamlessly connected with audiences both within India and across international markets. This significant leap has not only made Mirchi accessible with a simple click, anytime, anywhere, but has also forged a fresh digital identity in the hearts and minds of our global consumers.

But this is just the beginning! Our presence in the digital space will intensify with each passing year, in sync with the evolving preferences of our consumers and the rapid adoption of digital avenues for entertainment. At Mirchi, we aspire to be at the forefront of the digital media and entertainment industry, delivering captivating content across diverse linear and nonlinear platforms. To achieve this, we leverage data-driven insights and cutting-edge technology, striving to foster a robust Indian community while leading the way in audio entertainment.

We remain committed to creating significant shareholder value through both direct and indirect audience monetization, staying committed to enriching the lives of our consumers and elevating the entertainment experience to unparalleled heights.

Mirchi's journey towards digital transformation is a testament to our dedication to innovation and our unwavering pursuit of excellence. With the everchanging landscape of media and entertainment, we embrace the challenges and opportunities ahead, confident in our ability to shape a promising future for Mirchi and all our stakeholders.





# Mirchi Digital's Remarkable Journey in FY23: Exponential **Growth and Achievements**

FY23 has been a remarkable year for Mirchi Digital, witnessing unprecedented growth and remarkable achievements. The launch of our flagship platform, Mirchi Plus, in July'22 marked a turning point.



Living up to its promise of being the "Kahaniyon Ka Asli Adda" (The True Hub of Stories), Mirchi Plus platform offers a vast library of content with hundreds of hours of captivating stories. A diverse pool of creators and producers have crafted marguee audio content across a myriad of genres, including romance, thriller, horror, mystery, comedy and more catering to audiences in multiple languages such as Hindi, Tamil, Telugu, Malayalam, Marathi, Gujarati, <mark>Ben</mark>gali, Kanna<mark>da and</mark> beyond. The platform is centered around audio content while also providing Bollywood video content and text stories, offering an immersive storytelling experience.

Marking our foray into the Indian Audio OTT space, Mirchi Plus has

made an impressive impact in just 9 months since its launch. We have successfully scaled our Owned and Operated (O&O) platform, attracting a substantial user base of approximately 4.6 million by the year-end. The most striking aspect of this achievement is that nearly 80% of this traction was generated organically, reflecting the profound resonance and acclaim Mirchi Plus has garnered among our cherished audience.

During these 9 months, Mirchi Plus has set new industry benchmarks, boasting one of the best stickiness ratios (DAU/MAU - Daily Active Users to Monthly Active Users) and exceptionally high open rates on its platforms, surpassing all competition. Our dedication to delivering engaging and compelling content has resonated with users, resulting in a thriving and loyal user base.

Moreover, we took a strategic decision to aggregate and consolidate all our Social Media Assets, including Filmy Mirchi and Mirchi Play, under the Mirchi Plus umbrella. This integration proved to be a game-changer, as Mirchi Plus set new standards for interactions and virality on social media platforms. Notably, on Facebook alone, interactions on Mirchi Plus content reached approximately 8 million in a month, surpassing competitors by a significant margin. The reshares on Mirchi Plus content were an astounding 5 times more than the runner-up, exemplifying the virality of our content. This success opened up an entirely new social programmatic revenue line for Mirchi Plus from Facebook.

Furthermore, the impact of this integration extended to YouTube, where the average monthly revenue surged by an impressive 74%, and views witnessed a remarkable growth of 133% compared to H1 FY22.

As we reflect on the achievements of FY23, we remain dedicated to raising the bar even higher, striving to provide our users with unparalleled digital experiences and further solidifying Mirchi Digital's position as a leading player in the digital media and entertainment landscape. With an unwavering commitment to innovation and audience engagement, we are poised to build upon these achievements and unlock new avenues of growth in the exciting journey ahead.

The most striking aspect of this achievement is that nearly 0% of this traction was generated organically.



# Embracing tomorrow with Al enablement

At the core of our endeavors lies a deep belief in the revolutionary potential of AI. In the pursuit of continuous innovation, this year we explored the transformative capabilities of AI, seeking to uplift the productivity and quality of our content creation processes across all aspects of our operations.

For Mirchi Plus, we employed AI to create more than 100+ stunning thumbnails for audio stories, elevating the visual appeal of our platform. Additionally, AI-based video and display creatives played a vital role in several performance marketing campaigns targeted at Hindi, Tamil and Bangla audiences. The results were remarkable, with AI-generated creatives outperforming creatives done by humans, leading to improved click-through rates (CTRs).

To optimize text-based content generation, we integrated Chat GPT, an AI-powered language model, which assisted in generating approximately 15-20% of our textual content.

In the future, the seamless integration of advanced AI technologies into our processes will not only lead to remarkable cost and time savings but also eliminate our reliance on external vendors, revolutionizing the content creation process and eradicating bottlenecks.

As we continue to explore and embrace the boundless potential of AI, we remain dedicated to driving innovation and leveraging technologies to deliver exceptional content experiences and elevate the overall impact of Mirchi in the dynamic digital landscape.











# **Introducing Mirchi ShAl:** Al powered digital influencer

In an ever-evolving digital landscape, the need to stay relevant and resonate with audiences is paramount. As the media and entertainment industry navigates the intricacies of modern-day engagement, harnessing the potential of AI-powered digital influencers emerges as a crucial strategic imperative.

The rise of AI technology has ushered in a new era of content creation and audience interaction. We launched Mirchi ShAI, an AI-powered digital influencer. Mirchi ShAI embodies the perfect blend of human-like persona and AI capabilities, offering an unparalleled opportunity to captivate audiences and establish genuine connections.

Meet Mirchi ShAI, a vivacious and ambitious 24-year-old Indian woman, born into a middle-class family, but with a strong connection to her Indian roots and progressive values. ShAI is passionate about everything Bollywood - from gossip to movies and music. Not only does she share her thoughts on the industry, but she's also a talented singer, showcasing her renditions of popular Bollywood songs on social media. In her free time, she indulges in classic Bollywood films and explores the city's vibrant culture and food scene with her friends. Her dream is to grow her online presence and host her own Bollywood talk show, inspiring young Indian women to pursue their passions, embrace their individuality, and find success on their terms. You can find her interacting with Mirchi RJs and viewers on her Insta handle. In the last 90 days SHAI reached more than 150K Instagram users and engaged with 12K plus of them. Major traction has been garnered with reels. Users have



also started interacting with ShAI in the DMs which is a great sign from a fanbase perspective.

By introducing an Al-powered digital influencer like Mirchi ShAI, brands can unlock a world of possibilities. The demand for relatable, authentic and entertaining content is at an alltime high. A digital influencer like ShAI can effortlessly cater to these requirements, delivering personalized content that resonates with diverse demographics. Through AI-driven insights, ShAI can adapt and tailor her approach to cater to the ever-changing preferences of her audience, fostering a stronger bond and ensuring sustained engagement.

Moreover, the scalability and cost-effectiveness of AI-powered

## In the last 90 days SHAI reached more than 150K Instagram

influencers present a significant advantage. With the ability to reach a vast audience across multiple platforms simultaneously, Mirchi ShAI opens doors to broader markets and enhances brand exposure.

The launch of an AI-powered digital influencer is a forwardlooking investment that positions Mirchi at the forefront of technological innovation. It represents a strategic shift towards embracing progressive technology to elevate brand visibility, customer engagement, and brand loyalty.



# Mirchi expands its digital portfolio with the launch of — M-Ping

Digital audio consumption in India has witnessed substantial growth, both during and post the pandemic. As advertisers recognize the potential of digital mediums to engage with their target groups through data-driven and ROI-oriented ad spends, the demand for effective audio marketing solutions has surged.

In response to this evolving landscape, and leveraging our expertise in audio monetization of FM Radio, we introduced a comprehensive solution for advertisers - M-Ping. This onestop solution enables advertisers to reach relevant audiences across all audio OTT platforms, delivering end-to-end audio campaigns encompassing ideation, creation, and execution.

M-Ping adopts an audience-centric and platform-agnostic approach, empowering brands to connect with their audiences regardless of the audio platform they are tuned into. Its advanced affinity-based targeting ensures precise customer segmentation based on parameters such as cities, pin codes, gender, age, affinity, category, language, devices, OS, and more, maximizing ROI for advertisers.

With the ability to target approximately 100 million unique users via renowned ad exchanges like AdsWizz, Magnite, Triton, DV360, and others across 200+ publishers, M-Ping excels in granular targeting. This level

With the ability to target approximately

100 million unique users via renowned ad exchanges like AdsWizz, Magnite, Triton, DV360, and others across 200+ publishers, M-Ping excels in granular targeting.

of precision enables advertisers to engage with their specific customer segments effectively, capitalizing on Mirchi's extensive audio expertise.

The launch of M-Ping further bolsters Mirchi's diverse multimedia solution approach, enabling advertisers to communicate with their target audience more effectively across various online advertising mediums, formats, and platforms. In FY23, the introduction of M-Ping marked a significant milestone, positioning it as a pivotal destination for advertisers seeking comprehensive digital audio marketing solutions. The platform's audience-centric and platform-agnostic approach ensures seamless connections between advertisers and their target audiences, empowering brands to navigate the digital audio ecosystem with unparalleled efficacy.



# Empowering Brands with Customized Solutions: Mirchi's FY23 Success Stories

Mirchi's core strength lies in its ability to craft tailored "solutions" for advertisers, offering a wide array of creative strategies to achieve impactful brand engagement. With a diverse radio network, a robust digital content creation engine, and a thriving Live business unit, Mirchi has evolved into a comprehensive media powerhouse.

At the heart of our offerings is Mirchi Brewery, a dynamic ideation, planning, and execution unit, dedicated to delivering ingenious solutions for brands. Recognizing that consumers prioritize their experiences over platforms, we center our approach on developing compelling content that resonates with presentday audiences. Our content dissemination spans multiple platforms, encompassing FM, digital, social media, television channels and more ensuring maximum reach and impact.

Moreover, Mirchi Impact Properties offer brands the opportunity to connect with audiences in a more immersive manner. In FY23, we achieved remarkable success with the production and execution of major digital impact properties. Notable highlights include "What Women Want with Kareena Kapoor Khan" Season 4, "Shape of You with Shilpa Shetty," and "Dream Homes with Gauri Khan," alongside innovative solution-led regional IPs like "Mirchi Rock n Dhol" and "Green Yodha." These events. reimagined with strong digital components, garnered widespread acclaim, leading to an impressive haul of 37 awards across various advertising forums, including Best Digital, On-ground, Interactive, CSR and Radio campaigns.



The Solutions business not only earned us strong client retention but also secured the coveted 'Station of the Year' accolade at the Golden Mike Awards for the second consecutive year. Additionally, our impactful work on the WHO campaign was acknowledged at the G-20 Youth Summit, where it was showcased as a successful case study, affirming the promising potential for substantial growth in the Solutions business.

As we look ahead, we are committed to continuously innovating and collaborating

These events, reimagined with strong digital components, garnered widespread acclaim, leading to an impressive haul of

**37 awards** across various advertising forums

with brands to create meaningful and memorable experiences for audiences. Mirchi's dedication to customized solutions, backed by our relentless pursuit of excellence, positions us at the forefront of the media and entertainment industry, propelling us towards a future marked by unprecedented success and growth.





# Mirchi's International Ventures: Navigating Diverse Markets and Embracing Opportunities

#### **North America**

In 2019, Mirchi launched its inaugural US station in the tri-state area comprising New York, New Jersey, and Connecticut. Expanding rapidly we reached cities such as Raleigh-Durham, Philadelphia, Baltimore, Cleveland, Columbus, Atlanta, and St. Louis. This expansion was facilitated through a brand licensing arrangement with a local partner, utilizing HD radio technology.

At present, Mirchi is accessible through two terrestrial stations in the US, namely in New Jersey and Dallas. These two stations are among the three largest radio markets for South Asian radio in the US, both in terms of revenue potential and listener base.

While New Jersey has been in existence since January 2019, the Dallas station was launched in April'2022. Besides these terrestrial stations, Mirchi is also available online on www.radiomirchiusa. com, Amazon Alexa, and the Mirchi Plus App, which was launched in mid-February 2022.

In New Jersey, we are the undisputed leader in revenue with an estimated 50% revenue share in a 3-player market, which also indicates our listenership leadership status. In Dallas where we have a brand and content licensing agreement with FA (Fun Asia) Radio International LLC, the product has been well received and is getting good feedback, the call-ins to the station being a clear indicator of the love for the station.

We exited the San Francisco market in January 2023 and are now scouting for another partner/opportunity to re-enter this market.

The Mirchi App was launched in Canada in April'2022, with the lead station being "Yo Punjabi", a station targeted at the large Punjabi diaspora in Canada.



#### UAE

With a strong brand name and high-quality content, we enjoyed a successful presence in the UAE for over 8 years through a Brand & Content License agreement with the Abu Dhabi Media Company. After re-entering the market in March 2021, we partnered with Dolphin Recording Studio to transform their brand

Suno FM into the new and vibrant Mirchi 102.4FM. Within two years of its launch, Mirchi 102.4 FM has garnered a unique listening experience for discerning audiences in the UAE. Our RJs and official Mirchi handle have become the 2nd largest on social media, standing out in a competitive market with 10 other vernacular stations.





#### Bahrain

In 2019, we participated in the bidding process for the station license in Bahrain. The results of the bidding were announced in June 2020, during the midst of the pandemic and was launched on May 9, 2021. Bahrain faced a "red alert" status for almost 9 months of FY21 and more than 4-5 months of FY22 due to the pandemic's impact.

As a consequence of the pandemic and its implications on the local economy, the estimated market potential in Bahrain significantly contracted, declining by nearly 50%. This contraction was primarily attributed to Bahrain being a relatively small market, with many businesses closing down during the pandemic.



Additionally, a considerable portion of our target audience (South Asians) had returned to their home countries, resulting in a substantial reduction in advertising expenditures from businesses targeting this demographic.

We remain committed to the market as we make our operations more efficient and profitable in Bahrain.



#### Oatar

In partnership with a local partner, we launched MirchiOne in Qatar in March 2021. MirchiOne has firmly established itself as the radio station of choice, both for listeners and advertisers in Oatar. In the 2 years we have been in the market, we have also established a robust activation business, being the only non-paying brand to be given a Fan Zone during the football World Cup in Qatar by the Government, a validation of the reputation of the brand in Oatar.



#### **Future Expansion**

Mirchi envisions expanding to several more countries through Brand and Content licensing routes, while aggressively promoting the Mirchi Plus app for future subscription revenue. We recognize the potential in international markets with sizable Indian and South Asian populations, offering opportunities for Brand Mirchi to thrive not only as a radio station but also in events, concerts, and digital content. The possibilities for Brand Mirchi in international markets are vast and promising.





With each year that goes by, our commitment to a platform-agnostic, content-first strategy grows stronger. As mentioned earlier, FY23 marked a significant milestone in our content creation journey with the launch of Mirchi Plus. This platform has enabled us to expand our offerings beyond hyper-local FM Radio content, providing our audience with a diverse range of high-quality entertainment content in audio, video and text formats.

The dedicated team at Mirchi Plus has been nothing short of exceptional in their creativity and productivity. From celebrity shows that create a buzz to thrilling audio stories and impactful videos, we have consistently delivered captivating and engaging content across all verticals.

Our focus on content remains unwavering as we continue to cater to the evolving preferences of our audience. By placing content at the heart of our endeavours, we strive to offer experiences that resonate with our listeners and viewers, strengthening our position as a leading entertainment platform.

As mentioned earlier, FY23 marked a significant milestone in our content creation journey with the launch of

Mirchi Plus.



# Marquee Audio Stories led the way for Mirchi Plus

In the realm of Digital Audio Stories, Mirchi Plus has truly excelled, creating an impressive library of over 3000+ hours of original audio content across various content categories, including romance, thriller, horror, mystery, comedy, and more. Our dedicated team of domain experts has consistently engaged, inspired, and entertained audiences in multiple languages, including Hindi, Punjabi, Marathi, Gujarati, Bangla, Telugu, Kannada, and others.

Throughout the year, Mirchi Plus has proudly stood as the 'Kahaniyon Ka Asli Adda' - the true destination for entertainment in the Indian audio OTT space. We have witnessed the launch of several marquee shows that not only generated significant buzz but also earned prestigious accolades, including the Golden Mikes and ACEF awards.

Our marquee shows have been nothing short of extraordinary, featuring renowned narrators and hosts who brought these captivating stories to life. The lineup includes "1000 Crore ki Laash" narrated by Nawazuddin Siddiqui, "Aakhri Rishta" by Neena Gupta, "196 Phere" voiced by Gopal Dutt, and intriguing true crime stories by Suhaib Illiasi, Purane Khat by Rhea Chakraborty, and a legend's story – Siddhu Moose Wala. These shows have not only

garnered critical acclaim but also resonated deeply with our audience, solidifying Mirchi Plus as a preferred platform for premium audio content.

Furthermore, our ventures into producing marquee shows in regional languages have been met with resounding success. For instance, in Bengali, the captivating "Konkal Ki Kotha bole," narrated by Saurav Das, was inspired by the real-life Robinson Street House Murder in Kolkata, reimagined as a gripping 10-episode series. In Tamil, the groundbreaking "Antharangam Unlimited," the first-ever podcast about sex, sexual health, relationships, and taboos, hosted by actress Reshma Pasupuleti, has received acclaim and recognition, winning the Best Podcast (Health & Fitness) awards at Golden Mikes and ACEF.

The success and impact of our marquee audio stories have reaffirmed Mirchi Plus's position as a leading player in the digital audio entertainment industry. As we continue to innovate and elevate our content offerings, we look forward to even greater achievements and recognition in the year ahead.











# Digital Video Content: A Year of Marvelous Creations



Mirchi's digital video content initiative had an exceptional year, producing a multitude of marquee shows across various video platforms. Our focus on captivating content that resonated with both audiences and brands led to resounding success. Notable highlights include the fourth season of 'What Women Want - with Kareena Kapoor Khan' and the launch of two new IP shows.



'What Women Want' promises honest, insightful, fun and candid conversations between the unabashed Kareena Kapoor Khan and prominent personalities. This show has been a favorite among audiences, delivering engaging and thought-provoking discussions.

'Dream Homes with Gauri Khan' marked the digital debut of film producer and interior designer Gauri Khan as a host. In its first season with six episodes, the show took viewers on a captivating makeover journey of some of Bollywood's most popular celebrities' homes. Gauri Khan's







expertise transformed spaces for well-known personalities like Manish Malhotra, Jacqueline Fernandez, Farah Khan, Katrina Kaif, Kabir Khan and Malaika Arora. The show's success was evident, with millions of fans tuning in on Mirchi Plus platform, YouTube channel, **Colors Infinity HD and SD.** 

Continuing our commitment to diverse content, we also launched new episodes of 'Shape of You with Shilpa Shetty' - a wellness-themed chat show. Shilpa engaged Indian celebrities in discussions about physical and mental wellbeing, resonating with viewers seeking health-related insights.

Adding to the array of captivating content, Mirchi presented 'Hot Seat: Celebrating Unapologetic Individuals,' a riveting 40-minute show that honored remarkable individuals who triumphed over societal challenges. The fiveepisode series featured eminent personalities from diverse backgrounds, including Uorfi Javed, Poonam Pandey, Paras Tomar, Renee Dhyani, and Sridevi Londhe. In each episode, RJ Shardul engaged in enlightening conversations with the guests, delving into their extraordinary life journeys and success stories. The show fearlessly explored themes like taboo, controversy,

and their relentless pursuit of unconventional paths, leaving a profound impact on viewers. From Uorfi Javed and Poonam Pandey's struggles as women in the showbiz industry to Sridevi Londhe's courageous fight against prejudice as Mumbai's first transgender graduate, 'Hot Seat' showcased inspiring tales of resilience and determination. By celebrating these unapologetic individuals, we aimed to ignite conversations and challenge societal norms. The show's empowering narratives served as a testament to the strength of human spirit and the limitless possibilities of breaking barriers.

In addition to these marquee shows, our video team delighted audiences with side-splitting sketches and vox pop videos on trending topics. We catered to both short-form and long-form content, ensuring a wide range of entertainment options for our viewers.

As we move forward, Mirchi remains committed to delivering exceptional digital video content that captivates, entertains, and sparks conversations. With a focus on innovation and creativity, we look forward to exceeding expectations and achieving even greater heights in the vear ahead.

#### Mirchi

remains committed to delivering exceptional digital video content that captivates. entertains and sparks conversations.





# Staying committed: Crafting citycentric content on FM that connects

As our digital ventures flourish, FM radio remains firmly entrenched as the heart of our business. In the past year, we crafted an exceptional array of radio content that resonated deeply with our cherished listeners and earned accolades from esteemed industry bodies. Here are just a few glimpses of our remarkable achievements:

#### Mirchi Mumbai celebrated Valentine's Day with Mumbai Police

We celebrated Valentine's Day with Mumbai Police, by going to different locations of Mumbai; holding banners & gifting roses to Mumbai Police and telling them 'We Love You'! Perfect blend of on-air & on-ground execution where emotional stories around them were shared by Mumbaikars. It culminated with an exclusive interview with the commissioner. Shri Vivek Phansalkar. Till date this is his only radio interview. Cherry on the cake being - the official Instagram handle of Mumbai Police shared our Insta reel saying: 'Overwhelmed by the love & affection that came our way today, Mirchi was never as sweet ⊙ We are glad to be your Valentines!'

# Sun Siren Sun campaign made ways for ambulances in Delhi

Using the power of radio, through this initiative, we successfully created green corridors for patients. We helped them reach the hospital before time, by announcing the LIVE locations of the patients shared by the ambulance pilot. While the initiative was able to help spread awareness on many critical fronts, the highlight that won us over was saving the life of a three-monthold kid. Through a collaborative

effort run solely through radio and calls we were able to help the ambulance reach the hospital before time. The initiative was applauded by government officials and film stars who took the oath to make way for ambulances. The initiative also won us a Golden Mike Award 2023 for Best Public Service Initiative by a Broadcaster.







#### Mirchi Jaipur's Uperman literally spreads love in the air

Celebrating love, too cliched, flying in love, the best feeling in the world, right? Well Mirchi Jaipur made that happen for a lucky couple. During the Valentine's week, Mirchi's Uperman found out the most unconventional love story of the town and the couple were taken on a hot air balloon ride, and their flight of love started. This was marked as one of the biggest and first of its kind activity in Rajasthan.



#### Jaam Pe Jam: Chandigarh learns traffic rules with some dance & music

From Radio to Road, Mirchi Chandigarh Jocks got on the major traffic lights of Chandigarh to perform & dance on parody songs which carried a message of having better sense about new traffic rules. Also, our entire content team, with a bunch of volunteers were carrying meme placards which were covered by many digital portals and newspapers. We collaborated with Chandigarh traffic police, our team was in constant touch with DSP Traffic, who also became a co-jock in our morning show with our morning show host - Mirchi Vishal, More than 250

people reached out to us through calls and our team answered their queries keeping Chandigarh Police in loop, regarding the new traffic rules.





#### This monsoon Mirchi Jaipur wishes -**Happy Gaddhe to You!**

One of the most talked about campaigns of Mirchi Love Jaipur was launched in the monsoon month. The euphoria of the first showers soon turns to the blues as potholes emerge on our roads. Mirchi came forward to address this issue, wherein we went on roads with cake and balloons to celebrate the birth of potholes,

talked about the places where people are facing problems related to the potholes. This was a Radio + On Ground activity, which was a success, as a result of which some of the potholes were repaired by the authorities.





#### Mirchi Khushir Pujo: The most awaited Durga Puja celebration of Kolkata

Mirchi Khushir Pujo was back with a bang post Covid in 2022! The celebration of the underdog pujo communities was the peak of our talking point! Our promotions included multiple touch points like various promos, a series of fun sparkler called Doibobaani, which are conversations between Durga with her family members and children including Mahishashur! An anthem made inhouse played during that period. Along with radio mentions that spoke about the fun. humour and emotions associated with para pujos, Mirchi Jocks also visited around 50 odd paras, all around the city. The finale was in one of the biggest malls of the city with various musical entertainment acts and gaming rounds and the champion was decided in presence of Tolly town celebs!



In November 2022, Team Telugu launched "Mirchi Men-O-Pause,"

a thought-provoking campaign dedicated to raising awareness about men's mental health.

#### **#SheVaccine #RespectWomen #GenderEquality**

A powerful movement aimed at fostering respect for women and promoting gender equality was initiated by our Telegu team. The campaign's message resonated strongly, encouraging men with progressive views to champion the cause, and it garnered widespread appreciation on-air and across social media platforms. Esteemed hyper-local media outlets such as DailyHunt, 123telugu. com and Sakshi applauded the campaign's impact, further solidifying its success.

#### Dorikithene Donga – 1 artist 23 characters, a must listen audio book

A crowning achievement followed with the release of the New York Radio Award Festival Nominated audio book, "Dorikithene Donga" (Innocent until Proven Guilty). This thrilling adaptation of a popular novel from the 1960s, written by Kovvali Lakshmi Narasimha Rao. kept audiences on the edge of their seats. The audio book, published on the Mirchi Plus App in August 2022, quickly became a crowd favorite, thanks to its immersive storytelling and masterful use of Telugu colloquial preferences and background scores. Remarkably, a single VO artist brought all 23 characters to life, while the producer skillfully coordinated resources across two different states in Southern India (Andhra Pradesh & Telengana), showcasing the team's passion for delivering exceptional content

#### Mirchi says MEN-O-PAUSE! And reconsider your mental health

In November 2022, Team Telugu launched "Mirchi Men-O-Pause." a thought-provoking campaign dedicated to raising awareness about men's mental health. The campaign urged progressiveminded men in society to break free from stereotypes and embrace vulnerability and honesty. Dramatic monologues by RJ Saran on Mirchi's social media handles, along with satirical and humorous on-air promos, conveyed the message with impact. The campaign struck a chord with the public, prompting an outpouring of support through calls and messages to the jocks and stations. It was even nominated in the prestigious #E4MGoldenMikes2022 Best Radio Campaign for Self-**Promotion, underscoring its** effectiveness.







# Mirchi Music Awards Bangla 2023: Celebrating the finest in Bangla Music

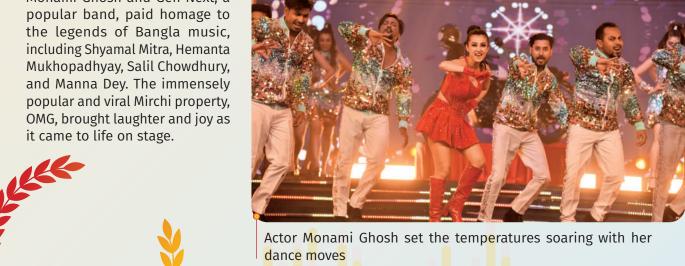
Once again, Mirchi Music Awards Bangla set a new standard in the realm of musical excellence. The grand celebration of Bangla music unfolded with excitement and revelry, showcasing the industry's finest talents. As the biggest and only platform to honor Bangla music, the award function gathered stars from the music, film, and television fraternity for a night of unforgettable performances and recognition.

Hosted by the versatile Parambrata and Imon Chakraborty, with special appearances by Mirchi Agni and Mirchi Somak, the event was truly epic. The power-packed lineup featured mesmerizing tributes to the iconic musical creations of Bangla bands by Sidhu from the renowned Bengali band Cactus and the noted musician Trisha. Elite composer Jeet Ganguly graced the stage with a superlative performance, captivating the audience.



Sidhu, a member of the famous Bengali band Cactus and the noted musician Trisha paid tribute to some of the most famous musical creations of Bangla bands

The night continued to dazzle with scintillating dance moves by actor Monami Ghosh and Gen Next, a it came to life on stage.



Adding to the electrifying atmosphere, the hottest couple in Tollywood, Ankush-Oindrilla, delivered a performance that left a lasting impression. The event witnessed the presence of the crème de la crème of Bengali entertainment, including Prosenjit Chatterjee, Tanusree Shankar, Sibaprasad Mukherjee, Nandita Roy, Anindya Chatterjee, Jayati Chakraborty, Swagatalakshmi Dasgupta, Gaurav Chakraborty, Ridhima Ghosh, Arunima Ghosh, Madhumita Sarcar and many other renowned names.

The digital promotion for MMA Bangla reached an impressive 12.5 million, with the telecast garnering a reach of over 2.9 million on Viacom 18's leading television networks, Colors Bangla SD & HD. Mirchi Music Awards Bangla brought together the industry's best, and it was a night to remember as the melodies of Bangla music enchanted and inspired all.



Hottest couple in Tollywood: Ankush-Oindrilla gave the audience a performance to remember



Popular band Gen Next paid another musical tribute to the legends of Bangla music: Shyamal Mitra, Hemanta Mukhopadhyay, Salil Chowdhury and Manna Dey





Tapa Tini from the film *Belashuru* won the award for the Film Song of the Year. *Belashuru* also won the award for the Film Album of the Year



In the Listeners' Choice Categories: X=prem effected a clean sweep. It not only won the award for Album of the Year, but one of its songs: Bhalobashar Morshume (female version) sung by Shreya Ghoshal and composed by Saptak Sanai Das w<mark>o</mark>n the <mark>a</mark>war<mark>d</mark> for Song of the Year as well



Haimanti Shukla was honoured with the Lifetime Achievement Award



Anindya Chatterjee won the awards for both - the Film lyricist and Composer of the year



Usha Uthup won the award for the Female Vocalist of the year for the song Phire Takao from the film Kolkatar Harry



Popular band Gen Next paid another musical tribute to the legends of Bangla music: Shyamal Mitra, Hemanta Mukhopadhyay, Salil Chowdhury and Manna Dev





# **Letter from the CEO**



### Charting our course towards a digital future



Over the years, Mirchi has made a successful transition from being a single-medium entity to a vibrant, city-centric entertainment Company, offering services across multiple platforms. Warm greetings to each of you! As I write to you for the first time as the CEO of Mirchi, I am filled with a sense of excitement at what lies ahead. Your Company has been a mainstay of the radio industry for years but I believe we are at the cusp of something even bigger.

Everyone today is complaining about the deluge of media hitting them from everywhere - social media on their phones to hundreds of channels, OTT platforms, Podcasts... the list is getting longer. In the midst of all this, we want your Company to retain its core - a traditional advertising business on the back of great content while continuing to develop its muscle in the digital space. I believe that there is immense untapped potential both in the traditional and digital spaces that we want to capitalize

Over the years, Mirchi has made a successful transition from being a single-medium entity to a vibrant, city-centric entertainment Company, offering services across multiple platforms. This transformation, expedited by the digital disruption during the pandemic, places us in the midst of an exciting era in the media industry. Our consumers' choices are constantly evolving, and the digital revolution has unlocked new avenues for captivating content. While our traditional advertising business remains integral to our legacy, we are keenly focused on exploring and expanding our digital footprint.





With our versatile radio network, strong digital content creation infrastructure, and a thriving Live business unit, Mirchi has matured into a comprehensive media conglomerate.

The challenges posed by the pandemic have been significant, but they also brought about a sense of urgency to reassess the cost models and to streamline operations. This experience has helped your Company emerge as a leaner, more efficient organization with the healthiest operating numbers in the industry. The radio business has shown incredible resilience during these trying times. Record volumes and an increased number of billers have demonstrated that when it comes to hyper-local engagement, radio and Radio Mirchi remain unparalleled.

Mirchi's core competence lies in its unique ability to create tailored "solutions" for advertisers. By offering a broad spectrum of creative strategies, we facilitate impactful brand engagement. With our versatile radio network, strong digital content creation infrastructure, and a thriving Live business unit, Mirchi has matured into a comprehensive media conglomerate. the heart of our strategy is Mirchi Brewery, a vibrant unit dedicated to ideation, planning, and execution. Understanding that today's consumers value experiences over platforms,

we've centered our approach on developing engaging content that resonates with current audiences. Our content distribution spans across multiple channels - FM, digital, social media, television and more, ensuring maximum reach and impact. Our solutionsbased model has not only helped retain a strong client base but also bagged the 'Station of the Year' award at the Golden Mike Awards for the second consecutive year. Additionally, our significant contribution to the WHO campaign was recognized at the G-20 Youth Summit, indicating a promising trajectory for substantial growth in our Solutions business.

Last year, we marked a pivotal milestone towards digital transformation with the unveiling of our exclusive digital platform, Mirchi Plus. Accessible as an App (on Android & iOS), a Progressive Web App (PWA), and a desktop site, Mirchi Plus has seamlessly connected with audiences both in India and internationally. This significant leap has not only brought Mirchi to everyone's fingertips, anytime, anywhere, but has also carved a new digital identity in the hearts and minds of our global consumers. Within just 9 months of its launch, Mirchi Plus has successfully attracted a user base of approximately 4.6 million users. We are using the power of AI to help us innovate. This year, AI revolutionized content creation: in Mirchi Plus, AI designed more than 100 engaging audio story thumbnails. AI also drove impactful video and display campaigns, outperforming humanmade content and elevating clickthrough rates (CTRs). We have also integrated ChatGPT for text-based content, making a substantial contribution.

Our dedication to innovation and leveraging technology to create outstanding content experiences remains steadfast, as we explore AI's boundless potential in the dynamic digital landscape

Adapting to this evolving landscape and leveraging our sales expertise in audio monetization of FM Radio, we introduced M-Ping, a comprehensive solution for advertisers. This platform allows advertisers to reach relevant audiences across all audio OTT platforms, delivering complete audio campaigns from ideation to execution.

The examples above illustrate our clear understanding of the advertiser and more importantly, the consumer of our content. and we are looking to leverage both these strengths in a big way to continue improving your Company's performance, efficiency and profitability.

We remain committed to enhancing shareholder value, enriching the lives of our consumers, and elevating the entertainment experience to unmatched levels.

So, stay tuned as we embark on a journey into a bright, digital future.

#### Yatish Mehrishi

Chief Executive Officer



## **Board of Directors**



Mr. Vineet Jain

(Chairman & Non-Executive Director)

Mr. Vineet Jain is the Managing Director of India's oldest, largest, and most respected media group, the 184-year-old Bennett, Coleman & Co. Limited ('BCCL'), also known as Times Group. He has been driving all operations of BCCL, as well as the content & editorial architecture for the entire Group. Mr. Vineet Jain has been the driving force behind the diversification and expansion of what began as a traditional publishing business under the flagship The Times of India. Today, the Times Group is No. 1 across the media spectrum - be it internet, radio, music, news television, OTT, or out-of-home thanks to his vision and leadership, and hands-on approach.

A combination of business acumen, strategic insight, and creative energy - and a deep understanding of both content and marketing - has helped keep the Times Group future-focused. Underpinning all this is Mr. Jain's obsession with keeping the consumer at the centre of everything the Group does and his abiding belief in the transformative power of positive change. He built the largest omnichannel news network in the country with leadership across


print, digital, and TV mediums, with a keen eye on the product and a constant focus on innovation across the different formats.

The brands - which straddle platforms and audiences - speak to his success. He revolutionized the content behind The Times of India and The Economic Times, making them more contemporary and appealing to even younger audiences today. He played a pivotal role in transforming BCCL into a multimedia company with a powerhouse of brands across Radio (Mirchi), TV (Times Network), OOH (Times OOH), Music (Times Music), Movies (Junglee), and Marquee IPs (Filmfare, Femina, as well as ET Awards and Global Business Summit to name a few).

Mr. Jain spotted the digital trend early on and was instrumental in putting together the building blocks for the internet businesses within the Group. He was actively involved in all aspects of the internet business, leading Times Internet to become the largest news publisher online. He was also instrumental in launching Magicbricks, which is today India's largest real estate marketplace.

His belief that the future of India lies with an educated and engaged youth led to the establishment of Bennett University, and its growing recognition as a respected institution and brand. Under his leadership, Times Pro - the Edtech arm of the Group - has taken the Group's focus on education to the next level with its strong focus on higher education, upskilling, and executive education.

Mr. Jain has won several accolades including The Rajiv Gandhi Award for Corporate Excellence, and Indian Telly Award for his contribution to Indian TV Broadcasting Industry, in 2009: IMPACT Person of the Year, 2013; Entrepreneur of the Year Award 2013 from the Bombay Management Association; Media Person of the Year Award from the International Advertising Association (IAA) in 2015; the Indian Television Academy's 'Sterling Icon of Indian Entertainment - Media'; Art Karat Award for Excellence in Media: and AsiaOne Global Indian of the Year 2018; Lifetime Achievement Award at exchange4media News Broadcasting Awards (enba) 2018; Bharatiya Mahanatam Vikas Puraskar 2018-19; Impact Digital Power 100, 2020: Business Leaders; ITA Hall of Fame, 2020.









Mr. N. Kumar

(Independent Non-Executive Director)

Mr, N Kumar is the Vice Chairman of The Sanmar Group (www. sanmargroup.com), a global billion-dollar conglomerate headquartered in Chennai, India with manufacturing and distribution facilities in Mexico. Egypt and at several locations across India. The Group is engaged in three business sectors - Chemicals, Engineering and Shipping.

Mr. Kumar is an Electronics Engineering Graduate from Anna University, Chennai and a fellow member of the Indian National Academy of Engineering. He is also a fellow life member of The Institution of Electronics and Telecommunication Engineers. Mr. Kumar is the Honorary Consul General of Greece in Chennai.

He is on the Board of various public companies and carries with him over four decades of experience in the spheres of Electronics, Telecommunications, Engineering, Technology, Management and Finance. He is one of the Trustees of WWF-India (World Wide Fund for Nature-India).

As a spokesman of Industry and Trade, he is a former President of the Confederation of Indian Industry (CII) and has participated in other apex bodies. He is the Chairman of the Indo-Japan Chamber of Commerce and Industry.

Mr. Kumar has a wide range of public interests going beyond the confines of corporate management in areas of health, social welfare, education and sports. He is the President of Bala Mandir Kamaraj Trust and Managing Trustee of The Indian Education Trust which runs three Schools.



Mr. Ravindra Kulkarni

(Independent Non-Executive Director)

Mr. Ravindra Kulkarni is one of the most experienced corporate lawyers in India with over fifty years of practice. He is a senior partner of M/s. Khaitan & Co., one of India's leading law firms and has immense experience in all aspects of the law. His practice areas range from mergers & acquisitions, joint ventures, licensing, technology transfers, securities laws, capital markets, both advisory and documentation work relating to domestic IPOs and GDR/ FCCB offerings of securities

by Indian companies and project finance. Mr. Kulkarni is also very experienced in transactions involving restructuring. sick companies financial reconstruction, demergers, spinoffs, sales of assets, etc. He has advised several developers and utilities in government bids for the development of independent power projects and other projects involving private-public partnerships.



Mr. Richard Saldanha

(Independent Non-Executive Director)

Mr. Saldanha, a graduate Mechanical Engineer, served Hindustan Lever & Unilever plc for 30 years. He spent almost 10 vears in Latin America. Rose to be Chairman and CEO of Unilever Peru and a Member of the Unilever Latin America Board.

He returned to India as Managing Director of Haldia Petrochemicals Limited, a 2.5 BN \$ enterprise. Later he spent 5 years as Executive Director and Member of the Board of The Times of India Group to help build organizational capability, culture and competitiveness. He then was 6 years with The Blackstone Group in India as Executive Director responsible for



Operational Excellence in a wide range of Portfolio Companies.

Currently Mr. Saldanha is on the Boards of a few of other prominent firms in India including Apollo health and Lifestyle Ltd. He is Vice Chairman and member of The Court of Governors of the Administrative Staff College of India.

He has always been actively involved with NGOs and CSR initiatives.



Limited.

Birla Health Insurance Company

Limited, UltraTech Cement Limited

and Colgate-Palmolive (India)

Mr. N. Subramanian

(Non-Executive Director)

Mr. N. Subramanian is currently the Executive Director and CEO (New Media & Investments) of Bennett, Coleman & Company Limited - the holding company of Entertainment Network (India) Limited ('ENIL'). Mr. Subramanian joined ENIL in December 2006 and was the Executive Director & Group Chief Financial Officer of ENIL till June 30, 2023.

Mr. Subramanian serves on the Boards of several companies in the Times Group. He has successfully handled a diverse set of roles across functions and businesses in the Times Group. These include transformation of Mirchi from a pure-play FM radio company into a Content, FM, Live Entertainment, and Digital company; turnaround, rise and the leadership of Times OOH, accelerating the growth trajectory of Times Music, shaping education verticals of the Group, and managing joint ventures and partnerships. Mr. Subramanian has also built competent teams under him for Corporate and M&A related deliverables.

He has more than three decades of experience across Media & Entertainment, Financial Services, and FMCG businesses in India and overseas. In addition to Business Strategy, Finance, and Legal, he has also handled Capital and Debt Markets, M&A, and Private Equity in his long and illustrious professional career.

Prior to joining the Times Group, he was the CFO of SBI Life Insurance. He has also held senior management positions in the ICICI Group and Dresdner Kleinworth Capital. During the early part of his professional career, he handled a variety of roles in Brooke Bond Lipton (a Hindustan Unilever Group Company). He holds a Graduate Degree in Commerce and is a Chartered Accountant. Cost Accountant and Company Secretary. He is also an Alumnus of the Harvard Business School, Mr. N. Subramanian has also served on committees/sub-committees constituted by SEBI, RBI, IRDA and the Ministry of Finance.




Ms. Sukanya Kripalu

(Independent Non- Executive Director)

Ms. Sukanya Kripalu is a graduate from St. Xavier's College and alumni of the Indian Institute of Management, Calcutta. She is a consultant specializing in the area of marketing, strategy, advertising and market research. Her experience includes working with leading corporates like Nestle India Limited, Cadbury India Limited and Kellogg's India. She was also the CEO of Quadra Advisory – a WPP group company.

Ms. Sukanya Kripalu is on the Board of Directors at Aditya Birla Fashion & Retail Limited, Aditya





NOTICE is hereby given that the TWENTY FOURTH Annual General Meeting (AGM) of the Members of ENTERTAINMENT NETWORK (INDIA) LIMITED will be held on Friday, September 22, 2023 at 3.00 p.m. through Video Conference ('VC')/ Other Audio Visual Means ('OAVM'), to transact the following business. The venue of the meeting shall be deemed to be the Registered Office of the Company at 'A' Wing, 4<sup>th</sup> Floor, Matulya Centre, Senapati Bapat Marg, Lower Parel (West), Mumbai - 400013, India.

#### **Ordinary Business**

- 1. To receive, consider and adopt the audited financial statements of the Company for the financial year ended March 31, 2023, and the Reports of the Board of Directors and Auditors thereon; and the audited consolidated financial statements of the Company for the financial year ended March 31, 2023, and the Report of the Auditors thereon.
- 2. To declare a dividend on equity shares for the financial year ended March 31, 2023.
- To appoint a director in place of Mr. Vineet Jain (DIN: 00003962), who retires by rotation pursuant to the provisions of Section 152 of the Companies Act, 2013 and who is not disqualified to become a director under the Companies Act, 2013 and being eligible, offers himself for reappointment.

#### **Special Business**

4. Ratification of remuneration payable to cost auditors.

To consider and, if thought fit, to pass the following resolution as an Ordinary Resolution:

"RESOLVED THAT pursuant to the provisions of Section 148 and all other applicable provisions of the Companies Act, 2013, read with the Companies (Audit and Auditors) Rules, 2014 and all other applicable rules made under the Companies Act, 2013 (including any statutory modification(s) and/or re-enactment(s) thereof for the time being in force), the remuneration payable to M/s. R. Nanabhoy & Co., Cost Accountants (Firm registration number- 00010), appointed by the Board of Directors of the Company on recommendation of the Audit Committee, as Cost Auditors of the Company to conduct the audit of the cost records of the Company for the financial year ending on March 31, 2024, amounting to ₹ 4,75,000 (Rupees four lakhs seventy five thousand only) plus applicable taxes and reimbursement of out of pocket expenses incurred in connection with the aforesaid audit, be and is hereby ratified;

**RESOLVED FURTHER THAT** the Board of Directors be and is hereby authorized to settle any question, difficulty, or doubt, that may arise in regard to the

implementation of this resolution and to delegate all or any of its powers to any of its committee(s) or any director or officer or person and to do all such acts, deeds, matters, and things as may be necessary, expedient and desirable, including filing the requisite forms or documents with regulatory authorities, for the purpose of giving effect to this resolution and for matters connected therewith or incidental thereto."

#### **NOTES:**

- Ministry of Corporate Affairs ('MCA'), vide its General Circular No. 14/2020 dated April 8, 2020, General Circular No. 17/2020 dated April 13, 2020, General Circular No. 20/2020 dated May 5, 2020, read with other subsequent circulars, the latest being General Circular No. 10/2022 dated December 28, 2022, has allowed the companies to conduct the Annual General Meeting (AGM) through Video Conferencing ('VC') or Other Audio Visual Means ('OAVM') without the physical presence of the Members at a common venue. Securities and Exchange Board of India ('SEBI') vide Circular No. SEBI/HO/CFD/CMD1/CIR/P/2020/79 dated May 12, 2020, read with other subsequent circulars, the latest being, SEBI/HO/CFD/PoD-2/P/ CIR/2023/4 dated January 5, 2023, has allowed relaxation from the requirement of sending the hard copy of annual report and sending proxy forms as required under the Securities and Exchange Board of India (Listing Obligations and Disclosure Requirements) Regulations, 2015. In accordance with the said circulars of MCA, SEBI and applicable provisions of the Companies Act, 2013 ('the Act') and SEBI (Listing Obligations and Disclosure Requirements) Regulations, 2015 ('Listing Regulations'), the Twenty Fourth AGM of the Company shall be conducted through VC / OAVM and the Notice of the AGM along with the Annual Report for FY 2022-23 is being sent by electronic mode to those Members whose e-mail addresses are registered with the Company/Depositories. KFin Technologies Limited (formerly KFin Technologies Private Limited) ('R&TA'/ 'KFinTech') will be providing facilities for voting through remote e-voting, for participation in the AGM through VC / OAVM facility and e-voting during the AGM. The deemed venue of the AGM shall be the Registered Office of the Company. The procedure for participating in the meeting through VC/ OAVM is explained hereof and is also available on the website of the Company at www.enil.co.in.
- 2. Generally, under Section 105 of the Act, a member entitled to attend and vote at the meeting is entitled to appoint a proxy to attend and vote on a poll instead of himself and the proxy need not be a member of the Company. However, in terms of the aforesaid Circulars issued by MCA and SEBI, since this AGM is being conducted through VC/ OAVM, where physical



attendance of the Members in any case has been dispensed with, there is no requirement of appointment of proxies. Accordingly, the facility of appointment of proxies by the Members will not be available for this AGM and hence the Proxy Form, Attendance Slip and Route Map are not annexed to this Notice. However, in pursuance of Section 112 and Section 113 of the Act, representatives of the Members may be appointed for the purpose of voting through remote e-voting, for participation in the AGM through VC/OAVM Facility and e-voting during the AGM. Participation of the Members through VC/OAVM will be reckoned for the purpose of quorum for the AGM as per Section 103 of the Act.

- 3. Institutional / Corporate Members are requested to send scanned certified true copy (PDF Format) of the board resolution/ authority letter, etc., together with attested specimen signature(s) of the duly authorized representative(s), to the Scrutinizer at e-mail ID: enil.scrutinizer@hkacs.com with a copy marked to evoting@kfintech.com and enil.investors@timesgroup.com\_authorizing their representatives to attend and vote at the AGM, pursuant to Section 113 of the Act. The scanned image of the above mentioned documents should be in the naming format "ENIL\_EVEN NO" and said documents may also be uploaded in the e-voting module with login credentials, on or before the closure of the e-voting.
- The Company's Registrar & Share Transfer Agents are KFin Technologies Limited (Formerly known as KFin Technologies Private Limited), ('R&TA'/ 'KFinTech'), Unit: Entertainment Network (India) Limited, Selenium Tower B, Plot 31-32, Gachibowli, Financial District, Nanakramguda, Hyderabad – 500032. Phone: 040-67162222; Toll Free no.: 1800-309-4001. E-mail: einward.ris@kfintech.com, Website: www.kfintech.com.
- 5. The Register of Members and Share Transfer Books of the Company will remain closed from Saturday, September 16, 2023 to Friday, September 22, 2023, both days inclusive, for taking record of the Members of the Company for the purpose of AGM and determining the names of the Members eligible for dividend on equity shares, if declared at the AGM.
- 6. The relevant Explanatory Statement pursuant to Section 102 of the Companies Act, 2013 ('the Act'), setting out the material facts relating to the special business as set out in the Notice is annexed hereto. The Board of Directors has considered and decided to include Item No. 4 given above as Special Business in the forthcoming AGM, as the same are considered unavoidable in nature.

7. In terms of Section 72 of the Act read with the applicable rules made under the Act, every holder of shares in the Company may at any time nominate, in the prescribed manner, a person to whom his/ her shares in the Company shall vest, in the event of his/ her death. Members who have not yet registered their nomination are requested to register the same by submitting Form No. SH-13. Nomination form can be obtained from the R&TA. Members are requested to submit the said details to their Depository Participants in case the shares are held by them in electronic form and to R&TA in case the shares are held by them in physical form.

## Electronic communication of Annual Report and procedure for registering the e-mail address

- In accordance with the various circulars issued by MCA and SEBI as mentioned hereof, this Annual Report including the Notice of the AGM, financial statements, Report of Board of Directors, Auditor's report and other documents required to be attached therewith are being sent in electronic mode to Members whose e-mail address is registered with the Company or the Depository Participant(s). Members may note that the Notice and Annual Report 2022-23 will also be available on the Company's website www.enil.co.in at https:// www.enil.co.in/financials-annual-reports.php websites of the Stock Exchanges, that is, BSE Limited and National Stock Exchange of India Limited at www. bseindia.com and www.nseindia.com respectively, and on the website of Company's Registrar and Share Transfer Agent, KFin Technologies Limited ('KFinTech') at <a href="https://evoting.kfintech.com">https://evoting.kfintech.com</a>. Physical copy of the Notice and the Annual Report 2022-23 shall be sent to those Members who request for the same.
- 9. Members who have not registered their e-mail addresses, so far, are requested to register their e-mail addresses with their Depository Participants, in respect of electronic holdings. The Company/ R&TA cannot act on any direct request from the Members holding shares in dematerialized form for update/ change of their e-mail addresses. Such changes are to be intimated by the Members to their Depository Participants.

Members holding shares in physical form are requested to kindly register/update their contact details, email address, bank details, KYC details, etc. by submitting the requisite ISR-1 form along with the supporting documents. ISR-1 Form can be obtained at the following link: <a href="https://ris.kfintech.com/clientservices/isc/default.aspx">https://ris.kfintech.com/clientservices/isc/default.aspx</a>.



#### Procedure for remote e-voting and voting at the AGM ('e-voting')

- 10. Pursuant to Section 108 of the Act, read with Rule 20 of the Companies (Management and Administration) Rules, 2014, as amended and all other relevant rules made under the Act and Regulation 44 of the Listing Regulations, the Company is pleased to provide the facility to the Members to exercise their right to vote on the resolutions proposed to be considered at AGM by electronic means ('e-voting') and the business may be transacted through such voting. The Members may cast their votes remotely, using an electronic voting system prior to the AGM ('remote e-voting'). Further, the facility for voting through an electronic voting system will also be made available at the AGM ('Insta Poll') and Members attending the AGM who have not cast their vote(s) by remote e-voting will be able to vote at the AGM through Insta Poll. The cut-off date for the purpose of remote e-voting and voting at the 24th AGM is Friday, September 15, 2023. Members, whose names appear in the Register of Members/ list of Beneficial Owners as of the cut-off date are entitled to vote on the Resolutions set forth in this Notice. A person who is not a Member as of the cutoff date should treat this Notice for information purposes only. The Company has appointed KFin Technologies Limited ('KFinTech' / 'Service Provider'/ 'R&TA') for facilitating remote e-voting and also for facilitating participation and voting at the AGM.
- 11. In terms of the SEBI circular no. SEBI/HO/CFD/CMD/CIR/P/2020/242 dated December 9, 2020 on 'e-Voting Facility Provided by Listed Entities', Individual shareholders holding securities in demat mode are allowed to vote by way of single login credential, through their demat accounts/websites of Depositories/ Depository Participant(s). Individual demat account holders would be able to cast their vote without having to register again with the e-voting service provider (ESP) thereby not only facilitating seamless authentication but also ease and convenience of participating in the e-voting process. Shareholders are required to update their mobile number and e-mail ID correctly in their demat account in order to access the e-voting facility.
- 12. Subject to the applicable provisions of the Act read with the rules made thereunder (as amended), the voting rights of the Members shall be in proportion to their shares of the paid-up equity share capital of the Company as of the cut-off date. Members are eligible to cast a vote only if they are holding shares as of the cut-off date.
- 13. The remote e-voting period will commence at 9.00 a.m. (IST) on Sunday, September 17, 2023, and will

- end at 5.00 p.m. (IST) on Thursday, September 21, 2023. During this period, the Members of the Company (as of the cut-off date) holding shares in physical form or in dematerialized form may cast their vote through remote e-voting. At the end of the remote e-voting period, the facility of remote e-voting shall forthwith be blocked/ disabled.
- 14. Once the vote on a resolution is cast by the Member, whether partially or otherwise, the Member shall not be allowed to change it subsequently or cast the vote again. Members who have cast their vote by remote e-voting, whether partially or otherwise, prior to the AGM may also attend the AGM but shall not be entitled to cast their vote again.
- 15. The facility for voting shall also be made available at the AGM and the Members attending the AGM who have not already cast their vote by remote e-voting shall be able to exercise their right at the AGM.
- 16. It is not mandatory for the Member to vote using the remote e-voting facility and the Member can exercise his vote at the AGM.
- 17. A member can opt for only a single mode of voting per EVEN, i.e., through remote e-voting or voting at the AGM (Insta Poll). If a member casts vote(s) by both modes, then voting done through remote e-voting shall prevail and vote(s) cast at the AGM shall be treated as 'INVALID'.
- 18. Members are requested to refer to the detailed procedure on e-voting furnished separately and the same shall be available on the Company's website: <a href="https://www.enil.co.in">www.enil.co.in</a>. In case of any query pertaining to e-voting, please visit Help and FAQs section of <a href="https://evoting.kfintech.com">https://evoting.kfintech.com</a> (R&TA's website) or download User Manual for Shareholders available at the Downloads section of <a href="https://evoting.kfintech.com">https://evoting.kfintech.com</a> or e-mail to <a href="https://evoting.kfintech.com">evoting@kfintech.com</a>.
  - Person responsible to address the grievances connected with facility for voting by electronic means: Ms. C. Shobha Anand- Deputy Vice President, KFin Technologies Limited, ('R&TA'/ 'KFinTech') [Unit: Entertainment Network (India) Limited], Selenium Tower B, Plot 31-32, Gachibowli, Financial District, Nanakramguda, Hyderabad 500032. E-mail ID: evoting@kfintech.com, Contact No. 040-67162222; Toll Free no.: 1800-309-4001.
- 19. The Board of Directors of the Company has appointed Mr. Hemanshu Kapadia, Practicing Company Secretary (Membership No: F3477) proprietor of M/s. Hemanshu Kapadia & Associates, failing him, Mrs. Pooja Jain, Practicing Company Secretary (Membership No: F8160) Partner of M/s. VPP and Associates as the



- Scrutinizer to scrutinize the e-voting process in a fair and transparent manner.
- 20. Subject to receipt of requisite numbers of votes, the Resolutions shall be deemed to be passed on the date of the AGM.
- 21. During the AGM, the Chairman shall, after addressing the questions raised by the Members in advance or as a speaker at the AGM, formally propose to the Members participating through VC/ OAVM facility to vote on the resolutions as set out in the Notice of the AGM and announce the start of the casting of the vote through the e-voting system. After the Members participating through VC/ OAVM facility, eligible and interested to cast votes, have cast the votes, the e-voting will be closed with the formal announcement of the closure of the AGM.
- 22. The Scrutinizer(s) shall after the conclusion of e-voting at the AGM, first count the votes cast at the AGM (Insta

- Poll) and thereafter unblock the votes cast through remote e-voting and shall make a consolidated scrutinizer's report of the total votes cast in favour or against, invalid votes, if any, and such Report shall then be sent to the Chairman or a person authorized by him, within the timeframe prescribed under the Act and the Listing Regulations, who shall then countersign and declare the result of the voting forthwith.
- 23. The voting results, along with the consolidated scrutinizer's report, shall be placed on the website of the Company at (<a href="www.enil.co.in">www.enil.co.in</a>) and on the website of R&TA (<a href="https://evoting.kfintech.com">https://evoting.kfintech.com</a>) immediately after the declaration of Results by the Chairman or a person authorized by him. The results shall also be immediately forwarded to BSE Limited and National Stock Exchange of India Limited.
- 24. Detailed procedure and manner on remote e-voting for individual shareholders holding securities in demat mode:

#### Type of shareholders

#### Individual Shareholders holding securities in demat mode with National Securities Depository Limited (NSDL)

#### **Login Method**

- User already registered for IDeAS e-Services facility of NSDL may follow the following procedure:
  - (1.1) Type in the browser / Click on the following e-Services link: <a href="https://eservices.nsdl.com">https://eservices.nsdl.com</a>
  - (1.2) Once the home page of e-Services is launched, click on the 'Beneficial Owner' icon under 'IDeAS' section.
  - (1.3) A new screen will open. Enter your User ID and Password for accessing 'IDeAS'.
  - (1.4) After successful authentication, you will enter your 'IDeAS' service login. Click on "Access to e-voting" under Value Added Services (e-voting services) on the panel.
  - (1.5) Click on 'Active E-voting Cycles' option under E-voting.
  - (1.6) You will see the Company name 'Entertainment Network (India) Limited' on the next screen. Click on the e-voting link available against the Company name 'Entertainment Network (India) Limited' or select e-voting service provider 'KFinTech' and you will be re-directed to e-voting page of 'KFinTech' for casting your vote during the remote e-voting period.
- User not registered for IDeAS e-Services facility of NSDL may follow the following procedure:
  - (2.1) To register, in the browser / Click on the following e-Services link: <a href="https://eservices.nsdl.com">https://eservices.nsdl.com</a>
  - (2.2) Select option 'Register Online for IDeAS' or click at <a href="https://eservices.nsdl.com/SecureWeb/IdeasDirectReg.jsp">https://eservices.nsdl.com/SecureWeb/IdeasDirectReg.jsp</a>
  - (2.3) Proceed to complete registration using your DP ID, Client ID, Mobile Number etc.
  - (2.4) After successful registration, please follow steps given at Serial number 1 above to cast your vote.



#### Type of shareholders

#### Login Method

- 3. Users may directly access the e-voting module of NSDL as per the following procedure:
  - (3.1) Type in the browser / Click on the following link: <a href="https://www.evoting.nsdl.com">https://www.evoting.nsdl.com</a>
  - (3.2) Click on the button 'Login' available under 'Shareholder/ Member' section.
  - (3.3) On the login page, enter User ID (that is, 16-character demat account number held with NSDL, starting with IN), Login Type, that is, through typing Password (in case you are registered on NSDL's e-voting platform)/ through generation of OTP (in case your mobile/e-mail address is registered in your demat account) and Verification Code as shown on the screen.
  - (3.4) Post successful authentication, you will enter the e-voting module of NSDL. You will see Company Name: 'Entertainment Network (India) Limited' on the next screen. Click on the e-voting link available against 'Entertainment Network (India) Limited' or select e-voting service provider 'KFinTech'.
  - (3.5) On successful selection, you will be redirected to KFinTech e-voting page for casting your vote during the remote e-voting period.
- 4. Users may directly access the can also download NSDL Mobile App 'NSDL Speede' facility by scanning the QR code mentioned below for seamless voting experience.

#### NSDL Mobile App is available on









Individual Shareholders holding securities in demat mode with Central Depository Services (India) Limited [CDSL]

- .. Users already registered for Easi / Easiest facility of CDSL may follow the following procedure:
  - (1.1) Type in the browser / Click on the following links to login: <a href="www.cdslindia.com">www.cdslindia.com</a> and click on Login icon and select 'My Easi New' (best operational in Internet Explorer 10 or above and Mozilla Firefox)
  - (1.2) Login with your registered user id and password.
  - (1.3) You will see the Company name 'Entertainment Network (India) Limited' on the next screen. Click on the e-voting link available against 'Entertainment Network (India) Limited' or select e-voting service provider i.e., 'KFinTech' and you will be redirected to the e-voting page of KFinTech for casting your vote during the remote e-voting period.
- 2. User not registered for Easi/Easiest facility of CDSL may follow the following procedure:
  - (2.1) To register, type in the browser / Click on the following link: <a href="https://www.cdslindia.com">www.cdslindia.com</a> and click on Login icon and select 'My Easi New'
  - (2.2) Proceed to complete the registration using your DP ID- Client ID (BO ID) etc.
  - (2.3) After successful registration, please follow the steps given at Serial number 1 above to cast your vote.



#### Type of shareholders

#### **Login Method**

- 3. User may directly access the e-voting module of CDSL as per the following procedure:
  - (3.1) Type in the browser / Click on the following links: <a href="www.cdslindia.com">www.cdslindia.com</a> and click on E Voting or <a href="https://evoting.cdslindia.com/Evoting/EvotingLogin">https://evoting.cdslindia.com/Evoting/EvotingLogin</a>
  - (3.2) Provide your demat Account Number and PAN No.
  - (3.3) System will authenticate the user by sending OTP on registered Mobile  $\uptheta$  Email as recorded in the demat Account.
  - (3.4) On successful authentication, you will enter the e-voting module of CDSL. Click on the e-voting link available against the Company Name: 'Entertainment Network (India) Limited' or select e-voting service provider 'KFinTech' and you will be redirected to KFinTech e-voting page for casting your vote during the remote e-voting period.

Individual Shareholder login through their demat accounts / Website of Depository Participant

- You can also login using the login credentials of your demat account through your Depository Participant registered with NSDL /CDSL for e-voting facility.
- 2. Once logged-in, you will be able to see e-voting option. Once you click on e-voting option, you will be redirected to NSDL / CDSL Depository site after successful authentication, wherein you can see e-voting feature.
- 3. Click on options available against the Company Name: 'Entertainment Network (India) Limited' or e-voting service provider 'KFinTech' and you will be redirected to e-voting website of KFinTech for casting your vote during the remote e-voting period.

Important note: Members who are unable to retrieve User ID / Password are advised to use 'Forgot user ID' / 'Forgot Password' option available at respective websites

Helpdesk for Individual Shareholders holding securities in demat mode for any technical issues related to login through Depository i.e., NSDL and CDSL:

Login type	Helpdesk details
Securities held with NSDL	Please contact NSDL helpdesk by sending a request at <a href="mailto:evoting@nsdl.co.in">evoting@nsdl.co.in</a> or call at toll free no.: 1800 1020 990 and 1800 22 44 30
Securities held with CDSL	Please contact CDSL helpdesk by sending a request at helpdesk: evoting@cdslindia.com or contact at: 022-23058738 or 022-23058542-43 or toll-free no.: 1800 22 55 33

- 25. Detailed procedure and manner on remote e-voting for shareholders other than individual shareholders holding securities in demat mode and shareholders holding securities in physical mode:
  - (A) Members whose e-mail IDs are registered with the Company/ Depository Participant(s) will receive an e-mail from KFinTech, which will include the details of E-Voting Event Number ('EVEN'), USER ID and password. Such Members are requested to

follow the following process:

- Launch internet browser by typing the URL: https://evoting.kfintech.com
- (ii) Enter the login credentials (i.e., User ID and password). In the case of physical folio, User ID will be the E-voting Event Number (EVEN) followed by your Folio Number. In case of Demat account, User ID will be your DP ID and Client ID. However, if you are already registered with KFinTech for e-voting, you can use your existing User ID and password for casting your vote.
- (iii) After entering these details appropriately, click on "LOGIN".
- (iv) You will now reach password change Menu wherein you are required to mandatorily change your password. The new password shall comprise of minimum 8 characters with at least one upper case (A-Z), one lower case (a-z), one numeric value (0-9) and a special character (@, #, \$, etc.). The system will prompt you to change your password and update your contact details like mobile number, e-mail ID, etc. on first login. You may also enter a secret question and answer of your choice to retrieve your password in case you forget it. It is strongly recommended



that you do not share your password with any other person and that you take utmost care to keep your password confidential.

- (v) You need to login again with the new credentials.
- (vi) On successful login, the system will prompt you to select the E- Voting Event Number ('EVEN') for Entertainment Network (India) Limited. Click on "Submit".
- (vii) On the voting page, enter the number of shares (which represents the number of votes) as on the cut-off date under "FOR/ AGAINST" or alternatively, you may partially enter any number in "FOR" and partially in "AGAINST" but the total number in "FOR/ AGAINST" taken together should not exceed your total shareholding as mentioned hereinabove. You may also choose the option "ABSTAIN". If the Member does not indicate either "FOR" or "AGAINST", it will be treated as "ABSTAIN" and the shares held will not be counted under either head.
- (viii) Members holding multiple folios/ demat accounts shall choose the voting process separately for each of the folios/ demat accounts.
- (ix) Voting has to be done for each item of the Notice separately. In case you do not desire to cast your vote on any specific item, it will be treated as abstained.
- (x) You may then cast your vote by selecting an appropriate option and click on "Submit". A confirmation box will be displayed. Click "OK" to confirm, else "CANCEL" to modify. Once you confirm, you will not be allowed to modify your vote. During the voting period, Members can login any number of times till they have voted on the Resolution(s).
- (xi) Corporate/ Institutional Members (i.e. other than individuals, HUF, NRI, etc.) are also required to send scanned certified true copy (PDF Format) of the board resolution/ authority letter, etc., together with attested specimen signature(s) of the duly authorized representative(s), to the Scrutinizer at e-mail ID: enil.scrutinizer@hkacs.com with a copy marked to evoting@kfintech.com and enil. investors@timesgroup.com and they may also upload the said documents in the e-voting module with their login credentials, on or before the closure of the e-voting. The scanned image of the above mentioned

- documents should be in the naming format "ENIL\_EVEN NO."
- (xii) At the end of remote e-voting period, the facility of remote e-voting shall forthwith be blocked/ disabled.
- (B) Members whose email IDs are not registered, kindly follow the following procedure for Registration of email and Mobile:

Securities held in physical mode: Members holding securities in physical mode are hereby notified that as per the SEBI Circular number: SEBI/ HO/MIRSD/MIRSD-PoD-1/P/CIR/2023/37, dated March 16, 2023, all members holding securities in physical mode in listed companies shall register the postal address with PIN for their corresponding folio numbers. It shall be mandatory for them to provide a mobile number. Moreover, to avail online services, members holding securities in physical mode can register/update their contact details, email address, bank details, KYC details, etc. through submitting the requisite ISR-1 form along with the supporting documents. ISR-1 Form can be obtained at the following link: https://ris. kfintech.com/clientservices/isc/default.aspx

ISR Form(s) and the supporting documents can be provided by any one of the following modes.

- Through 'In Person Verification' (IPV): the authorized person of the RTA shall verify the original documents furnished by the investor and retain copy(ies) with IPV stamping with date and initials; or
- Through hard copies which are selfattested, which can be shared at: KFIN Technologies Limited, Selenium Building, Tower-B, Plot No. 31 & 32, Financial District, Nanakramguda, Serilingampally, Hyderabad, Rangareddy, Telangana, India -500 032; or
- Through electronic mode with e-sign at the following link: <a href="https://ris.kfintech.com/clientservices/isc/default.aspx">https://ris.kfintech.com/clientservices/isc/default.aspx</a>

In case of any queries, member may write to <a href="mailto:einward.ris@kfintech.com">einward.ris@kfintech.com</a>. Alternatively, member may send an e-mail request at the email id: <a href="mailto:einward.ris@kfintech.com">einward.ris@kfintech.com</a> along with scanned copy of the signed request letter providing the email address, mobile number, self-attested PAN copy and Client Master copy in case of electronic folio and copy of share certificate in case of physical folio for sending the Annual report,



Notice of AGM and the e-voting instructions.

Securities held in demat mode: For information on updating the email and mobile details for securities held in electronic/ demat mode, members may reach out to the respective Depository Participant (DP), where the demat account is opened.

- 26. Any person who becomes the Member of the Company after the communication of the AGM Notice and holding shares as on the cut-off date, may obtain the User ID and password from R&TA in the following manner:
  - If the mobile number of the member is registered against Folio No./ DP ID Client ID, the member may send SMS: MYEPWD <space> E-Voting Event Number + Folio No. or DP ID Client ID to 9212993399:
    - Example for NSDL: MYEPWD <SPACE> IN12345612345678
    - Example for CDSL: MYEPWD <SPACE> 1402345612345678
    - Example for the Members holding shares in physical mode:

MYEPWD <SPACE> XXXX1234567890

- If e-mail address or mobile number of the member is registered against Folio No. / DP ID Client ID, then on the home page of <a href="https://evoting.kfintech.com">https://evoting.kfintech.com</a>, the member may click "Forgot Password" and enter Folio No. or DP ID Client ID and PAN to generate a password.
- Member may call on the R&TA's phone no: 040-67162222 or toll-free numbers 1800-309-4001.
- Member may write to R&TA on the e-mail ID: evoting@kfintech.com or to Ms. C. Shobha Anand, Deputy Vice President at KFin Technologies Limited, [Unit: Entertainment Network (India) Limited], Selenium Tower B, Plot 31-32, Gachibowli, Financial District, Nanakramguda, Hyderabad – 500032, requesting for the User ID and Password.
- If the member is already registered with R&TA's e-voting platform, then he can use his existing password for logging in.
- It is strongly recommended not to share your password with any other person and take utmost care to keep your password confidential.

## Procedure for joining the AGM through VC/ OAVM and voting at AGM (for all the shareholders)

27. Members will be provided with a facility to attend the AGM through VC / OAVM platform provided by

KFinTech. Members are requested to login at <a href="https://emeetings.kfintech.com">https://emeetings.kfintech.com</a> under Members login, by using the e-voting login credentials provided in the email received from the Company/ KFinTech. After logging in and click on the 'Video Conference' tab and select the E-Voting Event Number ('EVEN') of the Company. Click on the video symbol and accept the meeting etiquettes to join the AGM. Please note that the Members who do not have the User ID and Password for e-voting or have forgotten the User ID and Password may retrieve the same by following the remote e-voting instructions mentioned in the notice.

- 28. Members may note that the VC/OAVM Facility, provided by KFinTech, allows participation of at least 2000 Members on a first-come-first-served basis. The large shareholders (i.e., shareholders holding 2% or more shareholding), promoters, institutional investors, directors, key managerial personnel, the Chairpersons of the Audit Committee, Nomination and Remuneration Committee and Stakeholders Relationship Committee, auditors, etc. can attend the AGM without any restriction on account of first-come-first-served principle.
- 29. For convenience of the Members and proper conduct of AGM, Members can login and join the AGM through VC/ OAVM mode thirty minutes before the time scheduled for the AGM and this mode will be kept open throughout the proceedings of AGM.
- 30. Members who need assistance with using the technology before or during the AGM, can contact R&TA on <a href="mailto:emeetings@kfintech.com">emeetings@kfintech.com</a> or call on 040-67162222 or Toll-Free no.: 1800-309-4001 by quoting DP ID, Client ID/ Folio number and E-voting Event number.
- 31. Institutional Investors who are Members of the Company, are encouraged to attend and vote at the AGM through VC / OAVM. Any Institutional Investors Members facing issues for participating in AGM can write to enil.investors@timesgroup.com.
- 32. Members will be required to grant access to the webcam to enable VC / OAVM. Please note that participants connecting from mobile devices or tablets or through laptop connecting via mobile hotspot may experience audio / video loss due to fluctuation in their respective network. It is therefore recommended to use stable WiFi or LAN connection to mitigate any kind of aforesaid glitches. Members are encouraged to join the AGM through laptops/ desktops with Google Chrome (preferred browser), Safari, Internet Explorer, Microsoft Edge, Mozilla Firefox 22.



#### Procedure to raise questions relating to Annual Report

- 33. Since the AGM is being conducted through VC / OAVM, for the smooth conduct of proceedings of the AGM, Members are invited to express their views / send their queries in advance. Questions/ queries shall be submitted during the period from Sunday, September 17, 2023 (9:00 a.m. IST) up to Tuesday, September 19, 2023 (5:00 p.m. IST), by any of the following process:
  - E-mail to <u>enil.investors@timesgroup.com</u> mentioning name, demat account no./folio number, e-mail ID, mobile number, etc.
  - Members holding shares as on the cut-off date may also visit <a href="https://emeetings.kfintech.com">https://emeetings.kfintech.com</a> and click on "Post Your Queries" and post queries/ views/ questions in the window provided, by mentioning name, demat account number/folio number, e-mail ID, mobile number, etc.
  - Members can also post their questions during AGM through the "Ask A Question" tab which is available in the VC/ OAVM Facility as well as in the one way live webcast facility.
    - Queries received after September 19, 2023 (5:00 p.m. IST) will be responded separately on e-mail.
- 34. Members who would like to express their views or ask questions during the AGM may register themselves as a speaker by logging onto <a href="https://emeetings.kfintech.com">https://emeetings.kfintech.com</a> and clicking on the 'Speaker Registration' option available on the screen after log in. Speaker Registration will be open during the period from Sunday, September 17, 2023 (9:00 a.m. IST) up to Wednesday, September 20, 2023 (5:00 p.m. IST). Members shall be provided a 'queue number' before the meeting. The Company reserves the right to restrict the number of questions and number of speakers, as appropriate for smooth conduct of the AGM.
- 35. In case of joint holders attending the Meeting, only such joint holder who is higher in the order of names will be entitled to vote at the AGM.
- 36. Detailed procedure and manner on e-voting on the date of the AGM (Insta Poll)
  - E-voting during the AGM is integrated with the VC/OAVM platform at <a href="https://emeetings.kfintech.com">https://emeetings.kfintech.com</a>
     and no separate login is required for the same.
  - (ii) Facility to cast vote through Insta Poll will be made available on the Video Conferencing screen and will be activated once the Insta Poll is announced at the Meeting.
  - (iii) The e-voting "Thumb sign" at the video screen shall be activated upon instructions of the Chairman

- during the AGM proceedings. Shareholders shall click on the same to take them to the Insta Poll page. Members are requested to click on the Insta Poll icon to reach the resolution page and follow the instructions to vote on the resolutions.
- (iv) Only those Members, who will be present in the AGM through VC / OAVM facility and have not cast their vote on the Resolutions through remote e-voting and are otherwise not barred from doing so, shall be eligible to vote through e-voting system in the AGM.

#### Procedure for inspection of documents

- 37. As per the provisions of Section 197 of the Act read with Rules 5(2) and 5(3) of the Companies (Appointment and Remuneration of Managerial Personnel) Rules, 2014, a statement showing the names and other relevant particulars of the employees drawing remuneration in excess of the limits set out in the said rules forms part of the Annual Report. As per the second proviso to Section 136(1) of the Act, the Annual Report excluding the aforesaid information is being sent to the Members of the Company. The said information is made available for inspection by the Members and same shall be so made available for inspection in physical or in electronic form during the business hours on working day at the Registered Office of the Company and copies thereof shall also be made available for inspection in physical or electronic form at the Corporate Office of the Company without payment of fee and same will also be available during the AGM. Any Member interested in obtaining such information may write to the Company Secretary on enil.investors@timesgroup.com and the same will be furnished on request. The Annual Report is available on the Company's website at: www.enil.co.in.
- 38. Certificate from the Company Secretary in Practice has been attached with the Report on Corporate Governance, confirming that none of the directors on the Board of the Company have been debarred or disqualified from being appointed or continuing as directors of companies by the Board (SEBI)/ Ministry of Corporate Affairs or any such statutory authority.
- 39. As per Sections 101, 136 and all other applicable provisions of the Act, read with the rules made under the Act, companies can serve/ send various reports, documents, communications, including but not limited to annual report comprising of the report of the board of directors, auditors' report, financial statements, notice of general meeting, etc. (hereinafter referred to as 'the Documents') to its members through electronic mode at their registered e-mail addresses.



The Company believes in green initiative and is concerned about the environment. The Company has e-mailed the Documents in electronic mode at your e-mail address obtained from the Depositories/ available with R&TA.

Members are requested to furnish/ update the details of their address, e-mail address, bank account details, relevant information for availing various approved/ permissible modes of electronic funds transfer facilities viz. Electronic Clearing Services (ECS), National Electronic Funds Transfer (NEFT), Real Time Gross Settlement (RTGS), etc.:

- (i) to their Depository Participants in respect of their shareholdings in electronic (dematerialized) form;
- (ii) to R&TA, in respect of their shareholdings in physical form, quoting their folio numbers.

Members are entitled to have, free of cost, a copy of the Documents upon placing a specific requisition addressed to R&TA.

- 40. Annual Report including *inter-alia* the Report of the Board of Directors, Auditors' Report, Financial Statements, Notice of this AGM, etc. is being sent by electronic mode to all the Members whose e-mail addresses are registered with the Company/ R&TA/ Depositories and physical copy of the Annual Report will be sent to those members who request for the same

#### Dividend related information

- 42. The Dividend, if declared at the AGM, would be paid/dispatched on/after September 23, 2023 to those persons (or their mandates):
  - whose names appear as beneficial owners as at the end of the business hours on Friday, September 15, 2023 in the list of the Beneficial Owners to be obtained from the Depositories i.e., National Securities Depository Limited [NSDL] and Central Depository Services (India) Limited [CDSL], in respect of the shares held in electronic/ dematerialized mode; and
  - whose names appear as Members in the Register

of Members of the Company as at the end of the business hours on Friday, September 15, 2023, in respect of the shares held in physical mode.

43. In respect of the Members holding shares in electronic form, the bank details obtained from the respective Depositories will be used for the purpose of distribution of dividend through various approved/ permissible electronic mode of payment viz. Electronic Clearing Services (ECS), National Electronic Funds Transfer (NEFT), Real Time Gross Settlement (RTGS), etc. The Company/ R&TA cannot act on any direct request from the Members holding shares in dematerialized form for update/ change of such bank details. Such changes are to be intimated by the Members to their Depository Participants.

If the registered shareholders, i.e., clearing members/intermediaries / stockbrokers etc. are not the beneficial shareholders of the Company and if the declaration under Income Tax Rule Form 37BA(2) is provided regarding the beneficial ownership, the TDS/withholding tax will be deducted at the rates applicable to the beneficial shareholders. Other documents as mentioned hereinafter will be required in addition to the said declaration.

- 44. In respect of the Members holding shares in the physical form, the bank details obtained from the R&TA will be used for the purpose of distribution of dividend through various approved/ permissible electronic mode of payment. Any query related to dividend or any request regarding change/ update in the address or bank details should be directed to R&TA.
- 45. Payment of dividend shall be made through electronic mode to the shareholders who have updated their bank account details. In case, the Company is unable to pay the dividend to any shareholder by electronic mode, due to non-availability of or incomplete details of the bank account, the Company shall dispatch the dividend warrant / cheque to such shareholder at their registered address.
- 46. Members are requested to ensure that the below details, as applicable, are submitted and/ or updated with KFinTech/ Depository participant(s), as the case may be, for the purpose of complying with the applicable TDS provisions:
  - Valid Permanent Account Number (PAN);
  - Residential status as per the Income-tax Act, 1961, i.e., Resident or Non-Resident for the financial year 2023-24;
  - Category of the Shareholder, viz. Mutual Fund, Insurance Company, Alternate Investment Fund (AIF) - Category I, II and III, Government (Central/ State Government), Foreign Portfolio Investor (FPI)/ Foreign Institutional Investor (FII), Foreign



Company, Individual, Hindu Undivided Family (HUF), Firm, Limited Liability Partnership (LLP), Association of Persons (AOP), Body of Individuals (BOI) or Artificial Juridical Person, Trust, Domestic Company, etc.;

- Email Address;
- Bank account details; and
- Address (including country).
- 47. Members may note that the Income Tax Act, 1961 mandates that dividend paid or distributed by a Company after April 1, 2020 shall be taxable in the hands of the Shareholders. Your Company shall therefore be required to deduct Tax at Source (TDS) at the time of making the payment of dividend. In order to enable us to determine the appropriate TDS rate as applicable, Members are requested to submit the documents in accordance with the provisions of the Income Tax Act, 1961.
  - (a) For Resident Shareholders, TDS shall be deducted under Section 194 of the Income Tax Act, 1961 @ 10% or as notified by the Government of India on the amount of dividend declared and paid by the Company during the financial year 2023-24 provided PAN is registered by the Shareholder. However, no TDS shall be deducted on the dividend payable to a resident individual if the total dividend to be received by them during the financial year 2023-24 does not exceed ₹ 5,000. Please note that this includes the future dividend, if any, which may be declared by the Board in the financial year 2023-24.

Separately, in cases where the shareholder provides Form 15G (applicable to any person other than a Company or a Firm) / Form 15H (applicable to an individual above the age of 60 years), provided that the eligibility conditions are being met, no TDS shall be deducted. Resident shareholders may also submit any other document as prescribed under the Income Tax Act, 1961 to claim a lower / Nil withholding tax.

If PAN is not registered, TDS shall be deducted @ 20% or as notified by the Government of India as per Section 206AA of the Income Tax Act, 1961.

No TDS will be deducted in case of resident individual shareholders who furnish their PAN details and whose dividend does not exceed ₹ 5,000. However, where the PAN is not updated in in the records of the Company/ KFinTech/Depository Participants or in case of an invalid PAN, the Company will deduct TDS under Section 194 read with Section 206AA and 206AB of the Income Tax Act, 1961 without considering the exemption limit of ₹ 5,000.

All the shareholders are requested to update their PAN with their Depository Participants (if shares are held in electronic form) and Company/ KFinTech (if shares are held in physical form). Please quote all the folio numbers under which you hold your shares while updating the records.

Members who are required to link Aadhaar number with PAN as required under Section 139AA(2) of the Income Tax Act, 1961, read with Rule 114AAA thereto, should compulsorily link the same within the stipulated date. If, as required under the applicable law, any PAN is found to have not been linked with Aadhaar within the prescribed due date, then such PAN will be deemed invalid and TDS would be deducted at higher rates under Section 206AA of the Income Tax Act, 1961. The Company reserves its right to recover from the Member any demand raised subsequently on the Company for not informing the Company or providing wrong information about applicability of Section 206AA of the Income Tax Act, 1961.

- (b) For Non-resident Shareholders, TDS is required to be deducted in accordance with, the provisions of Section 195 of the Income Tax Act, 1961 at the rates in force. As per the relevant provisions of the Income Tax Act, 1961, the tax shall be deducted @ 20% (plus applicable surcharge and cess) or as notified by the Government of India on the amount of dividend payable to them. However, as per Section 90 of the Income Tax Act, 1961, the non-resident shareholder has the option to be governed by the provisions of the Double Tax Avoidance Agreement including, wherever applicable, any modifications by the Multilateral Instrument (DTAA) between India and the country of tax residence of the shareholder, if they are more beneficial to them. For this purpose, i.e., to avail the Tax Treaty benefits, the non-resident shareholder will have to provide the following:
  - Self-attested copy of Tax Residency Certificate (TRC) obtained from the tax authorities of the country of which the shareholder is resident.
  - Self-declaration in Form 10F, if all the details required in this form are not mentioned in the TRC.
  - Self-attested copy of the Permanent Account Number (PAN Card) allotted by the Indian Income Tax authorities.
  - Self-declaration, certifying the following points:
    - Member is and will continue to remain a tax resident of the country of its residence during the financial year 2023-24;



- (ii) Member is eligible to claim the beneficial DTAA rate for the purposes of tax withholding on dividend declared by the Company;
- (iii) Member has no reason to believe that its claim for the benefits of the DTAA is impaired in any manner;
- Member is the ultimate beneficial owner of its shareholding in the Company and dividend receivable from the Company; and
- (v) Member does not have a taxable presence or a permanent establishment in India during the financial year 2023-24.

Please note that your Company is not obligated to apply the beneficial DTAA rates at the time of tax deduction on dividend amounts. Application of the beneficial DTAA rate shall depend upon the completeness and satisfactory review by the Company, of the documents submitted by Non-Resident shareholders.

- 48. Accordingly, in order to enable your Company to determine the appropriate TDS rate applicable, we request you to provide these details and documents as mentioned above or any other documents you may want to rely for lower/ nil rate of tax deduction on or before Friday, September 8, 2023.
- 49. Kindly note that the aforementioned documents are required to be submitted at <a href="mailto:enil.tax@timesgroup.com">enil.tax@timesgroup.com</a> on or before Friday, September 8, 2023 in order to enable your Company to determine and deduct appropriate TDS rate. No communication on the tax determination / deduction shall be entertained post Friday, September 8, 2023. It may be further noted that in case the tax on said dividend is deducted at a higher rate in the absence of receipt of the aforementioned details/ documents from you, there would still be an option available with you to file the return of income and claim an appropriate refund, if eligible.
- 50. We shall arrange to e-mail the soft copy of TDS certificate to you at your registered e-mail ID in due course, as per the relevant provisions of the Income Tax Act, 1961. In order to enable your Company to e-mail the aforesaid TDS certificate, we request you to get your e-mail id registered on or before Friday, September 8, 2023.

#### 51. Section 206AB of the Income Tax Act, 1961:

Where Sections 206AA and 206AB of the Income Tax Act, 1961 are applicable i.e., the specified person has not submitted the PAN as well as not filed the return; the tax shall be deducted at the higher of the two rates prescribed in these two sections. The applicability of 206AB  $\uptheta$  section 206AA shall be obtained from

Income Tax department on the basis of PAN provided by shareholders.

The term 'specified person' is defined in sub Section (3) of Section 206AB who satisfies the following conditions:

- A person who has not filed the income tax return for two previous years immediately prior to the previous year in which tax is required to be deducted, for which the time limit of filing of return of income under Section 139(1) of the Income Tax Act, 1961 has expired; and
- The aggregate of TDS and TCS in his case is ₹ 50,000 or more in each of these two previous years.

The non-resident who does not have a permanent establishment is excluded from the scope of a specified person.

The Company reserves its right to recover any demand raised subsequently on the Company for not informing the Company or providing wrong information about applicability of Section 206AB in your case.

#### **IEPF** related information

- 52. The MCA had notified provisions relating to unpaid/ unclaimed dividend under Sections 124 and 125 of Companies Act, 2013 read with the Investor Education and Protection Fund Authority (Accounting, Audit, Transfer and Refund) Rules, 2016. As per the said Act and Rules, as amended from time to time, the dividend that remains unclaimed/unpaid/un-encashed for a period of seven years and equity shares of the Company, in respect of which dividend entitlements have remained unclaimed or unpaid for seven consecutive years or more, are required to be transferred by the Company to the Investor Education and Protection Fund ('IEPF'), established by the Central Government. Therefore, the Company urges all the shareholders to encash / claim their respective dividend during the prescribed period.
- 53. Details of the unclaimed dividend amount are available on the Company website- <a href="www.enil.co.in">www.enil.co.in</a> at the url: <a href="https://www.enil.co.in/unclaimed-dividend.">https://www.enil.co.in/unclaimed-dividend.</a> php and same is also uploaded on the website of the IEPF Authority and can be accessed through the link: <a href="www.iepf.gov.in">www.iepf.gov.in</a>. Members wishing to claim dividends, which remain unclaimed, are requested to correspond with the R&TA / Company Secretary at the registered address.
- 54. The Company has transferred ₹ 16,433 being the unpaid or unclaimed dividends declared for the financial year 2014-15 and 559 equity shares to the IEPF Authority as per the provisions of Sections 124



and 125 of the Companies Act, 2013 read with the Investor Education and Protection Fund Authority (Accounting, Audit, Transfer and Refund) Rules, 2016. Details of dividends and shares transferred to the IEPF Authority are available on the Company website-www.enil.co.in at the url: <a href="https://www.enil.co.in/unclaimed-dividend.php">https://www.enil.co.in/unclaimed-dividend.php</a> and also on the website of IEPF Authority and the same can be accessed through

the link: www.iepf.gov.in.

- 55. The shareholders whose dividend and shares are transferred to the IEPF Authority can claim the same from IEPF Authority by following the Refund Procedure as detailed on the website of IEPF Authority: <a href="http://www.iepf.gov.in/IEPF/refund.html">http://www.iepf.gov.in/IEPF/refund.html</a>.
- 56. Calendar for transfer of unclaimed dividend to IEPF:

Financial Year	Date of declaration of dividend	Due for transfer to IEPF
FY2015-16	03-Aug-2016	05-Sep-2023
FY2016-17	30-Aug-2017	02-Oct-2024
FY2017-18	26-Sep-2018	29-Oct-2025
FY2018-19	05-Aug-2019	07-Sep-2026
FY2019-20	23-Sep-2020	26-Oct-2027
FY2020-21	28-Sep-2021	31-Oct-2028
FY2021-22	27-Sep-2022	29-Oct-2029

#### Other information

- 57. As required under the Secretarial Standard-2 issued by the Institute of Company Secretaries of India and Regulation 36(3) of the Securities and Exchange Board of India (Listing Obligations and Disclosure Requirements) Regulations, 2015 ['Listing Regulations'], relevant details in respect of the director seeking reappointment at the AGM are set out in the *Annexure A* and *Annexure B* to the Notice and form part of the Explanatory Statement. Brief resume of all the Directors of the Company has also been furnished separately in the Annual Report. The directors have furnished the relevant consents, declarations, confirmations etc. for their appointment, re-appointment.
- 58. Members had approved the appointment of Walker Chandiok & Co LLP, Chartered Accountants ('Walker Chandiok') (ICAI Firm Registration number 001076N/N500013), as the Statutory Auditors at the Twenty Third AGM of the Company which is valid till Twenty Eighth AGM of the Company. In accordance with the Act, the appointment of Statutory Auditors is not required to be ratified at every AGM.
- 59. The Securities and Exchange Board of India (SEBI) has, vide Circular No. SEBI/HO/MIRSD/MIRSD\_RTAMB/P/CIR/2021/655 dated November 3, 2021, read with Circular No. SEBI/HO/MIRSD/MIRSD\_RTAMB/P/CIR/2021/687 dated December 14, 2021, mandated registration of Permanent Account Number (PAN) and Bank Account Details for all securities holders. Members holding shares in physical form are requested to submit their PAN and bank account details to R&TA by sending a duly signed letter along with self-attested copy of PAN Card and original cancelled cheque. The
- original cancelled cheque should bear the name of the Member. In the alternative, Members are requested to submit a copy of bank passbook / statement attested by the bank. SEBI has also mandated the submission of PAN, KYC details and nomination by holders of physical securities, and linking PAN with Aadhaar. Members are requested to submit their PAN, KYC and nomination details to the R&TA. In case a holder of physical securities fails to furnish these details or link their PAN with Aadhaar before the due date, the R&TA are obligated to freeze such folios. Any service request shall be entertained by R&TA only after furnishing the complete documents. If the securities continue to remain frozen as on December 31, 2025, the R&TA / the Company shall refer such securities to the administering authority under the Benami Transactions (Prohibitions) Act, 1988, and/ or the Prevention of Money Laundering Act, 2002.
- Members holding shares in demat form are requested to submit the aforesaid information to their respective Depository Participant.
- 60. SEBI vide its Circular no. SEBI/HO/MIRSD/MIRSD\_RTAMB/P/CIR/2022/8 dated January 25, 2022 has mandated issuance of Securities in dematerialized form in case of Investor Service Requests received from holder of physical shares pertaining to; (i) Issue of duplicate securities certificate; (ii) Claim from Unclaimed Suspense Account; (iii) Renewal / Exchange of securities certificate; (iv) Endorsement; (v) Sub-division / Splitting of securities certificate; (vi) Consolidation of securities certificates/folios; (vii) Transmission; and (viii) Transposition. The R&TA will



issue a 'Letter of Confirmation' in place of Security certificate. The 'Letter of Confirmation' shall be valid for a period of 120 days from the date of its issuance, within which the securities holder/claimant shall make a request to the Depository Participant for dematerializing the said securities.

#### 61. Members are requested to:

- Intimate the RTA, immediately about any change in their addresses, if the shares are held in Physical form. If the shares are held in electronic form, then such change is to be informed to the Depository Participant (DP) and not to the Company / RTA.
- Quote Registered Folio Number or Client ID-DP ID in all the correspondence with the Company/ RTA
- Approach RTA of the Company for consolidation of Folios, if any / required.
- 62. In terms of the Regulation 40 of the SEBI (Listing Obligations and Disclosure Requirements) Regulations, 2015, requests for effecting transfer of securities shall not be processed unless the securities are held in the dematerialised form with a depository. Transmission and transposition of securities held in physical or dematerialised form shall be effected only in dematerialised form. In view of the above and to avail various benefits of dematerialisation, Members holding shares in physical form are advised to convert physical shares in dematerialise form.
- 63. Annual Report containing *inter-alia* the Notice convening the Twenty Fourth AGM, the audited financial statements (including audited consolidated financial statements) of the Company for the financial year ended March 31, 2023 and the Reports of the Board of Directors and Auditors, Report on Corporate Governance, Management Discussion & Analysis, etc.

are available on the Company's website at: www.enil. co.in at <a href="https://www.enil.co.in/financials-annual-">https://www.enil.co.in/financials-annual-</a> reports.php and websites of the Stock Exchanges, that is, BSE Limited and National Stock Exchange of India Limited at www.bseindia.com and www. nseindia.com respectively, and on the website of the R&TA at <a href="https://evoting.kfintech.com">https://evoting.kfintech.com</a> available at the Downloads section. Copies of the aforesaid documents are available for inspection and such documents shall be so made available for inspection in physical or in electronic form during the business hours on working day at the Registered Office of the Company and copies thereof shall also be made available for inspection in physical or electronic form at the Corporate Office of the Company without payment of fee and same will also be available during the AGM. Any Member interested in obtaining such information may write to the Company Secretary at enil.investors@timesgroup.com and the same will be furnished on request.

## By Order of the Board of Directors For Entertainment Network (India) Limited

sd/-

#### **Mehul Shah**

EVP – Compliance & Company Secretary FCS: 5839

Mumbai, August 11, 2023

#### **Registered Office:**

Entertainment Network (India) Limited, CIN: L92140MH1999PLC120516, 4<sup>th</sup> Floor, A-Wing, Matulya Centre, Senapati Bapat Marg, Lower Parel (West), Mumbai - 400 013.

www.enil.co.in



### Explanatory Statement as required under Section 102 of the Companies Act, 2013

The following Explanatory Statement sets out all material facts relating to the business mentioned under Item No. 4 of the accompanying Notice dated August 11, 2023.

- Item No. 4: The Board of Directors, on recommendation of the Audit Committee and pursuant to Section 148 and all other applicable provisions of the Companies Act, 2013, read with the Companies (Audit and Auditors) Rules, 2014, the Companies (Cost Records and Audit) Rules, 2014 and all other applicable rules made under the Companies Act, 2013 (including any statutory modification(s) and/or re-enactment(s) thereof for the time being in force), has approved the appointment of the Cost Auditors, M/s. R. Nanabhoy & Co., Cost Accountants (Firm registration number-00010) to conduct the audit of the cost records of the Company for the financial year ending on March 31, 2024, at a remuneration of ₹ 4,75,000 (Rupees four lakhs seventy five thousand only) plus applicable taxes and reimbursement of out of pocket expenses incurred in connection with the aforesaid audit. The aforesaid appointment of M/s. R. Nanabhoy & Co. is subject to the relevant notifications, orders, rules, circulars, etc. issued by the Ministry of Corporate Affairs and other regulatory authorities from time to time. A Certificate issued by the above firm regarding their independence and eligibility for appointment as the Cost Auditors of the Company and other relevant documents are available for inspection by the Members and same shall be so made available for inspection in physical or in electronic form during the business hours on working day at the Registered Office of the Company and copies thereof shall also be made available for inspection in physical or electronic form at the Corporate Office of the Company without payment of fee and same will also be available during the AGM. Any Member interested in obtaining such information may write to the Company Secretary on enil.investors@timesgroup. com and the same will be furnished on request.
- 2. In accordance with the provisions of Section 148 and all other applicable provisions of the Companies Act, 2013, read with the Companies (Audit and Auditors) Rules 2014 and all other applicable rules, the remuneration payable to the Cost Auditors is required to be ratified subsequently by the shareholders. Accordingly, consent of the Members is sought for passing the ordinary resolution as set out at Item No. 4 of the notice for ratification of the remuneration payable to the Cost Auditors for the financial year ending on March 31, 2024.
- 3. None of the Directors, Key Managerial Personnel of the Company or their respective relatives are, in anyway, concerned or interested, financially or otherwise, in the Ordinary Resolution set out at Item No. 4 of the notice. The Board of Directors recommends the Ordinary Resolution set out at Item No. 4 of the Notice for approval of the Members.

## By Order of the Board of Directors For Entertainment Network (India) Limited

sd/-

#### **Mehul Shah**

EVP – Compliance & Company Secretary FCS: 5839

Mumbai, August 11, 2023

#### Registered Office:

Entertainment Network (India) Limited, CIN: L92140MH1999PLC120516, 4<sup>th</sup> Floor, A-Wing, Matulya Centre, Senapati Bapat Marg, Lower Parel (West), Mumbai - 400 013.

www.enil.co.in



#### Annexure - A:

**Annexure to Item No. 3 of the Notice** (Details as required to be furnished under the Secretarial Standard – 2 – para 1.2.5 and Regulation 36 (3) of the Securities and Exchange Board of India (Listing Obligations and Disclosure Requirements) Regulations, 2015).

As per the requirement of the circular from the stock exchange (no: LIST/COMP/14/2018-19 Dated June 20, 2018), the Board of Directors and its Nomination and Remuneration Committee, while considering the appointment, re-appointment of the directors, have verified that they are not debarred from holding the office of director pursuant to any SEBI order or any other such authority. Accordingly, the Company affirms that the Director proposed to be reappointed is not debarred from holding the office of director by virtue of any SEBI order or any other such authority.

None of the Directors are inter-se related to other directors or key managerial personnel.

Name of the Director	Mr. Vineet Jain				
DIN	00003962				
Date of Birth and age	February 12, 1966 (age: 57 years)				
Qualifications	B. Sc. degree in International Business Administration in Marketing from Switzerland				
Nature of his expertise in specific functional areas/ Experience	As per the resume stated hereof at <i>Annexure-B</i> .				
Nationality	Indian				
Terms and conditions of appointment / reappointment	Liable to retire by rotation				
Details of remuneration sought to be paid	He is not paid any remuneration				
Details of remuneration last drawn (per annum)	Nil				
Date of first appointment on the Board	January 19, 2007				
Number of board meetings attended during the year	11 out of 11				
List of Directorships held in other Companies	Unlisted entities: Bennett, Coleman & Company Limited, The Press Trust of India Limited, Times Global Broadcasting Company Limited, Times Internet Limited, Zoom Entertainment Network Limited, Times Edutech and Events Limited, Magicbricks Realty Services Limited, Credence Trusteeship Company Private Limited and Times for India Org.				
Committee membership, i.e. Audit Committee (AC); Nomination & Remuneration Committee (NRC); Corporate Social Responsibility Committee	1. Bennett, Coleman & Company Limited: Member of CSRC, Member of NRC, Member of Share Transfer Committee, Chairman of Investments and Loans Committee]				
(CSRC); Risk Management Committee (RMC)	2. Entertainment Network (India) Limited: [Chairman of CSRC, Member of NRC, Member of RMC]				
	3. Times Internet Limited: [Member of AC, Member of NRC, Member of CSR]				
Shareholding in the Company	Nil				
Relationship with Directors, Managers or other KMP	Not applicable				



#### Annexure - B:

## Resume of the director relevant for Item No. 3 of the Notice (Covering nature of expertise in specific functional areas/ Experience)

#### Mr. Vineet Jain (Chairman & Non- Executive Director)

Mr. Vineet Jain is the Managing Director of India's oldest, largest, and most respected media group, the 184-year-old Bennett, Coleman & Co. Limited ('BCCL'), also known as Times Group. He has been driving all operations of BCCL, as well as the content & editorial architecture for the entire Group. Mr. Vineet Jain has been the driving force behind the diversification and expansion of what began as a traditional publishing business under the flagship *The Times of India*. Today, the Times Group is No. 1 across the media spectrum - be it internet, radio, music, news television, OTT, or out-of-home - thanks to his vision and leadership, and hands-on approach.

A combination of business acumen, strategic insight, and creative energy - and a deep understanding of both content and marketing - has helped keep the Times Group future-focused. Underpinning all this is Mr. Jain's obsession with keeping the consumer at the centre of everything the Group does and his abiding belief in the transformative power of positive change. He built the largest omni-channel news network in the country with leadership across print, digital, and TV mediums, with a keen eye on the product and a constant focus on innovation across the different formats.

The brands - which straddle platforms and audiences - speak to his success. He revolutionized the content behind *The Times of India* and *The Economic Times*, making them more contemporary and appealing to even younger audiences today. He played a pivotal role in transforming BCCL into a multimedia company with a powerhouse of brands across Radio (Mirchi), TV (Times Network), OOH (Times OOH), Music (Times Music), Movies (Junglee), and Marquee IPs (Filmfare, Femina, as well as ET Awards and Global Business Summit to name a few).

Mr. Jain spotted the digital trend early on and was instrumental in putting together the building blocks for the internet businesses within the Group. He was actively involved in all aspects of the internet business, leading Times Internet to become the largest news publisher online. He was also instrumental in launching Magicbricks, which is today India's largest real estate marketplace.

His belief that the future of India lies with an educated and engaged youth led to the establishment of Bennett University, and its growing recognition as a respected institution and brand. Under his leadership, Times Pro - the Edtech arm of the Group - has taken the Group's focus on education to the next level with its strong focus on higher education, upskilling, and executive education.

Mr. Jain has won several accolades including The Rajiv Gandhi Award for Corporate Excellence, and Indian Telly Award for his contribution to Indian TV Broadcasting Industry, in 2009; IMPACT Person of the Year, 2013; Entrepreneur of the Year Award 2013 from the Bombay Management Association; Media Person of the Year Award from the International Advertising Association (IAA) in 2015; the Indian Television Academy's 'Sterling Icon of Indian Entertainment – Media'; Art Karat Award for Excellence in Media; and AsiaOne Global Indian of the Year 2018; Lifetime Achievement Award at exchange4media News Broadcasting Awards (enba) 2018; Bharatiya Mahanatam Vikas Puraskar 2018-19; Impact Digital Power 100, 2020: Business Leaders: ITA Hall of Fame. 2020.

## **By Order of the Board of Directors**For **Entertainment Network (India) Limited**

sd/-

#### **Mehul Shah**

EVP – Compliance & Company Secretary FCS: 5839

Mumbai, August 11, 2023

#### **Registered Office:**

Entertainment Network (India) Limited, CIN: L92140MH1999PLC120516, 4<sup>th</sup> Floor, A-Wing, Matulya Centre, Senapati Bapat Marg, Lower Parel (West), Mumbai - 400 013.

www.enil.co.in



### Summary of information:

No.	Information	Details
1	AGM date and time	Friday, September 22, 2023 at 3.00 pm (IST).  Annual Report is available at: <a href="https://www.enil.co.in/financials-annual-reports.php">www.enil.co.in/financials-annual-reports.php</a>
2	Mode of AGM	Video Conference (VC)/ Other Audio Visual Means (OAVM)
3	Login time for AGM participation	Friday, September 22, 2023 at 2.30 pm (IST) at: https://emeetings.kfintech.com
4	Registrar & Share transfer Agent and service provider for Remote e-voting, AGM participation through VC/ OAVM and e-voting (Insta Poll) at AGM	KFin Technologies Limited ('R&TA'/ 'KFinTech'), Unit: Entertainment Network (India) Limited, Selenium Tower B, Plot 31-32, Gachibowli, Financial District, Nanakramguda, Hyderabad – 500032. Phone: 040-67162222; Toll Free no.: 1800-309-4001. Website: <a href="www.kfintech.com">www.kfintech.com</a> E-mail (for general correspondence): <a href="weinward.ris@kfintech.com">www.kfintech.com</a> URL for remote e-voting: <a href="https://evoting.kfintech.com">https://evoting.kfintech.com</a> E-mail (for e-voting related queries): <a href="weinward.ris@kfintech.com">evoting@kfintech.com</a> URL for AGM participation: <a href="https://emeetings.kfintech.com">https://emeetings.kfintech.com</a> E-mail (for queries related to AGM participation): <a href="meetings@kfintech.com">emeetings@kfintech.com</a> Please refer to note nos. 10 to 36 of the AGM notice regarding e-voting and participation at the AGM.
5	Speaker registration process	Visit <a href="https://emeetings.kfintech.com">https://emeetings.kfintech.com</a> and after login, click on 'Speaker Registration' during the period from Sunday, September 17, 2023 (9:00 a.m. IST) up to Wednesday, September 20, 2023 (5:00 p.m. IST).
6	Submission of Questions / Queries before and during AGM	Questions/queries shall be submitted during the period from Sunday, September 17, 2023 (9:00 a.m. IST) up to Tuesday, September 19, 2023 (5:00 p.m. IST), by any of the following process:  E-mail to enil.investors@timesgroup.com mentioning name, demat account no./folio number, e-mail ID, mobile number, etc.  Members holding shares as on the cut-off date may also visit <a href="https://emeetings.kfintech.com">https://emeetings.kfintech.com</a> and click on "Post Your Queries" and post queries/ views/questions in the window provided, by mentioning name, demat account number/folio number, e-mail ID, mobile number, etc.  Members can also post their questions during AGM through the "Ask A Question" tab which is available in the VC/OAVM Facility as well as in the one way live webcast facility.
7	Book Closure dates	Saturday, September 16, 2023 to Friday, September 22, 2023, both days inclusive
8	Cut-off date for e-voting	Friday, September 15, 2023
9	Remote E-voting start time and date	Sunday, September 17, 2023 (9:00 a.m. IST)
10	Remote E-voting end time and date	Thursday, September 21, 2023 (5:00 p.m. IST)
11	URL for E-voting	NSDL: https://eservices.nsdl.com/ or https://www.evoting.nsdl.com/ CDSL: https://www.cdslindia.com/ Voting at AGM/ Insta Poll: https://emeetings.kfintech.com Remote E-voting: https://evoting.kfintech.com
12	E-mail registration and updation process	<ul> <li>Shareholders holding shares in demat mode can register/ update e-mail, mobile details etc. with their Depository Participants</li> <li>Shareholders holding securities in physical mode can register/update their contact details, email address, bank details, KYC details, etc. through submitting the requisite ISR-1 form along with the supporting documents. ISR-1 Form can be obtained at the following link: <a href="https://ris.kfintech.com/clientservices/isc/default.aspx">https://ris.kfintech.com/clientservices/isc/default.aspx</a>. Shareholders holding shares in physical mode can also contact the Company's Registrar and Transfer Agents, KFin Technologies Limited by sending an e-mail request at <a href="mailto:einward.ris@kfintech.com">einward.ris@kfintech.com</a>.</li> </ul>



Dear Members.

Your Directors have pleasure in presenting the Twenty Fourth Annual Report together with the audited financial statements of Entertainment Network (India) Limited ['the Company'/ 'ENIL'] for the financial year ended March 31, 2023.

The financial statements for the year ended March 31, 2023 have been prepared in accordance with the Indian Accounting Standards (hereinafter referred to as the 'Ind AS') as notified by Ministry of Corporate Affairs pursuant to Section 133 of the Companies Act, 2013 read with Rule 3 of the Companies (Indian Accounting Standards) Rules, 2015 and relevant amendments issued thereafter.

### 1. Financial Highlights

(₹ in lakhs)

	Stand	alone	Consol	Consolidated		
	Financial Year	Financial Year	Financial Year	Financial Year		
	2022-23	2021-22	2022-23	2021-22		
Revenue from operations	41,952.31	30,547.38	43,997.22	31,902.77		
Other income	1,888.29	1,642.81	2,224.97	1,681.98		
Profit before Depreciation, Finance Costs, Exceptional items and Tax Expense	8,639.36	5,864.74	9,313.35	6,200.47		
Less: Depreciation and amortisation expenses	7,734.32	7,884.07	8,504.78	8,654.91		
Profit/(Loss) before Finance Costs, Exceptional items and Tax Expense from continuing operations	905.04	(2,019.33)	808.57	(2,454.44)		
Less: Finance Costs	1,547.28	1,616.26	1,665.62	1,733.13		
(Loss) before Exceptional items and Tax Expense	(642.24)	(3,635.59)	(857.05)	(4,187.57)		
Exceptional items	(1,778.48)	_	(263.13)	_		
(Loss) before Tax Expense from continuing operations	(2,420.72)	(3,635.59)	(1,120.18)	(4,187.57)		
Less: Tax Expense (Current & Deferred)	(472.65)	(887.53)	(450.10)	(877.23)		
(Loss) for the year from continuing operations	(1,948.07)	(2,748.06)	(670.08)	(3,310.34)		
(Loss) from discontinuing operations	_	_	(382.15)	(310.69)		
Attributable to:						
Shareholders of the Company	(1,948.07)	(2,748.06)	(1,075.66)	(3,630.22)		
Non-controlling interest	NA	NA	23.42	9.18		
Balance of profit for earlier years	53,554.69	56,820.15	52,443.60	56,595.14		
Other comprehensive income/(Loss) for the year	(15.85)	(40.70)	(15.85)	(40.70)		
Transfer to Legal Reserves	_	_	(13.29)	(3.92)		
Dividend paid on Equity Shares	(476.70)	(476.70)	(476.70)	(476.70)		
Balance carried forward	51,114.06	53,554.69	50,862.10	52,443.60		
Non-controlling interest			62.76	29.54		

### 2. Financial Performance, Operations and the state of the Company's affairs

Total income of the Company increased from ₹ 32,190.19 lakhs during the previous year to ₹ 43,840.60 lakhs during the year under review. Loss after tax declined from ₹ (2,748.06) lakhs during the previous year to loss of ₹ (1,948.07) lakhs during the year under review.

On a consolidated basis, for continued operations, total income of the Company increased from ₹ 33,584.75 lakhs during the previous year to ₹ 46,222.19 lakhs during the year under review. Loss declined from ₹ (3,310.34) lakhs during the previous

year to loss of  $\ref{total}$  (670.08) lakks during the year under review. For discontinued operations loss increased from  $\ref{total}$  (310.69) Lakks during the previous year to loss of  $\ref{total}$  (382.15) Lakks during the year under review.

During the financial year ended March 31, 2023, based on the business environment and relevant economic and market indicators, the Company identified indicators of impairment of its investment related to its operations in San Francisco. Further, considering the adverse impact of Covid 19 since the launch of operations in the Kingdom of Bahrain and huge quantum of license fees payable to the Ministry of Information Affairs (MOIA), the said operations had



become unsustainable in the financial year under review. As a result, the Company identified and recorded impairment of its investment related to the operations in the Kingdom of Bahrain. Kindly refer to Note 46 to the standalone financial statements and Note 49 to the consolidated financial statements for a detailed explanation.

In October 2022, the Company entered into a Share Subscription and Shareholders' Agreement ('SSHA') with Spardha Learnings Private Limited ('Spardha') and others. As a part of SSHA, the Company subscribed to 5 equity shares and 12,932 Pre-Series A2 Compulsorily Convertible Preference Shares ('CCPS'). Total investment constitutes 11.5% of the share capital of Spardha on a fully diluted basis. Spardha is a private limited company engaged, *inter-alia*, in the business of providing education, training, personalised guidance, and conducting workshops in academics, music, dance, fine-arts and sports through an online platform.

The Company, through its wholly owned subsidiary-Mirchi Bahrain W.L.L., launched radio broadcasting operations in the Kingdom of Bahrain in May 2021. However, considering the adverse impact of Covid 19 since the launch of operations and huge quantum of license fees payables to the Ministry of Information Affairs - Bahrain (MOIA), the operations of the Company had become unsustainable in the current year ended March 31, 2023. Considering this, a notice of termination has been served to MOIA expressing our inability to continue services in the region due to continued losses and high license fees.

In May 2021, the Company's US subsidiary, Viz. Entertainment Network, LLC (EN. LLC.) had entered into a Time Brokerage arrangement with a US based broadcaster to broadcast radio programmes and content, targeting the South Asian community in the Bay Area - USA. Due to the non-fulfilment of material contractual obligations by the counterparty, business operations of EN. LLC. became unviable. Therefore EN. LLC. issued a termination notice to the counterparty, terminating the Time Brokerage arrangement effective from November 30, 2022.

In April 2023, Hon'ble Madras High Court pronounced its order in the matter of appeals filed by Phonographic Performance Limited ('PPL') i.e., PPL vs the Company ('ENIL') and others. The Order was in respect of the appeal filed by PPL in year 2010, challenging the 2% Net Advertisement Revenue ('NAR') rate fixed by the then Copyright Board ('CRB') for a period of ten years ending September 2020 ('CRB Order'). As per the said Order, the appeal filed by PPL has been partly allowed and CRB Order is upheld and further modified by fixing a minimum floor rate of ₹ 660 per needle hour

(effectively 2% of Net Advertisement Revenue ('NAR') or ₹ 660 per needle hour, whichever is higher) for the period from 2010-2020. The Company will file a special leave petition before the Hon'ble Supreme Court of India for a stay of the said order.

There were no material changes and commitments affecting the financial position of the Company which have occurred between the end of the financial year of the Company to which these financial statements relate and the date of this Report. There has been no change in the nature of the business of the Company.

There is no proceeding pending under the Insolvency and Bankruptcy Code, 2016. There was no instance of one-time settlement with any bank or financial institution.

#### 3. Transfer to reserves

The Board of Directors ('Board') of your Company has decided not to transfer any amount to the reserves for the financial year under review.

#### 4. Dividend

Your Directors are pleased to recommend a dividend @ 10% i.e., ₹ 1.00 (Rupee one only) per equity share of ₹10/- each for the financial year ended March 31, 2023, aggregating ₹ 476.70 lakhs. The dividend payment is subject to the approval of the shareholders at the ensuing Annual General Meeting (AGM). The Board of Directors has approved and adopted the Dividend Distribution Policy of the Company and dividend recommendation and payout are in accordance with the Company's Dividend Distribution Policy.

As per the Income-tax Act, 1961, dividends paid or distributed by the Company shall be taxable in the hands of the Members. Your Company shall, accordingly, make the payment of the dividend after deduction of tax at source.

The dividend, if declared at the AGM, would be paid within thirty days from the date of declaration of dividend through electronic mode to the Members who have updated their bank account details and dividend warrants/ demand drafts would be dispatched at the registered address of the Members who have not updated their bank account details, to those persons or their mandates:

whose names appear as beneficial owners as at the end of the business hours on Friday, September 15, 2023 in the list of the Beneficial Owners to be obtained from the Depositories i.e., National Securities Depository Limited [NSDL] and Central Depository Services (India) Limited [CDSL], in respect of the shares held in electronic/ dematerialized mode; and

whose names appear as Members in the Register of Members of the Company as at the end of the business hours on Friday, September 15, 2023, in respect of the shares held in physical mode.

As per the provisions of Sections 124 and 125 of the Companies Act, 2013 read with the Investor Education and Protection Fund Authority (Accounting, Audit, Transfer and Refund) Rules, 2016, the dividend that remains unclaimed/unpaid/ un-encashed for a period of seven years and Equity Shares of the Company, in respect of which dividend entitlements have remained unclaimed or unpaid for seven consecutive years or more, are required to be transferred by the Company to the Investor Education and Protection Fund ('IEPF'), established by the Central Government. Details of the unclaimed dividend amount is available on the Company website - www.enil.co.in at the url: https:// www.enil.co.in/unclaimed-dividend.php. for transfer of unclaimed dividend to IEPF has been stated in the notes to the Notice convening the AGM. Pursuant to the guidelines issued by the IEPF Authority, Company Secretary has been nominated as the Nodal Officer to facilitate the refund of the claims of the unpaid (unclaimed) dividend (e-mail ID: mehul. shah@timesgroup.com).

The shareholders whose dividend / shares are/ will be transferred to the IEPF Authority can claim the same from IEPF Authority by following the Refund Procedure as detailed on the website of IEPF Authority: http:// www.iepf.gov.in at http://www.iepf.gov.in/IEPF/ refund.html.

The Company has transferred ₹ 16,433, being the unpaid or unclaimed dividends declared for the financial year 2014-15 and 559 equity shares to the IEPF Authority as per the provisions of Sections 124 and 125 of the Companies Act, 2013 read with the Investor Education and Protection Fund Authority (Accounting, Audit, Transfer and Refund) Rules, 2016. Details of dividends and shares transferred to the IEPF Authority are available on the Company websitewww.enil.co.in at the url: https://www.enil.co.in/ unclaimed-dividend.php and also on the website of IEPF Authority and the same can be accessed through the link: www.iepf.gov.in.

#### 5. Deposits

The Company has not accepted any deposit from the public / members under Section 73 of the Companies Act, 2013 read with the Companies (Acceptance of Deposits) Rules, 2014 during the financial year under review. Consequently, there is no requirement of furnishing details related to deposit covered under Chapter V of the Companies Act, 2013.

#### 6. Directors and Key Managerial Personnel

In accordance with the provisions of the Companies Act, 2013 ('the Act') read with the applicable rules thereto, Mr. Vineet Jain (DIN: 00003962) retires by rotation at the ensuing AGM and being eligible, offers himself for reappointment. The Board of Directors recommends the reappointment of Mr. Vineet Jain as the Director of the Company.

Mr. Yatish Mehrishi (PAN: AEXPM1887N) was appointed as the Chief Executive Officer and Key Managerial Personnel effective from November 1, 2022. Members of the Company, through Postal Ballot Voting Process on April 26, 2023, approved the reappointment of Ms. Sukanya Kripalu (DIN: 06994202) as the Independent Director for the second term of five consecutive years commencing from May 23, 2023 and also approved the appointment of Mr. Yatish Mehrishi as the Manager as per the provisions of the Companies Act, 2013 for a period of five years commencing from April 1, 2023.

In May 2023, the Board of Directors considered and approved the reappointment of Mr. Subramanian Narayanan (Mr. N. Subramanian) (DIN: 03083775) as the Executive Director & Group Chief Financial Officer ('ED & Group CFO') of the Company for the term of five years commencing from November 2, 2023.

Mr. Prashant Panday resigned from the position of the Managing Director as well as Directorship of the Company with effect from the close of business hours on January 31, 2023 due to other preoccupations. The Board of Directors places on record their appreciation for the invaluable contributions made by Mr. Prashant Panday, Managing Director, who has served the Company for more than two decades and built the Brand Mirchi into a power brand over the last twentytwo years.

The Company has received the consent, declarations and confirmations from all the Independent Directors of the Company pursuant to the provisions of Section 149 and all other applicable provisions of the Act and the Securities and Exchange Board of India (Listing Obligations and Disclosure Requirements) Regulations, 2015 ['Listing Regulations'] stating that they meet the criteria of independence as provided under the Act and the Listing Regulations and that they are not disqualified to become directors under the Act. All the Independent Directors have confirmed that they are not aware of any circumstance or situation, which exist or may be reasonably anticipated, that could impair or impact their ability to discharge their duties with an objective independent judgment and without any external influence and that they are independent of the management. The Board of Directors took on record



the said declarations and confirmations submitted by the Independent Directors under applicable provisions of the Act and the Listing Regulations after undertaking due assessment of the veracity of the same. In the opinion of the Board of Directors, all the Independent Directors fulfill the criteria of independence as provided under the Act, rules made thereunder, read with the Listing Regulations and that they are independent of the management.

The Board of Directors is of the opinion that all the Independent Directors of the Company hold the highest standards of integrity and possess requisite expertise and experience required to fulfill their duties as Independent Directors.

All the Independent Directors have confirmed that they have complied with the provisions of Section 150 of the Companies Act, 2013 read with Rule 6 of the Companies (Appointment and Qualification of Directors) Rules, 2014 regarding applying online to the Indian Institute of Corporate Affairs at Manesar ('IICA') for inclusion of their names in the databank maintained by IICA and also filed the application for renewal of the same. They have also confirmed that they are exempted from the requirement to pass the online proficiency self-assessment test under the aforesaid Rule.

The Independent Directors have complied with the Code for Independent Directors prescribed in Schedule IV to the Act and the Code of Conduct for directors and senior management personnel formulated by the Company.

The Company has received all the relevant consent, documents, declarations, confirmation from the director proposed to be reappointed and he is not disqualified to become the director under the Act.

As per the requirement of the circular from the stock exchange (no: LIST/COMP/14/2018-19 Dated June 20, 2018), the Board of Directors and its Nomination and Remuneration Committee, while considering the appointment and reappointment of the directors, have verified that they are not debarred from holding the office of director pursuant to any SEBI order or any other such authority. Accordingly, the Company affirms that the Director proposed to be reappointed is not debarred from holding the office of director by virtue of any SEBI order or any other such authority.

Certificate from the Company Secretary in Practice has been attached with the Report of Corporate Governance, confirming that none of the directors on the Board of the Company have been debarred or disqualified from being appointed or continuing as directors of companies by the Board (SEBI)/ Ministry

of Corporate Affairs or any such statutory authority.

As stipulated under the Listing Regulations and Secretarial Standards, details in respect of the director seeking reappointment at the AGM, *inter-alia*, age, qualifications, experience, details of remuneration last drawn by such person, relationship with other directors and Key Managerial Personnel of the Company, the number of Meetings of the Board attended during the year and other directorships, membership/ chairmanship of the committees of other Boards, shareholding, etc. are annexed to the Notice convening the AGM.

None of the Directors are related with each other or key managerial personnel (*inter-se*).

Details of the number of meetings of the Board of Directors and Committees and attendance at the meetings have been furnished in the *Report on Corporate Governance*.

Following persons are designated as the Key Managerial Personnel (KMP):

- Mr. Yatish Mehrishi: Manager & Chief Executive Officer
- Mr. N. Subramanian: Executive Director & Group CFO
- Mr. Mehul Shah: EVP Compliance & Company Secretary

### 7. Annual evaluation of performance of the Board, its Committees and individual directors

The Board of Directors is committed to continued improvement in its effectiveness. Accordingly, the Board, its Committees and individual directors participated in the annual formal evaluation of its performance. This was designed to ensure, amongst other things, that the Board, its Committees and each director continue to contribute effectively.

Evaluation of the performance of the Board, its Committees and individual directors involved structured questionnaire-driven discussions that covered a number of key areas / evaluation criteria including the roles and responsibilities, size and composition of the Board and its Committees, meaningful and constructive contribution and inputs in the meetings, dynamics of the Board and its Committees and the relationship between the Board and management. Chairman of the Board of Directors had meetings with the Independent Directors. Chairman of the Nomination & Remuneration Committee had meetings with the Non- Independent Directors. Independent Directors, at their Meeting led by the Chairman of the Nomination & Remuneration



Committee, reviewed the performance of the Chairman, Non-Independent Directors and the Board as a whole in respect of the financial year under review. The Independent Directors, in the said meeting, also assessed the quality, quantity and timeliness of flow of information between the Company management and the Board that is necessary for the Board to effectively and reasonably perform their duties. These meetings were intended to obtain Directors' inputs on effectiveness of the Board/ Committee processes. The evaluation of the Independent Directors was done by the entire Board of Directors which included performance of the Directors and fulfillment of the independence criteria as specified in the Listing Regulations and their independence from the management. In the above evaluation, the Directors who were subject to evaluation did not participate. The results of the evaluation were discussed with the relevant Committees and collectively by the Board as a whole. Constructive feedback was also sought on the contributions of individual Directors.

Formal Annual Evaluation was made in compliance with all the applicable provisions of the Act and the Listing Regulations. During the Board Evaluation, it was observed that the Board of Directors, as a whole, is functioning as an integrated body helping the board discussion to be rich and value adding. The Board has an optimum balance of discussion between operational and strategic issues. The Board is proactively engaged on the key matters concerning talent, strategy, governance, etc. There are specific areas identified by the Board as a part of this evaluation exercise for the Board to engage itself with. The Directors were satisfied with the evaluation results, which reflected the overall engagement of the Board and its Committees with the Company.

#### 8. Board Familiarization Program

At the time of appointment of a new director, through the induction process, he/ she is familiarized with the Company, director's roles, rights, responsibilities in the Company, nature of the industry in which the Company operates, business model of the Company, etc. Detailed presentations are made before the Board Members at the Board and its Committee meetings covering various areas including business strategy, branding, programming, financial performance and forecast, compliances/ regulatory updates, audit reports, risk assessment and mitigation, etc. The details of the familiarization program are available on the Company's website at: <a href="https://www.enil.co.in/policies-and-code-of-conduct.php">https://www.enil.co.in/policies-and-code-of-conduct.php</a>

#### 9. Policy on directors' appointment and remuneration

The Company's Policy on the Directors' appointment and remuneration including criteria for determining qualifications, positive attributes, independence of director and other matters as provided under Section 178 of the Act is titled as Nomination & Remuneration Policy, and is available on the Company's website at: <a href="https://www.enil.co.in">https://www.enil.co.in</a> at web link: <a href="https://www.enil.co.in/policies-and-code-of-conduct.php">https://www.enil.co.in/policies-and-code-of-conduct.php</a> and also appended as *Annexure A* to this Report.

#### 10. Vigil Mechanism

The Company has an adequate and functional 'Whistle Blower Policy' / 'Vigil Mechanism' in place. The objective of the Vigil Mechanism is to provide the employees, directors, customers, vendors, contractors and other stakeholders of /in the Company an impartial and fair avenue to raise genuine concerns about unethical behaviour, actual or suspected fraud or violation of the Company's code of conduct and seek redressal, in line with the Company's commitment to the highest possible standards of ethical, moral and legal business conduct and fair dealings with all its stakeholders and constituents and its commitment to open communication channels. Vigil Mechanism provides adequate safeguards against victimization of persons who use such mechanism for whistle blowing in good faith and it also ensures that the interests of the person who uses such Mechanism are not prejudicially affected on account of such use. The Board of Directors affirms and confirms that no personnel have been denied access to the Audit Committee. The Policy contains the provision for direct access to the Chairperson of the Audit Committee in appropriate or exceptional cases.

Whistle Blower Policy/ Vigil Mechanism is available on the Company's website at: <a href="https://www.enil.co.in">https://www.enil.co.in</a> at web link: <a href="https://www.enil.co.in/policies-and-code-of-conduct.php">https://www.enil.co.in/policies-and-code-of-conduct.php</a>

#### 11. Audit Committee

The Audit Committee of the Company consists of the following Directors as on the date of this Report:

- Mr. N. Kumar Chairman (Independent Non-Executive Director)
- Mr. Ravindra Kulkarni (Independent Non-Executive Director)
- Mr. Richard Saldanha (Independent Non-Executive Director)
- Ms. Sukanya Kripalu (Independent Non- Executive Director)



The Internal Auditors of the Company report directly to the Audit Committee. All the recommendations of the Audit Committee were accepted by the Board of Directors. Brief description of terms of reference and other relevant details of the Audit Committee have been furnished in the *Report on Corporate Governance*.

#### 12. CSR Committee

The constitution, composition, quorum requirements, terms of reference, role, powers, rights, obligations of Corporate Social Responsibility Committee ['CSR Committee'] are in conformity with the provisions of Section 135 and all other applicable provisions of the Companies Act, 2013, read with the Companies (Corporate Social Responsibility Policy) Rules, 2014 and all other applicable rules made under the Companies Act, 2013 (including any statutory modification(s) or re-enactment or amendments thereof).

The CSR Committee of the Company consists of the following Directors as on the date of this Report:

- Mr. Vineet Jain Chairman (Non- Executive Director)
- Mr. Ravindra Kulkarni (Independent Non-Executive Director)
- Mr. N. Subramanian (Executive Director & Group CFO)

During the financial year under review, the Committee met on May 6, 2022.

## Brief description of terms of reference of the Committee *inter-alia* includes:

- Formulating and recommending to the Board of Directors (Board), a Corporate Social Responsibility (CSR) Policy which shall indicate the activities to be undertaken by the Company as specified in Schedule VII of the Companies Act, 2013;
- Recommending the amount of expenditure to be spent on the CSR activities to be undertaken by the Company;
- Monitoring the CSR Policy of the Company from time to time;
- Formulating and recommending to the Board, an Annual Action Plan in pursuance of its CSR Policy, which shall include:
  - the list of CSR projects or programmes that are approved to be undertaken in areas or subjects specified in Schedule VII of the Act;
  - the manner of execution of such projects or programmes;

- the modalities of utilisation of funds and implementation schedules for the Provided projects or programmes;
- monitoring and reporting mechanism for the projects or programmes; and
- details of need and impact assessment, if any, for the projects undertaken by the company;
- Approving specific projects, either new or ongoing, in pursuance of the CSR Policy and the Annual Action Plan;
- Recommending to the Board any alteration in the Annual Action Plan approved by the Board along with reasonable justification;
- Monitoring, reviewing the progress of the CSR initiatives undertaken and reporting of the CSR activities to the Board from time to time:
- Satisfying the Board on the utilization of the funds disbursed for the purpose and in the manner approved by it;
- Reviewing and recommending to the Board, the Annual Report on CSR activities to be included in the Board's report;
- Reviewing and recommending to the Board, if and to the extent applicable, the need for impact assessment of the projects and appointment of impact assessment agency and the impact assessment report to be obtained by the Company from time to time;
- Undertaking such activities and carrying out such functions as may be provided under Section 135 of the Act and the rules issued thereunder.

### CSR Policy development and implementation:

The CSR Policy is available on the Company's website at: <a href="https://www.enil.co.in">https://www.enil.co.in</a> at web link: <a href="https://www.enil.co.in/policies-and-code-of-conduct.php">https://www.enil.co.in/policies-and-code-of-conduct.php</a>

CSR Policy Statement and Annual report on CSR activities as required under the Companies (Corporate Social Responsibility Policy) Rules, 2014 have been appended as *Annexure B* to this Report.

#### 13. Nomination and Remuneration Committee

The Nomination and Remuneration Committee of the Company comprises of the following Directors as on the date of this Report:

- Mr. N. Kumar Chairman (Independent Non-Executive Director)
- Mr. Ravindra Kulkarni (Independent Non-Executive Director)



- Mr. Richard Saldanha (Independent Non-Executive Director)
- Ms. Sukanya Kripalu (Independent Non- Executive Director)
- Mr. Vineet Jain (Non- Executive Director)

Brief description of terms of reference and other relevant details of the Nomination and Remuneration Committee have been furnished in the *Report on Corporate Governance*.

#### 14. Stakeholders Relationship Committee

The Stakeholders Relationship Committee of the Company comprises of the following Directors as on the date of this Report:

- Mr. Richard Saldanha Chairman (Independent Non- Executive Director)
- Mr. Ravindra Kulkarni (Independent Non-Executive Director)
- Mr. N. Subramanian (Executive Director & Group CFO)

Brief description of terms of reference and other relevant details of the Stakeholders Relationship Committee have been furnished in the *Report on Corporate Governance*.

### 15. Audit Report

The Audit Report does not contain any qualification, reservation or adverse remark or disclaimer. The Statutory Auditors of the Company have not reported any details in respect of frauds as specified under Section 143(12) of the Act.

#### 16. Auditors

The Members of the Company, at the 23<sup>rd</sup> AGM held on September 27, 2022, had approved the appointment of Walker Chandiok & Co LLP, Chartered Accountants (ICAI Firm Registration number - 001076N/ N500013) as the Statutory Auditors of the Company for a term of five consecutive years, to hold the office commencing from the conclusion of the 23<sup>rd</sup> AGM till the conclusion of the 28<sup>th</sup> AGM. Walker Chandiok & Co LLP, Chartered Accountants have stated that they satisfy the criteria provided in Section 141 of the Act.

#### 17. Secretarial Auditor and report

The Board of Directors had appointed M/s. Hemanshu Kapadia & Associates, Company Secretaries (C. P. No: 2285), to conduct Secretarial Audit for the financial year 2022-23. The Secretarial Audit Report for the financial year ended March 31, 2023 is appended as *Annexure C-1* to this Report. The Secretarial

Compliance Report for the financial year ended March 31, 2023 is appended as *Annexure C-2* to this Report.

The Secretarial Audit Report dated April 30, 2023 and Secretarial Compliance Report dated April 30, 2023 do not contain any qualification, reservation or adverse remark or disclaimer.

#### 18. Cost Auditor and report

The Board of Directors, on recommendation of the Audit Committee and pursuant to Section 148 and all other applicable provisions of the Act, read with the Companies (Audit and Auditors) Rules, 2014 and all other applicable rules made under the Act (including any statutory modification(s) or re-enactment thereof for the time being in force), has approved the appointment and remuneration of the Cost Auditors, M/s. R. Nanabhoy & Co., Cost Accountants (Firm registration number- 00010) to conduct the audit of the cost records of the Company for the financial year ending on March 31, 2024. The aforesaid appointment of M/s. R. Nanabhoy & Co. is subject to the relevant notifications, orders, rules, circulars, etc. issued by the Ministry of Corporate Affairs and other regulatory authorities from time to time. The remuneration payable to M/s. R. Nanabhoy & Co. shall be ₹ 4,75,000 (Rupees four lakhs seventy five thousand only) plus out of pocket expenses and applicable taxes for the aforesaid audit. The remuneration payable to the Cost Auditors is required to be ratified subsequently by the shareholders. Accordingly, consent of the members has been sought for passing the resolution as set out at Item No. 4 of the Notice convening the AGM for ratification of the remuneration payable to the Cost Auditors for the financial year ending on March 31,

Maintenance of cost records as specified by the Central Government under Sub-section (1) of Section 148 of the Companies Act, 2013, is required by the Company and accordingly, such accounts and records are made and maintained.

The Cost Audit Report for the financial year 2021-22 was filed on September 3, 2022. The Cost Audit Report for the financial year 2022-23 will be filed on/before the due date.

### 19. Conservation of Energy, Technology absorption and Foreign exchange earnings and Outgo

The Company is in the business of Private FM Radio Broadcasting. Hence, most of the information required to be provided relating to the Conservation of energy and Technology absorption is not applicable.

However, the information, as applicable, is given



hereunder:

#### (a) Conservation of energy:

- (i) Steps taken or impact on conservation of energy and the steps taken by the Company for utilising alternate sources of energy:
  - Energy Conservation: We increased the efforts already executed in the preceding years by regulating the electrical consumption at the transmitters, studios and offices, which has resulted in substantial savings in energy cost in the financial year under review.
  - Optimization of office spaces: As a part of our continuous efforts in office space restructuring, we rationalised office space at more locations with an efficient office design using LED lights and energy efficient electronic devices that has contributed to reduction of about 40% in the energy consumption.
  - We have maximized energy savings in AC units. Air conditioner (AC) usage patterns are monitored regularly to reduce electricity consumption without any extra capital investment. AC units are set at optimum temperatures based on ambient conditions, e.g., Studio ACs are set at not less than 25 degrees temperature. This has helped achieve substantial savings. Transmitter power is optimally reduced in the night band when listenership is low, and the ambient temperature is lower. We continue to replace old conventional fixed speed ACs with Inverter/ VRV ACs for better energy savings.
  - We have successfully implemented a pilot project by installing a Smart Room Cooling (SRC) at a transmission site for energy savings in air-conditioning. Existing comfort ACs were replaced with a highly efficient industry grade product. Due to its longer life, capex will be avoided for around 10-12 years which otherwise would be incurred on replacing regular ACs periodically. The product has higher airflow with lower energy consumption resulting in a short payback period.
  - UPS upgrades and load reassessment helped us reduce our connected load across stations over the years by more

than 300 KW.

(ii) Capital investment on energy conservation equipments: ₹ 6.30 lakhs

#### (b) Technology absorption:

- (i) The efforts made towards technology absorption and benefits derived like product improvement, cost reduction, product development or import substitution: Your Company has consistently taken initiatives to improve productivity and increase efficiencies in processes.
  - A Contest and Merchandise management tool was developed in SharePoint and hosted on Azure Cloud. The workflow increased efficiency and improved inventory management in the Contest management process. The tool also simplifies the process of monitoring contest entries and managing winners, making it easier to track and measure the success of contests.
  - A Creative brief approval workflow was developed and deployed on SharePoint and hosted on the MS Azure Cloud. We automated the process of filing a creative brief to Programming or Brewery teams for their review and approval. The workflow is currently used by teams in 55 stations, substantially improved productivity, saved time and helps archive creatives for future reference.
  - HR onboarding process was automated with SAP and integrated with satellite system. This has resulted in reducing the turn-around-time of the HR team for hiring and data synchronization, increased efficiency and reduced operating costs.
  - An API solution was developed for automating customer payment transactions made through HDFC Bank. The inbound interface developed between HDFC Bank and SAP ERP enabled us to reduce manual effort and errors, provide daily receipts reconciliation and track new customers, thus increasing team productivity.
  - Hub Station Optimization: Successfully replicated Hub station optimization for remote networked stations in Maharashtra. The centralized solution resulted in optimal use of manpower



and resources and savings in both capex and operating expenses.

- RCS ZettaCloud on Triton: Implemented RCS ZettaCloud for playout of 39 deferred streams of 13 FM stations in 3 different time zones (PST, EST, GST) on the Triton audio streaming platform for Mirchi App.
- Infrastructure enhancement: With the focus on Digital businesses, we expanded the infrastructure of our existing private cloud. This not only augmented our goal of space and energy savings, but also gave us the complete control of setting up new playout systems instantly by using the scalability and flexibility parameters of the private cloud.
- We continue to replace older analog consoles with IP consoles due to their ease of installation, maintenance and flexibility.
- Benefits derived: Improvement in processes, higher productivity, cost effectiveness, time-savings, conservation are some of the major benefits derived.
- (ii) Imported technology (imported during last three years reckoned from the beginning of the financial year): The Company has not imported any new technology in this financial year. Nevertheless, the Company has continued to use the latest equipment and software for its business activities.
- (iii) The expenditure incurred on Research & Development (R & D):

The Company has not spent any amount towards research and development activities. The Company has been active in harnessing the latest technology available in the industry.

### (c) Foreign exchange earnings and outgo:

The Foreign Exchange earned in terms of actual inflows during the year and the Foreign Exchange outgo during the year in terms of actual outflows.

(₹ in lakhs)

	Financial Year 2022-23	Financial Year 2021-22
Foreign exchange earnings	1,249.11	643.91
Foreign exchange outgo	816.79	1,212.05

#### 20. Particulars of Employees

Disclosures pertaining to remuneration and other details as required under Section 197 of the Act read with Rule 5(1) of the Companies (Appointment and Remuneration of Managerial Personnel) Rules, 2014 are appended as Annexure D to this Report.

The Managing Director and Executive Director of the Company do not receive any remuneration or commission from the Company's holding or subsidiary companies.

As per the provisions of Section 197 of the Act read with the Rules 5(2) and 5(3) of the Companies (Appointment and Remuneration of Managerial Personnel) Rules, 2014, a statement showing the names and other relevant particulars of the employees drawing remuneration in excess of the limits set out in the said rules forms part of the Annual Report. As per the second proviso to Section 136(1) of the Act, the Annual Report excluding the aforesaid information is being sent to the members of the Company. The said information is made available for inspection by the Members in electronic mode basis the request being sent on enil.investors@timesgroup.com without payment of fee and same will also be available during the AGM. Any Member interested in obtaining such information may write to the Company Secretary and the same will be furnished on request. The Annual Report is available on the Company's website at: www.enil.co.in.

#### 21. Annual Return

Pursuant to Section 92(3) read with Section 134(3) (a) of the Act, the Annual Return of the Company is available at the Company's website: (https://www. enil.co.in) at url: https://www.enil.co.in/financialsannual-reports.php.

### 22. Share Capital & Listing of Securities

During the financial year under review, the Company has not issued:

- any shares, debentures, bonds, warrants or securities;
- any equity shares with differential rights as to dividend, voting or otherwise;
- any shares to its employees under the Employees Stock Option Scheme;
- any sweat equity shares.

During the financial year under review, the Company has not bought back its shares, pursuant to the provisions of Section 68 of the Companies Act, 2013 and Rules made thereunder.

No shares are held in trust for the benefits of



employees. There is no change in the capital structure of the Company during the financial year under review.

The equity shares of the Company are listed on BSE Limited (BSE) and National Stock Exchange of India Limited (NSE) since February 15, 2006. Annual Listing Fee has been paid to each exchange. As required under the Listing Regulations, the Company has executed the Uniform Listing Agreement with BSE and NSE.

#### 23. Management Discussion and Analysis Report

Management Discussion and Analysis Report for the financial year under review as stipulated under Regulation 34 of the Listing Regulations is set out in a separate section forming part of this Report.

The Company has adopted Integrated Reporting. The information related to the Integrated Reporting forms part of the Management Discussion & Analysis and Integrated Reporting has also been hosted on the website of the Company: (https://www.enil.co.in/ at url: https://www.enil.co.in/financials-annual-reports.php.

### 24. Business Responsibility & Sustainability Report

As per Regulation 34 of the Listing Regulations, the Company has published a separate *Business Responsibility & Sustainability Report* ('BRSR') for the financial year under review and is attached as *Annexure E* to this Report.

#### 25. Corporate Governance

The Company is adhering to good corporate governance practices in every sphere of its operations. The Company has taken adequate steps to comply with the applicable provisions of Corporate Governance as stipulated under the Listing Regulations. A separate *Report on Corporate Governance* is enclosed as a part of this Report along with the Certificate from the Practicing Company Secretary.

#### 26. Secretarial Standards

The Company complies with the applicable mandatory Secretarial Standards issued by the Institute of Company Secretaries of India.

#### 27. Directors' Responsibility Statement

Pursuant to the provisions of Section 134 of the Companies Act, 2013, the Directors hereby confirm that:

(a) in the preparation of the annual accounts for the financial year ended on March 31, 2023, the applicable accounting standards have been followed and that there are no material departures from the same;

- (b) they have selected such accounting policies and applied them consistently and made judgments and estimates that are reasonable and prudent so as to give a true and fair view of the state of affairs of the Company at the end of the financial year ended on March 31, 2023 and of the loss of the Company for that period;
- (c) they have taken proper and sufficient care for the maintenance of adequate accounting records in accordance with the provisions of the Companies Act, 2013 for safeguarding the assets of the Company and for preventing and detecting fraud and other irregularities;
- (d) they have prepared the annual accounts on a going concern basis;
- (e) they have laid down internal financial controls for the Company and such internal financial controls are adequate and operating effectively; and
- (f) they have devised proper systems to ensure compliance with the provisions of all applicable laws and such systems are adequate and operating effectively.

#### 28. Contracts and arrangements with related parties

All contracts / arrangements / transactions entered into by the Company during the financial year under review with related parties were in the ordinary course of business and on an arm's length basis.

Bennett, Coleman & Company Limited ('BCCL') is the holding company and a related party under Section 2(76) of the Companies Act, 2013 and Regulation 2(1) (zb) of the Listing Regulations.

In order to achieve efficiencies in Ad sales, business synergies, economics of scale and also to optimize costs, the Company and BCCL have entered into various contracts/ arrangements/ transactions relating to the transfer and / or availing of resources, services or obligations in the past and propose to continue with such contracts/ arrangements/ transactions in the future too.

In compliance with Regulation 23 of the Listing Regulations, Members of the Company granted approval for the contracts/ arrangements/ transactions entered into and/ or to be entered into with BCCL relating to the transfer and / or availing of resources, services or obligations, for each of the five financial years of the Company commencing from April 1, 2020, exceeding ten percent of the annual consolidated turnover of the Company as per the last audited financial statements of the Company but not



exceeding the aggregate value of ₹ 200 crore (Rupees two hundred crore only) per annum, on such terms and conditions as may be mutually agreed between the Company and BCCL.

Details of the *Material Related Party Transactions* entered during the year by the Company, as required under Section 134(3) (h) of the Act (in the Form AOC 2) is attached as *Annexure F* to this Report.

The Company's Policy on Materiality of related party transactions and dealing with related party transactions is available on the Company's website at: <a href="https://www.enil.co.in/policies-and-code-of-conduct.php">www.enil.co.in/policies-and-code-of-conduct.php</a>).

The related party transactions are entered into based on business exigencies such as synergy in operations, profitability, market share enhancement etc. and are intended to further the Company's interests. In accordance with the applicable accounting standards, transactions with related parties are furnished in the financial statements.

#### 29. Dividend Distribution Policy

The Company has formulated a Dividend Distribution Policy as required under the Regulation 43A of the Listing Regulations. The said Policy is appended as *Annexure G* to this Report and also uploaded on the Company's website at <a href="https://www.enil.co.in/policies-and-code-of-conduct.php">www.enil.co.in/policies-and-code-of-conduct.php</a>).

### 30. Particulars of loans given, investment made, guarantees given and securities provided

The Company has not given any guarantees or provided any securities under Section 186 of the Act. Particulars of loan given to the subsidiary company are provided in Note 39 to the standalone financial statements and the said loan was repaid during the financial year under review. The loan was given for business purposes. Particulars of investments made by the Company during the financial year 2022-23 are provided in Note 8 to the standalone financial statements.

#### 31. Risk Management

The Board of Directors is responsible for ensuring that the Company has appropriate systems of control in place - in particular, systems for risk management, financial and operational control, and compliance with the laws and relevant standards. Accordingly, the Board oversees the framing, implementing and the monitoring of the risk management plan for the Company. The Board also ensures the integrity of the Company's accounting and financial reporting systems, including the independent audit.

The Audit Committee reviews adequacy and effectiveness of the Company's internal control environment and monitors the implementation of audit recommendations, including those relating to strengthening of the Company's Risk Management policies, systems and procedures. Internal Audit for the financial year under review has been carried out by Deloitte Touche Tohmatsu India Limited Liability Partnership ('Deloitte'), the independent Internal Auditors. Internal Audit covers key radio stations at pan India level and the corporate office as per the annual audit plan approved by the Audit Committee. Internal Audit report is presented to the Audit Committee on regular basis and the Chairman of the Audit Committee briefs the Board of Directors about the same.

The Company has adopted a Risk Management Policy pursuant to the provisions of Section 134 and all other applicable provisions of the Companies Act, 2013 and Listing Regulations and also established related procedures to inform Board Members about the risk assessment and minimization procedures. The Company has a strong Enterprise Risk Management framework which is administered by the Senior Management team and monitored by the Risk Management Committee. Major risks are identified and mitigation measures are put in place, and the same are also reported to the Audit Committee and Board of Directors along with the action taken report. The Risk Management Policy envisages assessment of strategic risks, operational risks, financial risks, regulatory risks, human resource risks, technological risks.

The Risk Management Policy adopted by the Company involves identification and prioritization of risk events, categorization of risks into High, Medium and Low based on the business impact and likelihood of occurrence of risks and Risk Mitigation & Control.

The Risk Management Committee of the Company comprises of the following members as of the date of this Report:

- Mr. Vineet Jain (Non-Executive Chairman)
- Mr. N. Kumar (Independent Director)
- Mr. N. Subramanian (Executive Director & Group CFO)
- Mr. Yatish Mehrishi (CEO)

A brief description of terms of reference and other relevant details of the Risk Management Committee have been furnished in the *Report on Corporate Governance*.

#### 32. Internal Financial Controls

The Company has adopted the policies and procedures for ensuring the orderly and efficient conduct of its business, including adherence to the Company's



policies, the safeguarding of its assets, the prevention and detection of frauds and errors, the accuracy and completeness of the accounting records, and the timely preparation of reliable financial information.

The Company has in place adequate internal financial controls with reference to the financial statements. The Company's internal control systems, including internal financial controls, are commensurate with the nature of its business and the size and complexity of its operations and same are adequate and operating effectively. These systems are periodically tested and no reportable material weakness in the design or operation was observed. The Audit Committee reviews the adequacy and effectiveness of the Company's internal control system including internal financial controls.

#### 33. Consolidated Financial Statements

In accordance with the Companies Act, 2013 and applicable accounting standards, the audited consolidated financial statements are provided and form part of the Annual Report.

#### 34. Subsidiary Companies

The Company has the following subsidiaries:

- Alternate Brand Solutions (India) Limited (ABSL), a 100% subsidiary based in India. ABSL recorded a total income of ₹ 46.25 lakhs during the financial year ended March 31, 2023, as compared to ₹ 89.52 lakhs during the financial year ended March 31, 2022. Profit after Tax stood at ₹ 32.57 lakhs for the financial year ended March 31, 2023, as compared to Profit of ₹ 32.57 lakhs during the financial year ended March 31, 2022.
- Entertainment Network, INC (EN, INC) and a step-down subsidiary, Entertainment Network, LLC (EN, LLC) based in the United States of America. EN, INC is a 100% subsidiary of the Company. EN, LLC is the 100% subsidiary of EN, INC. EN, INC recorded a total consolidated income of ₹ 1,515.38 lakhs during the financial year ended March 31, 2023, as compared to ₹ 1,000.46 lakhs during the financial year ended March 31, 2022. Consolidated loss after Tax stood at ₹ (359.91) lakhs for the financial year ended March 31, 2023 as compared to loss of ₹ (617.88) lakhs during the financial year ended March 31, 2022.
- Global Entertainment Network Limited (GENL)
   (A company incorporated under the laws of the
   State of Qatar having its registered office in Doha,
   Qatar). In March 2021, the Company acquired
   49% equity of GENL. The remaining 51% of the

equity stake is owned by another company (Marhaba FM). Basis the shareholding agreement executed by the Company with Marhaba FM, the Company has a controlling interest over GENL. As a result, the investment made in GENL is treated as an investment in a subsidiary as per Ind AS 110- Consolidated Financial Statements. GENL recorded a total income of ₹ 970.66 lakhs during the financial year ended March 31, 2023, as compared to ₹ 472.86 lakhs during the financial year ended March 31, 2022. Profit after Tax stood at ₹ 82.71 lakhs for the financial year ended March 31, 2023, as compared to Profit of ₹ 36.74 lakhs during the financial year ended March 31, 2022.

Mirchi Bahrain WLL, based in the Kingdom of Bahrain, is a 100% subsidiary of the Company. Mirchi Bahrain WLL became a wholly owned subsidiary of the Company in April 2021. Mirchi Bahrain WLL recorded a total income of ₹ 462.94 lakhs during the financial year ended March 31, 2023, as compared to ₹ 393 lakhs during the financial year ended March 31, 2022. Consolidated loss after Tax stood at ₹ (374.53) lakhs for the financial year ended March 31, 2023, as compared to loss of ₹ (324.58) lakhs during the financial year ended March 31, 2022.

As per Section 129 of the Companies Act, 2013, a separate statement containing the salient features of the financial statements of the Subsidiary Companies is attached along with the financial statements in the prescribed Form AOC-1. The Company does not have any associate company or joint venture. There has been no change in the nature of the business of the subsidiaries.

The Company shall make available the financial statements and the related detailed information of its subsidiaries to any Member of the Company or its subsidiaries who may be interested in obtaining the same at any point of time and same is also available on the website: <a href="www.enil.co.in">www.enil.co.in</a>. These documents will also be available for inspection by the Members in electronic mode basis the request being sent on <a href="mailtinvestors@timesgroup.com">enil.investors@timesgroup.com</a> without payment of fee and same will also be available during the AGM. The consolidated financial statements presented by the Company include financial results of its Subsidiary Companies.

The audited financial statements, including consolidated financial statements and all other relevant documents required to be attached thereto are available on the Company's website: <a href="www.enil.co.in">www.enil.co.in</a>.

The Policy for determining material subsidiaries is



available at the Company's website: <a href="www.enil.co.in">www.enil.co.in</a> <a href="https://www.enil.co.in/policies-and-code-of-conduct.php">https://www.enil.co.in/policies-and-code-of-conduct.php</a>

#### 35. Significant and material order

During the financial year under review, no significant and material orders were passed by the regulators or courts or tribunals impacting the going concern status and the Company's operations in future.

#### Disclosure under the Sexual Harassment of Women at Workplace (Prevention, Prohibition and Redressal) Act, 2013

Your Company has always believed in providing a safe and harassment-free workplace for every individual working in the Company. For building awareness in this area, the Company has been conducting induction/ refresher programmes on a continuous basis. The Company has in place a Policy for prevention of Sexual Harassment at the Workplace in line with the requirements of the Sexual Harassment of Women at the Workplace (Prevention, Prohibition and Redressal) Act, 2013, and the Company has complied with the applicable provisions of the said Act. Internal Complaints Committee has been set up to redress complaints received regarding sexual harassment. During the financial year under review, one complaint pertaining to sexual harassment was reported to the Internal Complaints Committee of the Company. After a detailed investigation and following due procedure under the applicable law, guidelines and regulations, the said complaint was appropriately dealt with during the financial year under review and appropriate action was taken.

#### 37. Acknowledgements

Your Directors take this opportunity to convey their appreciation to all the members, listeners, advertisers, media agencies, dealers, suppliers, bankers, regulatory and government authorities and all other business associates for their continued support and confidence in the management of the Company. Your Directors are pleased to place on record their appreciation for the consistent contribution made by the employees at all levels through their hard work, dedication, solidarity and co-operation.

#### For and on behalf of the Board of Directors

sd/-

Vineet Jain

Chairman (DIN: 00003962)

Delhi, May 4, 2023

#### **Registered Office:**

### Entertainment Network (India) Limited,

CIN: L92140MH1999PLC120516, 4th Floor, A-Wing, Matulya Centre, Senapati Bapat Marg, Lower Parel (West), Mumbai - 400 013.

www.enil.co.in



### Annexure A to the Board of Directors' Report

#### Nomination & Remuneration Policy:

#### Introduction:

The Policy on Nomination and Remuneration of Directors, Key Managerial Personnel, Senior Management and other employees was formulated, approved and adopted by the Board of Directors ('Board') based on the recommendation of the Nomination and Remuneration Committee ('Committee'). The features of the Policy are as under:

#### 1. Appointment / Nomination criteria and qualifications

- (a) The Committee shall identify and ascertain the integrity, qualification, background, standing in the profession, positive attributes, expertise and experience of the person for appointment as a director and will conduct evaluation of candidates in accordance with a process that it sees fit and appropriate and recommend to the Board his / her appointment.
- (b) A person should possess relevant qualification, expertise and experience for the position he / she is considered for appointment as a director. The Committee has the discretion to decide whether qualification, expertise and experience possessed by a person are sufficient / satisfactory for the concerned position.
- (c) The Company shall not appoint or continue the employment of any person as whole-time director or managing director who has attained the age of seventy years. Provided that the term of the person holding this position may be extended beyond the age of seventy years with the approval of the Members by passing a special resolution based on the explanatory statement annexed to the notice for such motion indicating the justification for extension of appointment beyond seventy years.
- (d) In addition to the above, the Independent Director shall fulfil all the criteria of independence as laid down in the Companies Act, 2013 and the Securities and Exchange Board of India (Listing Obligations and Disclosure Requirements) Regulations, 2015 ['Listing Regulations']. The Independent Director shall adhere to the Schedule IV ['Code for Independent Directors'] of the Companies Act, 2013. Every independent director shall, at the first meeting of the Board in which he participates as a director and thereafter at the first meeting of the Board in every financial year or whenever there is any change in the circumstances which may affect his status as an independent director, submit a declaration that he

meets the criteria of independence as provided in sub-section (6) of Section 149 of the Companies Act, 2013 and clause (b) of sub-regulation (1) of regulation 16 of the Listing Regulations and that he is not aware of any circumstance or situation, which exist or may be reasonably anticipated, that could impair or impact his ability to discharge his duties with an objective independent judgment and without any external influence and that they are independent of the management.

#### 2. Performance evaluation criteria

Performance evaluation of every director, KMP, Senior Management Personnel and other employees shall be carried out based on detailed performance parameters. Usefulness and relevance of such performance parameters shall be evaluated on regular basis. The performance parameters / criteria include but not limited to the following:

- Integrity
- Qualifications, academic profile, experience and expertise
- Responsibilities
- Inquiring attitude, objectivity and independence
- Judgment
- Leadership qualities
- Professional and business standing
- Ability to take constructive stands when necessary
- Understanding of the Company's business and engagement level
- Understanding and commitment to duties and responsibilities
- Willingness to devote the time needed to prepare for and participate in deliberations
- Responsiveness (timeliness and quality)
- Approach to conflict, and whether the conflict is constructive and productive
- Achievement of set targets/ Key Result Areas (KRAs) (for KMP, Senior Management Personnel and other employees)

#### 3. Remuneration Policy

The Company has adopted the Remuneration Policy for its directors, KMP and other employees keeping in



view the following guidelines:

- The Remuneration Policy followed by the Company rewards employees based on the aforesaid performance evaluation criteria. Through this Policy, the Company endeavors to attract, retain, develop and motivate its highly skilled and dedicated workforce. The Company follows a compensation mix of fixed pay and performance based pay.
- The Remuneration Policy shall be simple, open and transparent.
- The level and composition of remuneration shall be reasonable and sufficient to attract, retain and motivate directors of the quality required to run the Company successfully.
- Relationship of remuneration to performance shall be clear and meets appropriate performance benchmarks.
- Remuneration to directors, KMP and senior management shall involve a balance between fixed and incentive pay reflecting short and longterm performance objectives appropriate to the working of the Company and its goals.
- 4. Remuneration to Managing Director, Whole-time/ Executive Director(s), KMP, Senior Management Personnel and other employees

### • Remuneration:

The Company follows a remuneration/compensation mix of fixed pay and performance based pay. The Managing Director, Wholetime / Executive Director(s), KMP and Senior Management Personnel shall be eligible for a monthly remuneration, allowances, performance bonus/ incentive, profit based remuneration, etc. as may be approved by the Board on the recommendation of the Committee. The breakup

of the pay scale and quantum of perquisites including employer's contribution to provident fund, pension scheme, medical expenses, club fees etc. shall be decided and approved by the Board on the recommendation of the Committee and approved by the shareholders and Central Government, if and to the extent required. Payment of managerial remuneration shall be pursuant to the provisions of Section 197 and all other applicable provisions of the Companies Act, 2013.

Remuneration payable to other employees shall be based on the performance evaluation criteria set out above

#### Remuneration to Non- Executive / Independent Director

#### Remuneration:

Non- Executive / Independent Directors may be paid managerial remuneration (including remuneration as a percentage to the net profits) pursuant to the provisions of Section 197 and all other applicable provisions of the Companies Act, 2013.

#### Sitting Fees:

The Non- Executive / Independent Directors may receive remuneration by way of fees for attending meetings of Board or Committee(s) thereof and in line with the applicable provisions of the Companies Act, 2013.

For and on behalf of the Board of Directors

sd/-

Vineet Jain Chairman

Delhi, May 4, 2023 (DIN: 00003962)



### Annexure B to the Board of Directors' Report

#### Corporate Social Responsibility (CSR) policy statement:

#### 1. Philosophy and Commitment

Even long before the Indian Parliament decided to enact Corporate Social Responsibility (CSR) as a mandatory obligation through the Companies Act, 2013 ('the Act') in the manner provided in the Companies (Corporate Social Responsibility Policy) Rules, 2014 ('CSR Rules') as amended from time to time, on companies meeting certain threshold criteria, the philosophy and commitment to CSR has historically been ingrained in the DNA of Entertainment Network (India) Limited (ENIL/ Company) throughout. The Times Group and ENIL have always been in the forefront of undertaking and supporting social causes on an entirely voluntary basis, be it education, social upliftment, or relief and rehabilitation in the aftermath of natural calamities, or the like. The Times Group, and ENIL consider CSR as their commitment to its stakeholders, including the society at large, to conduct business in an economically, socially and environmentally sustainable manner that is transparent and ethical. ENIL is committed to undertake CSR activities in accordance with the provisions of Section 135 and all other applicable provisions of the Companies Act, 2013 read with all the rules thereto, as amended from time to time ('the Act').

### 2. Objective

ENIL's CSR Policy aims to develop and implement a long-term vision and strategy for ENIL's CSR initiatives including formulating, relevant potential CSR activities, their timely and expeditious implementation and establishing an overview mechanism of the activities undertaken / to be undertaken, in synchronization with the various eligible activities prescribed under Schedule VII of the Act.

#### 3. Guiding Principles and Approach

The Times Group and the Company strongly believe that CSR is the process by which an organization thinks about and evolves its relationships with its various stakeholders for the common good of all and demonstrates its commitment in this regard by adoption of appropriate business processes and strategies. Thus, in the Company's view, CSR is not charity or mere donations.

On the other hand, the Company acknowledges that CSR to be a way of conducting business, by which corporate entities visibly contribute to the social good. Socially responsible companies do not limit themselves to using resources to engage in

activities that increase only their profits. They use CSR to integrate economic, environmental and social objectives with the company's operations and growth. Through this Policy, the Company expresses its deep faith in this philosophy.

As part of its CSR Program, the Company intends to promote initiatives, briefly stated, which:

- are sustainable and create a long term impact/ change;
- have specific and measurable goals in alignment with ENIL's philosophy; and
- address the most deserving causes and beneficiaries.
- are dynamic and responsive to the social environment and the company's business objectives.

#### 4. Composition of the CSR Committee

The CSR Committee shall consist of three or more directors, out of which at least one director shall be an independent director as per the requirement of Section 135 of the Act and the CSR Rules made thereunder.

### 5. Responsibilities of the CSR Committee

- Formulating and recommending to the Board of Directors ('Board') the CSR Policy;
- Recommending the amount of expenditure to be spent on the CSR activities to be undertaken by the Company;
- Monitoring the CSR Policy of the Company from time to time;
- Formulating and recommending to the Board, an Annual Action Plan in pursuance of its CSR Policy, which shall include the following, viz.:-
  - the list of CSR projects or programmes that are approved to be undertaken in areas or subjects specified in Schedule VII of the Act;
  - the manner of execution of such projects or programmes;
  - the modalities of utilisation of funds and implementation schedules for the Provided projects or programmes;
  - monitoring and reporting mechanism for the projects or programmes; and



- details of need and impact assessment, if any, for the projects undertaken by the company.
- Approving specific projects, either new or ongoing, in pursuance of the CSR Policy and the Annual Action Plan;
- Recommending to the Board any alteration in the Annual Action Plan approved by the Board along with reasonable justification;
- Monitoring, reviewing the progress of the CSR initiatives undertaken and reporting of the CSR activities to the Board from time to time;
- Satisfying the Board on the utilization of the funds disbursed for the purpose and in the manner approved by it;
- Reviewing and recommending to the Board, the Annual Report on CSR activities to be included in the Board's report;
- Reviewing and recommending to the Board, if and to the extent applicable, the need for impact assessment of the projects and appointment of impact assessment agency and the impact assessment report to be obtained by the Company from time to time;
- Undertaking such activities and carrying out such functions as may be provided under Section 135 of the Act and the rules issued thereunder.

### 6. CSR spend

In accordance with the provisions of Section 135 of the Act, the Company shall endeavour to spend, in every financial year, at least two per cent of the average net profit of the Company made during the three immediately preceding financial years on CSR activities, projects and programs as mentioned in the Schedule VII of the Act, as amended from time to time

If the Company fails to spend such amount, the Board shall, in its report specify the reasons for not spending the amount and, unless the unspent amount relates to any ongoing project, transfer such unspent amount to a Fund specified in Schedule VII, in accordance with the provisions of Section 135 of the Act. If the Company spends an amount in excess of the requirements provided under Section 135 of the Act, the Company may set off such excess amount against the requirement to spend, for such number of succeeding financial years and in such manner as per the provisions of Section 135 of the Act.

The Board shall satisfy that the funds so disbursed have been utilised for the purposes and in the manner as approved by it and the Chief Financial Officer or the person responsible for financial management shall certify to the effect.

#### 7. CSR activities

- CSR means the activities undertaken by the Company in pursuance of its statutory obligation laid down in Section 135 of the Act, in accordance with the provisions contained in the CSR Rules, as amended from time to time.
- The Board shall ensure that the CSR Activities that are undertaken by the Company will cover the areas / activities specified in Schedule VII of the Act, read with CSR Rules as amended from time to time. Schedule VII of the Act shall stand revised and updated from time to time in line with any amendments/ inclusions/ exclusions made by the Government from time to time.
- The CSR Activities will be carried out in a manner that the preference will be to undertake the CSR Activities in and around the local areas where the Company operates or has its presence.
- Based on the scope of activities set out in Schedule VII of the Act, the CSR Committee shall provide recommendations to the Board with respect to specific CSR Activities that may be undertaken by the Company.
- In case any of the CSR Activities to be undertaken are anticipated to be long term, then a detailed estimate on implementation schedule or milestones should be submitted by the CSR Committee to the Board.
- Based on the recommendations of the CSR Committee, the Board shall approve the following:
  - The specific CSR Activities that should be undertaken by the Company from time to time;
  - The amount that should deployed towards such CSR Activity;
  - Whether the CSR Activities will be undertaken directly by the Company or through an Implementing Agency or in collaboration with any other companies and record reasons for the same.

### 8. Implementation of the CSR

- The Board shall be responsible for implementing the mandate of the CSR Policy and shall ensure that the CSR Activities are undertaken by the Company itself or through one or more of the instrumentalities or modalities in accordance with the applicable provisions of Section 135 of the Act, read with the CSR Rules.
- In case of ongoing project, the Board of a Company shall monitor the implementation of the project with reference to the approved



timelines and year-wise allocation and shall be competent to make modifications, if any, for smooth implementation of the project within the overall permissible time period.

#### 9. Monitoring Process

- To ensure that the objectives of CSR Policy are being met in an efficient and effective manner, the utilisation of the amount disbursed towards CSR Activities shall be reported by the CSR Committee on an annual basis, in such manner as the Board may direct.
- In the event any of the CSR Activities are undertaken through an Implementing Agency, the CSR Committee shall obtain relevant information from the Implementing Agency and ensure that the progress on such CSR Activity is submitted to the Board on an annual basis, in such manner as the Board may direct.
- The CSR Committee shall be responsible for the process of Impact Assessment (IA) of the projects of the Company, if and to the extent applicable as per the Act and CSR Rules, including deciding the frequency/ manner of conducting IA, appointment of IA Agency and placing the IA Report to the Board for its noting and approval. The outcome of impact assessment and progress reports submitted, will be taken into consideration while engaging the implementation agencies for subsequent CSR projects and programmes and while finalizing the annual action plan for the subsequent year.
- Where the CSR amount spent results or resulted in creation or acquisition of capital asset, the Company shall confirm to the CSR Committee about the entity holding the capital asset in accordance with the CSR Rules.

### 10. Reporting/ Record Keeping & Disclosures

 The CSR Committee shall maintain proper minutes of all its meetings.

- The Board's report of the Company shall include an annual report on CSR, containing the particulars as may be prescribed from time to time under the Act and the CSR Rules.
- The Board will be responsible to ensure that:
  - The Board's report includes the annual report on CSR Activities of the Companyand sets out the requisite information in terms of the Act and CSR Rules;
  - The contents of the latest and updated version of the CSR Policy are included in the Board's report;
  - The contents of this Policy are also made available on the website of the Company in terms of the Act and CSR Rules.

#### 11. Amendment to the Policy

Amendments to the Policy, if any, shall be considered by the Board on the recommendation of the CSR Committee.

#### 12. Compliance with the Law

For all such matters as may not be specifically mentioned in this Policy, the Company shall comply with the applicable provisions of the Act, CSR Rules and the notifications, circulars, guidelines, etc. issued thereunder. Provisions contained in the Act, rules, regulations, notifications, circulars, guidelines, as applicable, shall prevail over anything contained in this Policy to the extent latter is contrary to the former. Words and expressions used in this Policy shall have the same meanings assigned to them in the Act and CSR Rules thereto.

The constitution, composition, quorum requirements, frequency of meetings, terms of reference, role, powers, rights, authority and obligations of the 'Corporate Social Responsibility Committee' shall always be in conformity with the provisions of the Act (including amendments thereof from time to time) and any amendments in the aforesaid Act, rules, etc. shall be deemed to form part of this CSR Policy.

#### For and on behalf of the Board of Directors

sd/-

#### N. Subramanian

Executive Director & Group CFO (DIN: 03083775)
Delhi

May 4, 2023

sd/

#### Vineet Jain

Chairman of the CSR Committee (DIN: 00003962) Delhi sd/-

#### Yatish Mehrishi

Manager & Chief Executive Officer (PAN: AEXPM1887N)
Mumbai



# Annual report on Corporate Social Responsibility (CSR) activities for the Financial Year 2022-23:

(Pursuant to the provisions of Section 135 of the Companies Act, 2013 read with the Companies (Corporate Social Responsibility) Rules, 2014)

1. Brief outline on Corporate Social Responsibility (CSR) Policy of the Company:

Entertainment Network (India) Limited ['ENIL'/ 'the Company'] considers CSR as its commitment to its stakeholders, including the society at large, to conduct business in an economically, socially and environmentally sustainable manner that is transparent and ethical. ENIL is committed to undertake CSR activities in accordance with the provisions of Section 135 and all other applicable provisions of the Companies Act, 2013 read with all the rules thereto, as amended from time to time ('the Act').

The Company's CSR Policy aims to develop and implement a long-term vision and strategy for ENIL's CSR initiatives including formulating relevant potential CSR activities, their timely and expeditious implementation and establishing an overview mechanism of the activities undertaken / to be undertaken, in synchronization with the various eligible activities prescribed under Schedule VII of the Act.

The CSR Policy is available on the Company's website at: <a href="www.enil.co.in/policies-and-code-of-conduct.php">www.enil.co.in/policies-and-code-of-conduct.php</a>

2. The Composition of the CSR Committee:

Sl. No.	Name of Director	Designation/ Nature of Directorship	Number of meetings of CSR Committee held during the year	Number of meetings of CSR Committee attended during the year	
1	Mr. Vineet Jain	Non-Executive Chairman	1	1	
2	Mr. Ravindra Kulkarni	Independent Non- Executive Director	1	1	
3	Mr. N. Subramanian	Executive Director & Group CFO (appointed with effect from January 31, 2023)	N.A.	N.A.	

3. Web-link where Composition of CSR Committee, CSR Policy and CSR projects approved by the Board are disclosed on the website of the Company:

Composition of Committee is available at: https://www.enil.co.in/board-of-directors.php

CSR Policy and project approved are available at: https://www.enil.co.in/policies-and-code-of-conduct.php

- 4. Impact Assessment of CSR projects: Not applicable
- 5. Details of the amount available for set off in pursuance of sub-rule (3) of rule 7 of the Companies (Corporate Social Responsibility Policy) Rules, 2014 and amount required for set off for the financial year, if any: No amount is available for set-off.

No. pro		Amount available for set-off from preceding financial years (in ₹)	Amount required to be set-off for the financial year, if any (in ₹)
1	N.A.	Nil	Nil

- 6. Average net profit of the company as per Section 135(5): Loss (₹ 2,554.59) lakhs.
- 7. a) Two percent of average net profit of the Company as per Section 135(5): Nil.
  - b) Surplus arising out of the CSR projects or programmes or activities of the previous financial years: Nil
  - c) Amount required to be set off for the financial year, if any: Nil
  - d) Total CSR obligation for the financial year (7a + 7b 7c) = Nil



8. a) CSR amount spent or unspent for the financial year:

Total Amount			Amount Unspent (₹ in lakhs	3)		
Spent for the Financial Year (₹ in lakhs)	Total Amount transferred to Unspent CSR Account as per Section 135(6)		Amount transferred to any fund specified under Schedule VII as per second proviso to Section 135(5)			
(Circulation)	Amount	Date of transfer	Name of the Fund	Amount	Date of transfer	
Nil			Not Applicable			

b) Details of CSR amount spent against ongoing projects for the financial year:

1	2	3	4	5	6	7	8	9	10	11
Sl. No.	Name of the Project	Item from the list of activities in Schedule VII to the Act	Local area (Yes/ No)	Location of the project	Project duration	Amount allocated for the project (in ₹)	Amount spent in the current financial Year (in ₹)	Amount trans- ferred to Unspent CSR Account for the project as per Section 135(6) (in ₹)	Mode of Implementation - Direct (Yes/No)	Mode of Implementa- tion - Through Implementing Agency
Not Applicable						licable				

c) Details of CSR amount spent against other than ongoing projects for the financial year: Nil

1	2	3	4	5	6	7	8
Sl. No.	Name of the Project	Item from the list of activities in schedule VII to the Act	Local area (Yes/ No)	Location of the project State & District	Amount spent for the project (₹ in lakhs.)*	Mode of implementation - Direct (Yes/No)	Mode of implementation - Through implementing agency
1	N.A.	N.A.	N.A.	N.A.	Nil	N.A.	N.A.
	TOTAL				Nil	-	

- d) Amount spent in Administrative Overheads: Nil
- e) Amount spent on Impact Assessment, if applicable: Not Applicable
- f) Total amount spent for the Financial Year (8b+8c+8d+8e) = Nil
- g) Excess amount for set off, if any: Nil

Sl. No.	Particular	Amount (₹ In lakhs)
(i)	Two percent of average net profit of the company as per Section 135(5)	Nil
(ii)	Total amount spent for the Financial Year	Nil
(iii)	Excess amount spent for the financial year [(ii)-(i)]	Nil
(iv)	Surplus arising out of the CSR projects or programmes or activities of the previous financial years, if any	Nil
(v)	Amount available for set off in succeeding financial years [(iii)-(iv)]	Nil

9. a) Details of Unspent CSR amount for the preceding three financial years:

Sl. No.	Preceding Financial Year	Amount transferred to	Amount spent in the	Amount transferred to any fund specified under Schedule e VII as per Section 135(6), if any			Amount remaining to	
		Unspent CSR Account under Section 135 (6) (in ₹ lakhs)	reporting Financial Year (in ₹ lakhs)	Name of the Fund	Amount (in ₹ lakhs)	Date of transfer	be spent in succeeding financial years (in ₹ lakhs)	
				Not Applicable				

b) Details of CSR amount spent in the financial year for ongoing projects of the preceding financial year(s):

1	2	3	4	5	6	7	8	9
Sl. No.	Project ID	Name of the Project	Financial Year in which the project was commenced	Project duration	Total amount allocated for the project (in ₹ lakhs)	Amount spent on the project in the reporting Financial Year (in ₹ lakhs)	Cumulative amount spent at the end of reporting Financial Year (in ₹ lakhs)	Status of the project - Completed / Ongoing
				No	t Applicable			



- 10. In case of creation or acquisition of capital asset, furnish the details relating to the asset so created or acquired through CSR spent in the financial year: Nil
- **11.** Specify the reason(s), if the company has failed to spend two per cent of the average net profit as per Section 135(5): Not applicable.

CSR Committee confirms that the implementation and monitoring of CSR Policy is in compliance with CSR Objectives and Policy of the Company.

#### For and on behalf of the Board of Directors

sd/-

#### N. Subramanian

Executive Director & Group CFO (DIN: 03083775)
Delhi

May 4, 2023

sd/-

#### Vineet Jain

Chairman of the CSR Committee (DIN: 00003962) Delhi sd/-

#### Yatish Mehrishi

Manager & Chief Executive Officer (PAN: AEXPM1887N)
Mumbai



### Annexure C -1 to the Board of Directors' Report

#### FORM NO. MR-3

#### SECRETARIAL AUDIT REPORT

For the Financial year ended 31st March 2023

[Pursuant to Section 204(1) of the Companies Act, 2013 and Rule No. 9 of the Companies (Appointment and Remuneration of Managerial Personnel) Rules, 2014]

To,

The Members,

#### Entertainment Network (India) Limited,

CIN: L92140MH1999PLC120516,

4th Floor, Matulya Centre, A-Wing, S. B. Marg,

Lower Parel (W), Mumbai- 400013.

We have conducted the secretarial audit of the compliance of applicable statutory provisions and the adherence to good corporate practices by **Entertainment Network** (India) Limited (hereinafter called "the Company"). Secretarial Audit was conducted in a manner that provided us a reasonable basis for evaluating the corporate conducts/ statutory compliances and expressing our opinion thereon.

Based on our verification of the Company's books, papers, minute books, forms and returns filed and other records maintained by the Company and also the information provided by the Company, its officers, agents and authorized representatives during the conduct of secretarial audit, we hereby report that in our opinion, the Company has, during the audit period covering the financial year ended on 31st March 2023 ("the Audit Period") generally complied with the statutory provisions listed hereunder and also that the Company has proper Board-processes and compliance-mechanism in place to the extent, in the manner and subject to the reporting made hereinafter:

We have examined the books, papers, minute books, forms and returns filed and other records maintained by the Company for the financial year ended on 31st March 2023, according to the provisions of:

- (i) The Companies Act, 2013 ("the Act") and the rules made thereunder;
- (ii) The Securities Contracts (Regulation) Act, 1956 ("SCRA") and the rules made thereunder;
- (iii) The Depositories Act, 1996 and the Regulations and Bye-laws framed thereunder;
- (iv) Foreign Exchange Management Act, 1999 and the rules and regulations made thereunder to the extent of Foreign Direct Investment, Overseas Direct Investment and External Commercial Borrowings;

- (v) The following Regulations and Guidelines prescribed under the Securities and Exchange Board of India Act, 1992 ("SEBI Act"):-
  - (a) The Securities and Exchange Board of India (Substantial Acquisition of Shares and Takeovers) Regulations, 2011;
  - (b) The Securities and Exchange Board of India (Prohibition of Insider Trading) Regulations, 2015;
  - (c) The Securities and Exchange Board of India (Issue of Capital and Disclosure Requirements) Regulations, 2018 (Not Applicable to the Company during the Audit Period);
  - (d) The Securities and Exchange Board of India (Share Based Employee Benefits and Sweat Equity) Regulations, 2021; (Not applicable to the Company during the Audit period);
  - (e) The Securities and Exchange Board of India (Issue and Listing of Non-Convertible Securities) Regulations, 2021(Not Applicable to the Company during the Audit Period);
  - (f) The Securities and Exchange Board of India (Registrars to an Issue and Share Transfer Agents) Regulations, 1993 regarding the Act and dealing with the client(Not Applicable to the Company during the Audit Period);
  - (g) The Securities and Exchange Board of India (Delisting of Equity Shares) Regulations, 2021 (Not Applicable to the Company during the Audit Period); and
  - (h) The Securities and Exchange Board of India (Buyback of Securities) Regulations, 2018 (Not Applicable to the Company during the Audit Period).



- (vi) And the following industry specific laws, code, agreement for broadcasting industry, as informed and certified by the Management of the Company:
  - (a) The Indian Telegraph Act, 1885;
  - (b) The Indian Wireless Telegraphy Act, 1933;
  - (c) The PrasarBharati (Broadcasting Corporation of India) Act, 1990;
  - (d) The Telecom Regulatory Authority Act, 1997;
  - (e) GOPA (Grant of Permission Agreement);
  - (f) The Code for Commercial Broadcasting.

We have also examined compliance with the applicable clauses of the following:

- Secretarial Standards issued by The Institute of Company Secretaries of India;
- (ii) The Securities and Exchange Board of India (Listing Obligations and Disclosure Requirements) Regulations, 2015

During the period under review, the Company has complied with the provisions of the Act, Rules, Regulations, Guidelines, Standards, etc. mentioned above.

We further report that the Board of Directors of the Company is duly constituted with proper balance of Executive Directors, Non-Executive Directors and Independent Directors. Mr. Prashant Panday resigned as the Managing Director with effect from 31st January 2023 and Mr. Yatish Mehrishi was appointed as the Chief Executive Officer with effect from 1st November 2022.

Adequate notice is given to all directors to schedule the Board Meetings, Committee Meetings, agenda and detailed notes on agenda were sent at least seven days in advance and a system exists for seeking and obtaining further information and clarifications on the agenda items before the meeting and for meaningful participation at the meeting.

As per the minutes of the meetings duly recorded and signed by the Chairman, the decisions of the Board were carried through with requisite majority and no dissenting views have been recorded.

We further report that there are adequate systems and processes in the Company commensurate with the size and operations of the Company to monitor and ensure compliance with applicable laws, rules, regulations and guidelines.

We further report that during the Audit Period, there were no instances of:

- (i) Public/Rights/Preferential issue of shares / debentures/ sweat equity;
- (ii) Redemption / buy-back of securities;
- (iii) Merger /amalgamation /reconstruction, etc;
- (iv) Foreign technical collaborations.

For **Hemanshu Kapadia & Associates** Practicing Company Secretaries

sd/-

#### Hemanshu Kapadia

Proprietor C.P. No.: 2285

Membership No.: F3477 UDIN: F003477E000214666

PR No: 1620/2021

Place: Chicago, USA Date: 30<sup>th</sup> April 2023



### ANNEXURE C-2 TO THE BOARD OF DIRECTORS' REPORT

### SECRETARIAL COMPLIANCE REPORT

of Entertainment Network (India) Limited for the year ended 31st March, 2023

I, Hemanshu Kapadia, Proprietor of **Hemanshu Kapadia & Associates** Practicing Company Secretaries, having office at Office No. 12, 14<sup>th</sup> Floor, Navjivan Commercial Co-op Soc. Ltd. Building No.3, Lamington Road, Mumbai, Maharashtra 400008, have examined:

- a. all the documents and records made available to me and explanation provided by ENTERTAINMENT NETWORK (INDIA) LIMITED ("the listed entity"),
- b. the filings/ submissions made by the listed entity to the stock exchanges,
- c. website of the listed entity,
- d. any other document/ filing, as may be relevant, which has been relied upon to make this certification, for the year ended 31st March, 2023 ("Review Period") in respect of compliance with the provisions of:
  - (a) the Securities and Exchange Board of India Act, 1992 ("SEBI Act") and the Regulations, circulars, guidelines issued thereunder; and
  - (b) the Securities Contracts (Regulation) Act, 1956 ("SCRA"), rules made thereunder and the Regulations, circulars, guidelines issued thereunder by the Securities and Exchange Board of India ("SEBI");

The specific Regulations, whose provisions and the circulars/ guidelines issued thereunder, have been examined, include:-

- (a) Securities and Exchange Board of India (Listing Obligations and Disclosure Requirements) Regulations, 2015;
- (b) Securities and Exchange Board of India (Issue of Capital and Disclosure Requirements) Regulations, 2018; (Not Applicable to the Company during the Audit Period);
- (c) Securities and Exchange Board of India (Substantial Acquisition of Shares and Takeovers) Regulations, 2011;
- (d) Securities and Exchange Board of India (Buyback of Securities) Regulations, 2018; (Not Applicable to the Company during the Audit Period);
- (e) Securities and Exchange Board of India (Share Based Employee Benefits and Sweat Equity) Regulations, 2021; (Not Applicable to the Company during the Audit Period);
- (f) Securities and Exchange Board of India(Issue and Listing of Non-Convertible Securities) Regulations, 2021; (Not Applicable to the Company during the Audit Period);
- (g) Securities and Exchange Board of India (Prohibition of Insider Trading) Regulations, 2015 and circulars/ guidelines issued thereunder;

I hereby report that, during the Review Period the compliance status of the listed entity is appended as below:

Sr. No.	Particulars	Compliance Status (Yes/No/ NA)	Observations / Remarks by PCS*
1.	Secretarial Standards: The compliances of the listed entity are in accordance with the applicable Secretarial Standards (SS) issued by the Institute of Company Secretaries India (ICSI), as notified by the Central Government under section 118(10) of the Companies Act, 2013 and mandatorily applicable.	Yes	
2.	<ul> <li>Adoption and timely updation of the Policies:</li> <li>All applicable policies under SEBI Regulations are adopted with the approval of board of directors of the listed entities</li> <li>All the policies are in conformity with SEBI Regulations and have been reviewed &amp; updated on time, as per the regulations/ circulars/ guidelines issued by SEBI</li> </ul>	<ul><li>Yes</li><li>Yes</li></ul>	



Sr. No.	Particulars	Compliance Status (Yes/No/ NA)	Observations / Remarks by PCS*
3.	<ul> <li>Maintenance and disclosures on Website:</li> <li>The Listed entity is maintaining a functional website</li> <li>Timely dissemination of the documents/ information under a separate section on the website</li> <li>Web-links provided in annual corporate governance reports under Regulation 27(2) are accurate and specific which re- directs to the relevant document(s)/ section of the website</li> </ul>	<ul><li>Yes</li><li>Yes</li><li>Yes</li></ul>	
4.	Disqualification of Director:  None of the Director(s) of the Company is/are disqualified under Section 164 of Companies Act, 2013 as confirmed by the listed entity.	Yes	
5.	Details related to Subsidiaries of listed entities have been examined w.r.t.:  (a) Identification of material subsidiary companies  (b) Disclosure requirement of material as well as other subsidiaries	(a) Yes (b) Yes	The Company had identified that it does not have any material subsidiary during the review period
6.	Preservation of Documents: The listed entity is preserving and maintaining records as prescribed under SEBI Regulations and disposal of records as per Policy of Preservation of Documents and Archival policy prescribed under SEBI LODR Regulations, 2015.	Yes	
7.	Performance Evaluation: The listed entity has conducted performance evaluation of the Board, Independent Directors and the Committees at the start of every financial year/during the financial year as prescribed in SEBI Regulations.	Yes	
8.	Related Party Transactions:  (a) The listed entity has obtained prior approval of Audit Committee for all related party transactions; or  (b) The listed entity has provided detailed reasons along with confirmation whether the transactions were subsequently approved/ratified/rejected by the Audit Committee, in case no prior approval has been obtained.	(a) Yes (b) N.A.	The listed entity has obtained prior approval of Audit Committee for all related party transactions
9.	Disclosure of events or information:  The listed entity has provided all the required disclosure(s) under Regulation 30 along with Schedule III of SEBI LODR Regulations, 2015 within the time limits prescribed thereunder	Yes	
10.	Prohibition of Insider Trading: The listed entity is in compliance with Regulation 3(5) & 3(6) SEBI (Prohibition of Insider Trading) Regulations, 2015.	Yes	
11.	Actions taken by SEBI or Stock Exchange(s), if any: No action(s) has been taken against the listed entity/ its promoters/ directors/ subsidiaries either by SEBI or by Stock Exchanges (including under the Standard Operating Procedures issued by SEBI through various circulars) under SEBI Regulations and circulars/ guidelines issued thereunder except as provided under separate paragraph herein (**).	Yes	
12.	Additional Non-compliances, if any: No additional non-compliance observed for any SEBI regulation/circular/guidance note etc.	Yes	



Compliances related to resignation of statutory auditors from listed entities and their material subsidiaries as per SEBI Circular CIR/CFD/CMD1/114/2019 dated 18th October, 2019:

Sr. No.	Pai	rticulars	-	liance Status s/No/ NA)	Observations / Remarks by PCS*			
1.	Со	mpliances with the following conditions while appointing/	/re-appointing an auditor					
	i.	If the auditor has resigned within 45 days from the end of a quarter of a financial year, the auditor before such resignation, has issued the limited review/ audit report for such quarter; or	i.	N.A.	During the review period the auditor has not resigned.			
	ii.	If the auditor has resigned after 45 days from the end of a quarter of a financial year, the auditor before such resignation, has issued the limited review/ audit report for such quarter as well as the next quarter; or	ii.	N.A.				
	iii.			N.A.				
2.	Otl	her conditions relating to resignation of statutory auditor						
	i.	Reporting of concerns by Auditor with respect to the listed entity/its material subsidiary to the Audit Committee:	i.	. N.A.	During the review period the auditor has not resigned.			
		a. In case of any concern with the management of the listed entity/material subsidiary such as non-availability of information / non-cooperation by the management which has hampered the audit process, the auditor has approached the Chairman of the Audit Committee of the listed entity and the Audit Committee shall receive such concern directly and immediately without specifically waiting for the quarterly Audit Committee meetings.						
		b. In case the auditor proposes to resign, all concerns with respect to the proposed resignation, along with relevant documents has been brought to the notice of the Audit Committee. In cases where the proposed resignation is due to non-receipt of information / explanation from the company, the auditor has informed the Audit Committee the details of information / explanation sought and not provided by the management, as applicable.						
		c. The Audit Committee / Board of Directors, as the case may be, deliberated on the matter on receipt of such information from the auditor relating to the proposal to resign as mentioned above and communicate its views to the management and the auditor.						
	ii.	Disclaimer in case of non-receipt of information:						
	The auditor has provided an appropriate disclaimer in its audit report, which is in accordance with the Standards of Auditing as specified by ICAI / NFRA, in case where the listed entity/ its material subsidiary has not provided information as required by the auditor.		ii.	N.A.				



Sr.	Particulars	Compliance Status	Observations /		
No.		(Yes/No/ NA)	Remarks by PCS*		
3.	The listed entity / its material subsidiary has obtained information from the Auditor upon resignation, in the format as specified in Annexure- A in SEBI Circular CIR/ CFD/CMD1/114/2019 dated 18th October, 2019.	N.A.	During the review period the auditor has not resigned.		

<sup>\*</sup>Observations /Remarks by PCS are mandatory if the Compliance status is provided as 'No' or 'NA

(a) (\*\*) The listed entity has complied with the provisions of the above Regulations and circulars/ guidelines issued thereunder, except in respect of matters specified below:

1	2	3	4	5	6	7	8	9	10	11
Sl. No.	Compliance Requirement (Regulations/ circulars/ guidelines including specific clause)	Regu- lation/ Circular No	Devia- tions	Action Taken by	Type of Action	Details of Violation	Fine Amount	Observations/ Remarks of the Practicing Compa- ny Secretary	Man- agement Response	Remarks
						NIL				

(b) The listed entity has taken the following actions to comply with the observations made in previous reports:

1	2	3	4	5	6	7	8	9	10	11
Sl. No.	Compliance Requirement (Regulations/ circulars/ guidelines including specific clause)	Regu- lation/ Circular No	Devia- tions	Action Taken by	Type of Action	Details of Violation	Fine Amount	Observations/ Remarks of the Practicing Compa- ny Secretary	Man- agement Response	Remarks
						NIL				

For Hemanshu Kapadia & Associates

**Practicing Company Secretaries** 

sd/-

Hemanshu Kapadia

Proprietor C.P. No.: 2285

Membership No.: F3477 UDIN: F003477E000214754

PR No: 1620/2021

Place: Chicago, USA Date: 30<sup>th</sup> April 2023



## Annexure D to the Board of Directors' Report

Disclosures pertaining to remuneration and other details as required under Section 197 of the Act read with Rule 5(1) of the Companies (Appointment and Remuneration of Managerial Personnel) Rules, 2014

1. The ratio of the remuneration of each director to the median remuneration of the employees of the company for the financial year and the percentage increase in remuneration of each Director, Chief Financial Officer, Chief Executive Officer, Company Secretary in the financial year 2022-2023:

#### Details for the financial year 2022-2023:

Sr. No	Name of the director/ KMP	Ratio of remuneration of each director to median remuneration of employee	% increase in remuneration*	
1	Mr. Vineet Jain- Chairman	_	_	
2	Mr. N. Kumar- Independent Director	3.61	30.43	
3	Mr. Ravindra Kulkarni- Independent Director \$	3.64	57.09	
4	Mr. Richard Saldanha- Independent Director	3.61	30.43	
5	Ms. Sukanya Kripalu- Independent Director	3.61	30.43	
6	Mr. Prashant Panday- Managing Director & CEO *	64.94	25.50	
7	Mr. N. Subramanian - Executive Director & Group CFO	67.37	10.77	
8	Mr. Yatish Mehrishi- Chief Executive Officer #	Not applicable	Not applicable	
9	Mr. Mehul Shah- EVP - Compliance & Company Secretary	Not applicable	15.24	

<sup>\$</sup> The sitting fees and remuneration/commission were paid/payable to Khaitan & Co., in which Mr. Ravindra Kulkarni is a partner.

- 2. The percentage increase in the median remuneration of employees in the financial year 2022-23 was 25%.
- 3. The number of permanent employees on the rolls of the Company as on March 31, 2023, was 1005.
- 4. The average percentage increase in the salaries of employees other than the managerial personnel in the financial year 2022-23 was 22%. An increase in remuneration is guided by the Company's Nomination & Remuneration policy.
- 5. It is hereby affirmed that the remuneration is as per the remuneration policy of the Company.

For and on behalf of the Board of Directors

sd/-

Vineet Jain Chairman

Delhi, May 4, 2023 (DIN: 00003962)

<sup>\*</sup> Mr. Panday resigned from the Board with effect from January 31, 2023. His remuneration for FY23 includes retirement benefits, therefore his managerial remuneration for FY23 is not comparable with that of FY22.

<sup>#</sup> Mr. Yatish Mehrishi was appointed as the Chief Executive Officer and Key Managerial Personnel effective from November 1, 2022.



### Annexure E to the Board of Directors' Report

### Business Responsibility & Sustainability Report ('BRSR')

#### **SECTION A - GENERAL DISCLOSURES**

#### I. Details of the listed entity

- 1. Corporate Identity Number (CIN) of the listed entity: L92140MH1999PLC120516
- 2. Name of the listed entity: Entertainment Network (India) Limited
- 3. Year of incorporation: June 24, 1999
- 4. Registered office address: 4th Floor, A-Wing, Matulya Centre, Senapati Bapat Marg, Lower Parel (West), Mumbai 400 013.
- Corporate address: 14<sup>th</sup> Floor, Trade World, D wing, Kamala Mills Compound, Senapati Bapat Marg, Lower Parel (West), Mumbai 400 013.
- 6. E-mail: enil.investors@timesgroup.com
- 7. Telephone: 022 6753 6983
- 8. Website: www.enil.co.in
- 9. Financial year for which reporting is being done: April 1, 2022 to March 31, 2023
- 10. Name of the Stock Exchange(s) where shares are listed: BSE Limited (BSE) and National Stock Exchange of India Limited (NSE)
- 11. Paid-up Capital: ₹ 4,767 lakhs
- 12. Name and contact details (telephone, email address) of the person who may be contacted in case of any queries on the BRSR: Mr. N. Subramanian *Executive Director & Group CFO* (DIN:03083775), Contact 022-67536983, e-mail address: <a href="mailto:enil.investors@timesgroup.com">enil.investors@timesgroup.com</a>
- 13. Reporting boundary: Are the disclosures under this report made on a standalone basis (i.e. only for the entity) or on a consolidated basis (i.e. for the entity and all the entities which form a part of its consolidated financial statements, taken together). Disclosures made under this Business Responsibility & Sustainability Report are on a standalone basis.

#### II. Products/services

14. Details of business activities (accounting for 90% of the turnover):

S. No.	Description of Main Activity	Description of Business Activity	% of Turnover of the entity
1	Private FM Radio Broadcasting	Private FM Radio Broadcasting	68%
2	Media Solutions	Media Solutions	32%

15. Products/Services sold by the entity (accounting for 90% of the entity's Turnover):

S. No.	Product/Service	NIC Code	% of total Turnover contributed
1	Private FM Radio Broadcasting	60100: Radio Broadcasting	68%
2	Media Solutions	73100: Advertising	32%



#### III. Operations

16. Number of locations where plants and/or operations/offices of the entity are situated:

Location	Number of Plants	Number of Offices	Total		
National	Not Applicable	73 radio stations (63 locations)	73 radio stations (63 locations)		
International *	Not Applicable	Nil	Nil		

<sup>\*</sup> The Company has set up two US based entities, i.e., Entertainment Network, INC - wholly owned subsidiary of the Company, and Entertainment Network, LLC - wholly owned subsidiary of Entertainment Network, INC. The Company has acquired 49% equity of Global Entertainment Network Limited, in Doha, Qatar. Mirchi Bahrain WLL based in the Kingdom of Bahrain, a 100% subsidiary of the Company - became a wholly owned subsidiary of the Company in April 2021.

### 17. Markets served by the entity:

(a) Number of locations:

Locations	Number
National (No. of States)	17 States and 5 Union Territories
International (No. of Countries)	5

- (b) What is the contribution of exports as a percentage of the total turnover of the entity? 2.53%
- (c) A brief on types of customers: The Company caters to the general public, offering a wide variety of content to entertain and engage listeners of all age groups and backgrounds. It also attracts advertisers and marketers who seek to reach a targeted audience through radio commercials and sponsorships and other media solutions.

### IV. Employees

- 18. Details as at the end of Financial Year:
  - (a) Employees and workers (including differently abled): The entire work force of the Company is categorized as 'Employees' and none as 'Workers'.

S.	Particulars	Total (A)		ale	Female	
No.			No(B)	%(B/A)	No(C)	%(C/A)
Emp	oloyees					
1	Permanent (D)	1005	671	66.77%	334	33.23%
2	Other than Permanent (E)	24	13	54.17%	11	45.83%
3	Total employees (D + E)	1029	684	66.47%	345	33.53%
Wor	kers					
1	Permanent (F)					
2	Other than Permanent (G)	Not A	Applicable			
3	Total Workers (F + G)					

(b) Differently abled Employees and workers: Nil (None of the employees has disclosed disabilities).

S.	Particulars	ticulars Total (A)		ale	Female	
No.			No(B)	%(B/A)	No(C)	%(C/A)
Diffe	erently Abled Employees					
1	Permanent (D)					
2	Other than Permanent (E)	Nil				
3	Total differently abled employees (D + E)	TVIC				



S.	Particulars	iculars Total (A)		Male		Female	
No.			No(B)	%(B/A)	No(C)	%(C/A)	
Diff	erently Abled Workers						
1	Permanent (F)						
2	Other than Permanent (G)	Not Appli	cable				
3	Total Workers (F + G)						

### 19. Participation/Inclusion/Representation of women:

Particulars	Total (A)	No. and percentage of Fem					
	No (B)						
Board of Directors	6	1	16.67%				
Key Management Personnel (KMP)*	2	0	0				

<sup>\*</sup> Including one Executive Director & KMP. To avoid duplication, the same is not included for KMP count.

### 20. Turnover rate for permanent employees and workers. (Disclose trends for the past 3 years):

	F	Y 2022-23	3	ı	FY 2021-22			FY 2020-21		
	Male	Female	Total	Male	Female	Total	Male	Female	Total	
Permanent Employees	30.0%	35.2%	31.7%	30.3%	41.2%	33.7%	30.4%	40.3%	33.5%	
Permanent Workers					Nil					

### V. Holding, Subsidiary and Associate Companies (including joint ventures)

21. (a) Names of holding / subsidiary / associate companies / joint ventures.

S. No.	Name of the holding / subsidiary / associate companies / joint ventures (A)	Indicate whether holding/ Subsidiary/ Associate/ Joint Venture	% of shares held by listed entity	Does the entity indicated at column A, participate in the Business Responsibility initiatives of the listed entity? (Yes/No)
1	Alternate Brand Solutions (India) Limited (ABSL)	Subsidiary	100%	No
2	Entertainment Network, INC (EN, INC)	Subsidiary	100%	No
3	Entertainment Network, LLC (EN, LLC) (100% Subsidiary of EN, INC)	Step-down Subsidiary	N.A.	No
4	Global Entertainment Network Limited (GENL)	Subsidiary	49%	No
5	Mirchi Bahrain WLL	Subsidiary	100%	No

#### VI. CSR Details

22. (i) Whether CSR is applicable as per section 135 of Companies Act, 2013: (Yes/No) - Yes

(ii) Turnover (in ₹): ₹ 41,838.25 lakhs (for FY 2023)

(iii) Net worth (in ₹): ₹ 74,733.26 lakhs (as on March 31, 2023)



### VII. Transparency and Disclosures Compliances

23. Complaints/Grievances on any of the principles (Principles 1 to 9) under the National Guidelines on Responsible Business Conduct:

Stakeholder	Grievance Redressal	F	Y 2022-2023		F	Y 2021-2022	
group from whom complaint is received	Mechanism in Place (Yes/No) (If Yes, then provide web-link for grievance redress policy)	Number of complaints filed during the year	Number of complaints pending resolution at close of the year	Remarks	Number of complaints filed during the year	Number of complaints pending resolution at close of the year	Remarks
Communities	https://www.enil. co.in/policies-and- code-of-conduct.php				::1		
Investors (other than shareholders)	https://www.enil. co.in/policies-and- code-of-conduct.php						
Shareholders	https://www.enil. co.in/policies-and- code-of-conduct.php	24	0	-	45	0	_
	and <pre>https://www.enil. co.in/general-</pre>						
	information.php						
Employees and workers	https://www.enil. co.in/policies-and- code-of-conduct.php	1	0	_	2	0	_
Customers	https://www.enil. co.in/policies-and- code-of-conduct.php						
Value Chain Partners	https://www.enil. co.in/policies-and- code-of-conduct.php			N	lil		
Other (please specify)							

24. Overview of the entity's material responsible business conduct issues. Please indicate material responsible business conduct and sustainability issues pertaining to environmental and social matters that present a risk or an opportunity to your business, rationale for identifying the same, approach to adapt or mitigate the risk alongwith its financial implications, as per the following format.

S. No.	Material issue identified	Indicate whether risk or opportunity (R/O)	Rationale for identifying the risk/ opportunity	In case of risk, approach to adapt or mitigate	Financial implications of the risk or opportunity (Indicate positive or negative implications)
1	Governance and compliances	Opportunity	Compliances with the relevant rules and regulations, resulting in the transparency	_	Positive: Ethical and transparent entity, enhanced brand reputation
2	Employees empowerment	Opportunity	Facilitating a positive non- hierarchy driven approach enables attracting and retaining talent	-	Positive
3	Digitization	Opportunity	Digitization has changed the industry by altering the way of revenue streams	_	Positive
4	Economic performance	Risk	Increased competition in the industry and competing industry, and change in consumer lifestyle and preference	Maintain market leadership and provide other media solutions	Positive



S. No.	Material issue identified	Indicate whether risk or opportunity (R/O)	Rationale for identifying the risk/opportunity	In case of risk, approach to adapt or mitigate	Financial implications of the risk or opportunity (Indicate positive or negative implications)
5	Reputational Risk/ Negative Publicity	Risk	Any negative comments in negative light in media may impact the brand and reputation of the Company	The team reviews any negative comments in the media and provides responses. Proactive management of relationships / response systems across media	Negative

#### SECTION B- MANAGEMENT AND PROCESS DISCLOSURES

This section is aimed at helping businesses demonstrate the structures, policies and processes put in place towards adopting the National Guidelines on Responsible Business Conduct ('NGRBC') Principles and Core Elements.

- **Principle 1:** Businesses should conduct and govern themselves with integrity, and in a manner that is Ethical, Transparent and Accountable. (P1)
- Principle 2: Businesses should provide goods and services in a manner that is sustainable and safe. (P2)
- **Principle 3:** Businesses should respect and promote the well-being of all employees, including those in their value chains. (P3)
- Principle 4: Businesses should respect the interests of and be responsive to all its stakeholders. (P4)
- Principle 5: Businesses should respect and promote human rights. (P5)
- Principle 6: Businesses should respect and make efforts to protect and restore the environment. (P6)
- **Principle 7:** Businesses when engaging in influencing public and regulatory policy should do so in a manner that is responsible and transparent. (P7)
- Principle 8: Businesses should promote inclusive growth and equitable development. (P8)
- Principle 9: Businesses should engage with and provide value to their consumers in a responsible manner. (P9)

Dis	closi	ure Questions	Ρ	Р	Р	Р	Р	Ρ	Р	Ρ	Р
			1	2	3	4	5	6	7	8	9
Pol	licy a	nd management process									
1.	<b>(</b> a)	Whether your entity's policy/policies cover each principle and its core elements of the NGRBCs. (Yes/No)	Yes	Yes	Yes	Yes	Yes	Yes	Yes	Yes	Yes
	<b>(</b> b)	Has the policy been approved by the Board? (Yes/No)	Yes	Yes	Yes	Yes	Yes	Yes	Yes	Yes	Yes
	<b>(</b> c)	Web Link of the Policies, if available (All the policies required to be hosted on the website are available on the mentioned link. Internal policies applicable to the employees of the Company are hosted on the intranet accessible to the employees)	<u>cod</u>						olic	ies-a	and-
2.	Wh	ether the entity has translated the policy into procedures. (Yes / No)	Yes	Yes	Yes	Yes	Yes	Yes	Yes	Yes	Yes
3.	Do	the enlisted policies extend to your value chain partners? (Yes/No)	Yes	Yes	Yes	Yes	Yes	Yes	Yes	Yes	Yes



Dis	closure Questions	Р	Р	Р	Р	Р	Р	Р	Р	Р
		1	2	3	4	5	6	7	8	9
4.	Name of the national and international codes/certifications/labels/ standards (e.g., Forest Stewardship Council, Fairtrade, Rainforest Alliance, Trustea) standards (e.g., SA 8000, OHSAS, ISO, BIS) adopted by your entity and mapped to each principle.	regu Secu	latic ıritie I), C	ns/ s an omp	prov d Ex	ision char	s as ige E	pres Boar	cribe d of	ed by
5.	Specific commitments, goals and targets set by the entity with defined timelines, if any.	and	ad	here	to		th			mply
6.	Performance of the entity against the specific commitments, goals and targets along-with reasons in case the same are not met.					_				

#### Governance, leadership and oversight

7. Statement by director responsible for the business responsibility report, highlighting ESG related challenges, targets and achievements.

"The core of our mission is to make sustainable living commonplace. We believe that sustainability and profitability are intrinsically linked.

The Board of Directors and Management assume responsibility for overseeing and guiding our ESG Strategy's performance and implementation, including monitoring and reporting on our progress thereto, while ensuring alignment with our corporate purpose. Acknowledging that sustainability is an ongoing journey, our Board of Directors remains unwavering in its determination to continually enhance our sustainability performance."

- N. Subramanian Executive Director & Group CFO (DIN: 03083775)
- 8. Details of the highest authority responsible for implementation and oversight of the Business Responsibility policy (ies): Board of Directors and Executive Director are responsible for implementation and oversight of the Business Responsibility policy.
- 9. Does the entity have a specified Committee of the Board/ Director responsible for decision making on sustainability related issues? (Yes / No). If yes, provide details. Mr. N. Subramanian Executive Director & Group CFO is responsible for decision making on sustainability related issues.
- 10. Details of Review of NGRBCs by the Company: Indicate whether review was undertaken by Director / Committee of the Board/ Any other Committee

Subject for Review		Indicate whether review was undertaken by Director / Committee of the Board/ Any other Committee								Frequency (Annually/ Half yearly/ Quarterly/ Any other – please specify)								
	Р	Р	Р	Р	Р	Р	Р	Р	Р	P P P P P					P P	Р		
	_1_	2	3	4	_5	6	7	_8_	9	1	2	3	4	5	6	7	8	9
Performance against above policies and follow up action				ctor updat		oup C	CFO -	- thrc	ough	Annually								
Compliance with statutory requirements of relevance to the principles, and, rectification of any non-compliances				ector updat		oup C	FO -	- thrc	ough	Quarterly								



		1	2	3	4	5	6	7	8	9
11.	Has the entity carried out independent assessment/ evaluation of the	Relev	ant	polic	ies	and	code	s h	nave	been
	working of its policies by an external agency? (Yes/No). If yes, provide	appro	oved	by th	е Во	ard of	f Direc	ctors	/ Fur	nction
	name of the agency.	Head	s an	d sar	ne a	are re	viewe	d at	peri	odical
		interv	als,	on r	need	basis	s. The	e pr	ocess	and
		comp	oliano	ces a	re a	ilso re	eviewe	ed b	y int	ernal,
		secre	taria	l and	stat	utory	audit	ors	as pe	er the
		applic	cable	laws						

12. If answer to question (1) above is "No" i.e., not all Principles are covered by a policy, reasons to be stated:

Questions	P1	P2	Р3	P4	P5	Р6	P7	Р8	P9
The entity does not consider the principles material to its business (Yes/No)									
The entity is not at a stage where it is in a position to formulate and implement the policies on specified principles (Yes/No)									
The entity does not have the Financial or/human and technical resources available for the task (Yes/No)				Not	Appli	cable			
It is planned to be done in the next Financial year (Yes/No)	-								
Any other reason (please specify)	_								

### SECTION C- PRINCIPLE WISE PERFORMANCE DISCLOSURE

This section is aimed at helping entities demonstrate their performance in integrating the Principles and Core Elements with key processes and decisions. The information sought is categorized as "Essential" and "Leadership". While the essential indicators are expected to be disclosed by every entity that is mandated to file this report, the leadership indicators may be voluntarily disclosed by entities which aspire to progress to a higher level in their quest to be socially, environmentally and ethically responsible.

### PRINCIPLE 1: Businesses should conduct and govern themselves with integrity, and in a manner that is **Ethical, Transparent and Accountable**

#### **Essential Indicators**

Percentage covered by training and awareness programmes on any of the Principles during the Financial year:

Segment	ment Total number of training and awareness programs Topics/principles held covered under the training and its impact					
Board of Directors (BoD)	100%					
Key Managerial Personnel (KMP)	documents to enable them to understand the Company business model.  During the year, they are regularly briefed about the Company, their roles, rights, responsibilities, various policies like Code of Conduct, Prevention					
Employees other than BoD and KMPs						
Workers	Not Applicab	le				



2. Details of fines / penalties /punishment/ award/ compounding fees/ settlement amount paid in proceedings (by the entity or by directors / KMPs) with regulators/ law enforcement agencies/ judicial institutions, in the financial year, in the following format (Note: the entity shall make disclosures on the basis of materiality as specified in Regulation 30 of SEBI (Listing Obligations and Disclosure Obligations) Regulations, 2015 and as disclosed on the entity's website)

#### Monetary:

Category	NGRBC Principle	Name of the regulatory/ enforcement agencies/ judicial institutions	Amount (In INR)	Brief of the Case	Has an appeal been preferred? (Yes/No)
Penalty/ Fine					
Settlement		Nil			
Compounding		INIT			
fee					

#### Non-Monetary

Category	NGRBC Principle	Name of the regulatory/ enforcement agencies/ judicial institutions	Brief of the Case	Has an appeal been preferred? (Yes/No)
Imprisonment Punishment		Nil		

Of the instances disclosed in Question 2 above, details of the Appeal/ Revision preferred in cases where monetary or non-monetary action has been appealed.

S. No.	Case Details	Name of the regulatory/ enforcement agencies/ judicial institutions
1		Not Applicable

4. Does the entity have an anti-corruption or anti-bribery policy? If yes, provide details in brief and if available, provide a web link to the policy. The Company has adopted the Code of Conduct, ethics and business principles for directors and team members and the Whistle Blower Policy. The said policies are extended at the group level. The Company has also adopted the Supplier / Vendor Code of Conduct requiring the service providers and vendors to adhere to the said code. The code emphasizes various parameters like conducting business in an ethical manner, compliance with the law of the land, respect for human rights, corruption free business practices and many more.

Weblink: <a href="https://www.enil.co.in/policies-and-code-of-conduct.php">https://www.enil.co.in/policies-and-code-of-conduct.php</a>

5. Number of Directors/KMPs/employees/workers against whom disciplinary action was taken by any law enforcement agency for the charges of bribery/ corruption:

Category	(Current Financial Year)	(Previous Financial Year)	
Directors		-	
KMPs		Nil	
Employees			
Workers		Not Applicable	

5. Details of complaints with regard to conflict of interest:

Category	<b>Current Financial Year</b>		Previous Financial Year	
_	Number	Remarks	Number	Remarks
Number of complaints received in relation to issues of Conflict of Interest of the Directors				
Number of complaints received in relation to issues of Conflict of Interest of the KMPs		Ni	l	



7. Provide details of any corrective action taken or underway on issues related to fines / penalties / action taken by regulators/ law enforcement agencies/ judicial institutions, on cases of corruption and conflicts of interest. Not Applicable.

#### Leadership Indicators

1. Awareness programmes conducted for value chain partners on any of the Principles during the Financial year:

S. No.	Total number of awareness programmes held	Topics / principles covered under the training	%age of value chain partners covered (by value of business done with such partners) under the awareness programmes
1		Nil	

2. Does the entity have processes in place to avoid/ manage conflict of interests involving members of the Board? (Yes/ No) If Yes, provide details of the same.

Yes, each Director of the Company discloses his/her concern or interest in the Company or companies or bodies corporate, firms, or other association of individuals and any change therein, annually or upon any change. In the Meetings of the Board, the Directors abstain from participating in the items in which they are concerned or interested.

To identify and monitor potential conflicts of interest involving the Directors/ KMPs of the Company, database of the Directors and the entities in which they are interested is maintained. This list is shared with the Finance department for monitoring and tracking transaction(s) entered by the Company with such parties. Additionally, the Senior Management also provide annual affirmation stating that they have not entered into a material, financial and commercial transactions, which may have a potential conflict with the interest of the Company at large.

### PRINCIPLE 2: Businesses should provide goods and services in a manner that is sustainable and safe

### **Essential Indicators**

1. Percentage of R&D and capital expenditure (capex) investments in specific technologies to improve the environmental and social impacts of product and processes to total R&D and capex investments made by the entity, respectively. The Company is not engaged in the manufacturing activities and therefore this para is not applicable.

Category	Current Financial Year	Previous Financial Year	Details of improvements in environmental and social impacts
R&D	Not Appliesh	la considering the nature of the C	Company's business
Capex	Not Applicab	le considering the nature of the C	company's business.

- 2. (a) Does the entity have procedures in place for sustainable sourcing? (Yes/No): Not Applicable. The Company is engaged in the business of Private FM Radio broadcasting. The broadcast predominantly consists of music in different genres. For broadcast of music, the Company has entered into voluntary license agreements with certain music labels across the country on mutually acceptable terms and in some cases the Company has obtained and complied with the Hon'ble Courts/ Copyright Board orders to broadcast music of labels on terms stipulated by them.
  - (b) If yes, what percentage of inputs were sourced sustainably?: Not Applicable.
- 3. Describe the processes in place to safely reclaim your products for reusing, recycling and disposing at the end of life, for (a) Plastics (including packaging) (b) E-waste (c) Hazardous waste and (d) other waste.
  - Not Applicable. The Company is in the business of Private FM Radio broadcasting and media solutions and is complying with the guidelines issued by the Ministry of Information & Broadcasting and advertising code as amended from time to time. The Company is cognizant of its role in supporting environmental sustainability. E-waste, i.e., computers and related accessories are disposed off through certified registered vendors.
- 4. Whether Extended Producer Responsibility (EPR) is applicable to the entity's activities (Yes / No). If yes, whether the waste collection plan is in line with the Extended Producer Responsibility (EPR) plan submitted to Pollution Control Boards? If not, provide steps taken to address the same. Not Applicable.



#### **Leadership Indicators**

1. Has the entity conducted Life Cycle Perspective / Assessments (LCA) for any of its products (for manufacturing industry) or for its services (for service industry)? If yes, provide details in the following format?

S.	NIC	Name of	% of total	Boundary for which the	Whether conducted by	Results communicated in
No.	Code	Product /	Turnover	Life Cycle Perspective /	independent external	public domain (Yes/No) If
		Service	contributed	Assessment was conducted	agency (Yes/No)	yes, provide the web-link.
				Not Applicable		

2. If there are any significant social or environmental concerns and/or risks arising from production or disposal of your products / services, as identified in the Life Cycle Perspective / Assessments (LCA) or through any other means, briefly describe the same along-with action taken to mitigate the same.

S. No.	Name of Product / Service	Description of the risk / concern	Action Taken
		Not Applicable	

3. Percentage of recycled or reused input material to total material (by value) used in production (for manufacturing industry) or providing services (for service industry).

Indicate input material	Recycled or re-used input	material to total material
	FY 2022-2023	FY2021-2022
	 N	il

4. Of the products and packaging reclaimed at end of life of products, amount (in metric tonnes) reused, recycled, and safely disposed, as per the following format:

	FY 2022-2023				FY2021-2022		
	Re-Used	Recycled	Safely Disposed	Re-Used	Recycled	Safely Disposed	
Plastics (including packaging)	-		N	lil			
E-waste (safely disposed) *	6.064 metric tonr		ies	8	.661 metric tonn	es	
Hazardous waste				1:1			
Other waste	— Nil						

<sup>\*</sup> E-waste is scraped through certified vendors in an environmentally sustainable manner.

5. Reclaimed products and their packaging materials (as percentage of products sold) for each product category.

S.	Indicate product category	Reclaimed products and their packaging materials as % of
No.		total products sold in respective category
		Not Applicable



### PRINCIPLE 3: Businesses should respect and promote the well-being of all employees, including those in their value chains

### **Essential Indicators**

(a) Details of measures for the well-being of employees (Permanent Employees).

Category	% of employees covered by												
	Total (A)	Health insu	ırance	Accident ins	surance	Maternity b	enefits	Paternity benefits		Day Care facilities			
		Number (B)	% (B / A)	Number (C)	% (C / A)	Number (D)	% (D / A)	Number (E)	% (E / A)	Number (F)	% (F / A)		
Permanent	Employees												
Male	671	671	100%	671	100%	0	0%	671	100%	0%	0%		
Female	334	334	100%	334	100%	334	100%	0	0%	0%	0%		
Total	1005	1005	100%	1005	100%	334	33%	671	67%	0%	0%		
Other than	permanen	t Employees											
Male													
Female	_					Nil							
Total	-												

(b) Details of measures for the well-being of workers. (Permanent Workers).

Category	% of employees covered by											
	Total (A)	Health ins	urance	Accident in	surance	Maternity	benefits	Paternity benefits		Day Care facilities		
		Number (B)	% (B / A)	Number (C)	% (C / A)	Number (D)	% (D / A)	Number (E)	% (E / A)	Number (F)	% (F / A)	
Permanent	Workers											
Male												
Female	-			The C	Company	does not en	nploy wo	rkers				
Total	-											
Other than	permanen	t Workers										
Male												
Female	-			The C	Company	does not en	nploy wo	rkers				
Total	-											

2. Details of retirement benefits, for Current Financial Year and Previous Financial Year.

Benefits	No. of employees covered as a % of total employees. (CY)	No. of workers covered as a % of total workers. (CY)	Deducted and deposited with the authority (Y/N/N.A.). (CY)	No. of employees covered as a % of total employees. (PY)	No. of workers covered as a % of total workers. (PY)	Deducted and deposited with the authority (Y/N/N.A.). (PY)
PF	100%	NA	Yes	100%	NA	Yes
Gratuity	100%	NA	NA	100%	NA	NA
ESI	0.4%	NA	Yes	1%	NA	Yes
Others – please specify			N	Nil		



- 3. Accessibility of workplaces: Are the premises / offices of the entity accessible to differently abled employees and workers, as per the requirements of the Rights of Persons with Disabilities Act, 2016? Most of our offices are accessible to differently abled persons through elevators and other assistance.
- 4. Does the entity have an equal opportunity policy as per the Rights of Persons with Disabilities Act, 2016? If so, provide a web-link to the policy.

The Company provides equal employment opportunities, without any discrimination on the grounds of age, color, disability, marital status, nationality, race, religion, sex, sexual orientation. The Company has adopted the Code of Conduct and Sexual Harassment Policy, which include fair employment practices and the Company does not tolerate any kind of discrimination or harassment. Weblink: <a href="https://www.enil.co.in/policies-and-code-of-conduct.php">https://www.enil.co.in/policies-and-code-of-conduct.php</a>

5. Return to work and Retention rates of permanent employees and workers that took parental leave.

Gender	Permanent e	employees	Permanent workers			
	Return to work rate	Retention rate	Return to work rate	Retention rate		
Male	100%	100%	NA	NA		
Female	100%	100%	NA	NA		
Total	100%	100%	NA	NA		

6. Is there a mechanism available to receive and redress grievances for the following categories of employees and worker? If yes, give details of the mechanism in brief.

Category	Yes/No (If yes, then give details of the mechanism in brief)				
Permanent Workers	The Commence of the control of the c				
Other than Permanent Workers	The Company does not have any workers under employment.				
Permanent Employees	We are committed to providing a safe, conducive and enabling work environment				
Other than Permanent Employees	for our employees (permanent or temporary). We follow an Open-Door and Non-Hierarchical approach. Any employee having any issues may contact their managers, Human Resources or any member from the Senior Management team.				

7. Membership of employees and worker in association(s) or Unions recognised by the listed entity:

Category		FY 2022-2023			FY2021-2022					
	Total employees/ workers in respective category (A)	No. of employees / workers in respective category, who are part of association(s) or Union(B)	% (B / A)	Total employees/ workers in respective category (C)	No.of employees / workers in respective category, who are part of association(s) or Union(D)	% (D / C)				
Total Permanent Employees	The Company	does not have any worke	ers under	employment a	nd its employees are not r	member				
- Male	of any associa	ation or union recognized	d by the C	Company.						
- Female										
Total Permanent Workers										
- Male										
- Female										

8. Details of training given to employees and workers:

Category		FY 2	022-2023			FY2021-2022					
	Total (A) On Health and On Ski safety measures upgradat			Total (D)	On Health and safety measures		On Skill upgradation				
		No. (B)	% (B / A)	No. (C)	% (C / A)		No. (E)	% (E / D)	No. (F)	% (F / D)	
Employees											
Male	671	671	100%	451	67%	662	662	100%	294	44%	
Female	334	334	100%	250	75%	303	303	100%	148	49%	
Total	1005	1005	100%	701	70%	965	965	100%	442	46%	



Category		FY 2	2022-2023			FY2021-2022				
	Total (A)	On Health and safety measures		On Skill upgradation		Total (D)	On Health and safety measures		On Skill upgradation	
		No. (B)	% (B / A)	No. (C)	% (C / A)		No. (E)	% (E / D)	No. (F)	% (F / D)
Workers										
Male										
Female		Not Applicable								
Total										

9. Details of performance and career development reviews of employees and workers:

Function Heads constantly interact with the employees and provide relevant training, on need basis, to improve their performance.

Category		FY 2022-2023			FY2021-2022	FY2021-2022			
	Total (A)	No. (B)	% (B / A)	Total (C)	No. (D)	% (D / C)			
Employees									
Male	671	671	100%	662	662	100%			
Female	334	334	100%	303	303	100%			
Total	1005	1005	100%	965	965	100%			
Workers	-								
Male									
Female			Not Appli	cable					
Total									

- 10. Health and safety management system:
  - (a) Whether an occupational health and safety management system has been implemented by the entity? (Yes/ No). If yes, the coverage such system? Due to the nature of the operations of the Company, there are no critical occupational health and safety risks. Fire extinguishers are installed in all offices. Fire Safety is of outmost importance and regular safety drills comprising of operating firefighting equipment are conducted on a regular basis. We also have first aid kits available at our offices. Further, employees and their immediate family members are covered under medical insurance.
  - (b) What are the processes used to identify work-related hazards and assess risks on a routine and non-routine basis by the entity? Due to the nature of the work, there are no critical occupational health and safety risks.
  - (c) Whether you have processes for workers to report the work-related hazards and to remove themselves from such risks. (Y/N) No- The Company does not have any workers under employment.
  - (d) Do the employees/ worker of the entity have access to non-occupational medical and healthcare services? (Yes/ No)- No- The Company does not have any workers under employment. The Company is committed to the health and wellbeing of its employees and provides access to comprehensive medical services, including Mediclaim Insurance and Group Personal Accident Policy. This ensures that employees have access to necessary healthcare services.
- 11. Details of safety related incidents, in the following format:

Safety Incident/Number	Category	FY 2022-2023	FY2021-2022
Lost Time Injury Frequency Rate (LTIFR) (per one million-person hours worked)	Employees	Nil	Nil
	Workers	Not Applicable	Not Applicable
Total recordable work-related injuries	Employees	Nil	Nil
	Workers	Not Applicable	Not Applicable
No. of fatalities	Employees	Nil	Nil
	Workers	Not Applicable	Not Applicable
High consequence work-related injury or ill-health (excluding fatalities)	Employees	Nil	Nil
	Workers	Not Applicable	Not Applicable

12. Describe the measures taken by the entity to ensure a safe and healthy workplace. The Company has taken measures to ensure a safe and healthy workplace like conducting awareness sessions, fire safety mock drills, building a culture of safety.



13. Number of complaints on the following made by employees and workers:

		FY 2022-2023			FY2021-2022			
	Filed during the year	Pending resolution at the end of year	Remarks	Filed during the year	Pending resolution at the end of year	Remarks		
Working Conditions				NI:				
Health & Safety	-			Nil				
Assessments for the y	vear:							
Category				that were assessed ities or third parties)	)			
Health and safety praction		N. II						
Working Conditions			Nil Nil					

15. Provide details of any corrective action taken or underway to address safety-related incidents (if any) and on significant risks / concerns arising from assessments of health δ safety practices and working conditions. There were no safety-related incidents or significant risks / concerns related to health δ safety.

#### **Leadership Indicators**

14.

- 1. Does the entity extend any life insurance or any compensatory package in the event of death of (A) Employees (Y/N) (B) Workers (Y/N). (A) Yes, employees are covered under group insurance policy. The family of the deceased employee is given full support by way of fast processing of all the dues, insurance, provident fund and other benefits as applicable. (B) Not Applicable.
- 2. Provide the measures undertaken by the entity to ensure that statutory dues have been deducted and deposited by the value chain partners. The Company is compliant with deduction of statutory dues of employees towards income tax, provident fund, ESIC etc. as applicable from time to time. Value chain partners (vendors) are also encouraged to comply as per the business agreements with the Company.
- 3. Provide the number of employees / workers having suffered high consequence work-related injury / ill-health / fatalities (as reported in Q11 of Essential Indicators above), who have been rehabilitated and placed in suitable employment or whose family members have been placed in suitable employment:

		of affected s/ workers	No. of employees/workers that are rehabilitated and placed in suitable employment or whose family members have been placed in suitable employment				
	FY 2022-2023	FY2021-2022	FY 2022-2023	FY2021-2022			
Employees	Nil						
Workers	Th	The Company does not have any workers under employment					

- 4. Does the entity provide transition assistance programs to facilitate continued employability and the management of career endings resulting from retirement or termination of employment? (Yes/ No): Yes. In order to facilitate retired employees, the Company may provide an opportunity to work as a consultant/reviewer based on the position, role and qualification of the employee to enable a smooth transition. To make use of the competency of the employee, service may be extended if required, to certain extent.
- 5. Details on assessment of value chain partners:

Category % of value chain partners (by value of business done with					
	such partners) that were assessed				
Health and safety practices	The Supplier / Vendor Code of Conduct includes parameters related to health and safety which is				
Working Conditions	a part of the vendors' onboarding process. The Company also actively encourages all its vendors				
-	to follow sound Occupational Health and Safety on their own premises.				

Provide details of any corrective actions taken or underway to address significant risks / concerns arising from assessments of health and safety practices and working conditions of value chain partners. Not Applicable

#### PRINCIPLE 4: Businesses should respect the interests of and be responsive to all its stakeholders

#### **Essential Indicators**

1. Describe the processes for identifying key stakeholder groups of the entity.

The Company is committed to upholding exceptional corporate governance standards. We remain dedicated to our brand values, which entail meeting the diverse needs of various stakeholder groups and recognizing opportunities for business expansion. Prioritizing stakeholders based on their significance to the business, we have formulated a well-structured approach to engaging with them. In all strategic decision-making processes, the Company takes great care to strike a balance between the interests of these diverse stakeholder groups. Our identified stakeholders include shareholders, listeners, employees, advertisers, media partners, regulatory authorities, investors and various agencies.

2. List stakeholder groups identified as key for your entity and the frequency of engagement with each stakeholder group.

S. No.	Stakeholder Group	Whether identified as Vulnerable & Marginalized Group (Yes/No)	Channels of communication (Email, SMS, Newspaper, Pamphlets, Advertisement, Community Meetings, Notice Board, Website), Other	Frequency of engagement (Annually/ Half yearly/ Quarterly / others – please specify)	Purpose and scope of engagement including key topics and concerns raised during such engagement
1	Employees	No	Emails, meetings	Quarterly	Appraisal, career growth, training & development
2	Shareholders, investors	No	Emails, general meetings, investors calls, website, studio visits	Quarterly and as requested	Company performance and other statutory approvals
3	Listeners, Advertisers	No	FM Radio broadcasting, studio visits	Regular	Part of business activities
4	Government, regulatory authorities	No	Email, meetings, reports	Regular	Compliances and transparency
5	Media	No	Press release, meetings	Regular	Engagement

#### **Leadership Indicators**

1. Provide the processes for consultation between stakeholders and the Board on economic, environmental, and social topics or if consultation is delegated, how is feedback from such consultations provided to the Board.

The Company consults with internal and external stakeholder groups on a regular basis through various platforms such as calls, meetings, emails, studio visits, etc. The feedback from stakeholders are taken up with the Senior Management and Board Members periodically and strategic direction in decision-making follows from the Management and Board.

Whether stakeholder consultation is used to support the identification and management of environmental, and social
topics (Yes / No). If so, provide details of instances as to how the input received from stakeholders on these topics were
incorporated into policies and activities of the entity.

Yes, through materiality assessment, the Company engages with various stakeholders in terms of identifying and prioritizing the issues pertaining to economic, environmental, and social topics.

3. Provide details of instances of engagement with, and actions taken to, address the concerns of vulnerable/ marginalized stakeholder groups.

The Company is committed to contributing to the improvement in the quality of life of individuals and empowerment of institutions which serve the community. The Company aims to involve itself in projects and programmes, with due consideration to the environment and existing conditions. Focus areas of the Company's CSR initiatives are education, women empowerment, skills development, vocational training, etc.



### PRINCIPLE 5: Businesses should respect and promote human rights

### **Essential Indicators**

1. Employees and workers who have been provided training on human rights issues and policy(ies) of the entity, in the following format:

Category	FY 2022-2023			FY2021-2022		
. ,	Total (A)	No. of employees/ workers covered (B)	% (B / A)	Total(C)	No. of employees/ workers covered (D)	% (D / C)
Employees						
Permanent	TI 6				D: 1	
Other than permanent		has not provided a lous policies and co	, ,	uman rights issue	es, but Human Righ	its is part of tr
Total Employees	— Company's van	ious policies and co	ides.			
Workers						
Permanent						
Other than permanent		Not Applicable				
Total Workers						

2. Details of minimum wages paid to employees, in the following format:

Category	,	FY	2022-202	!3			F'	FY2021-2022					
	Total (A)	Equal to M		More Minimur		Total (D)	Equal to I Wa		More Minimur				
		No. (B)	% (B/A)	No. (C)	% (C/A)		No. (E)	% (E/D)	No. (F)	% (F/D)			
Employees													
Permanent	1005	_	_	1005	100%	965	_	_	965	100%			
Male	671		_	671	100%	662			662	100%			
Female	334		_	334	100%	303	_	_	303	100%			
Other than Permanent													
Male					-	_							
Female													
Workers													
Permanent													
Male													
Female													
Other than					Not Ap	plicable							
Permanent													
Male													
Female													

3. Details of remuneration/salary/wages, in the following format:

(₹ in lakhs)

	,	Male	Female		
	Number	Median remuneration/ salary/ wages of respective category	Number	Median remuneration/ salary/ wages of respective category	
Board of Directors (BoD) *	6	22.6	1	22.5	
Key Managerial Personnel (KMP)	2	76.76	0	0	
Employees other than BoD and KMP	668	6.63	334	5.28	
Workers		Not Applicable			

<sup>\*</sup> Including one Executive Director & KMP. To avoid duplication, the same is not included in the KMP count. It also includes one director, who resigned with effect from January 31, 2023.



- 4. Do you have a focal point (Individual/ Committee) responsible for addressing human rights impacts or issues caused or contributed to by the business? (Yes/No): Yes, HR department is the focal point responsible for addressing human rights impacts or issues caused or contributed to by the business.
- 5. Describe the internal mechanisms in place to redress grievances related to human rights issues.
  Members can contact the HR department for any concerns relating to human rights issues. The complaints, if any, are duly addressed, and appropriate corrective measures are implemented.
- 6. Number of Complaints on the following made by employees and workers: (The Company does not have any workers under employment)

		FY 2022-2023		FY2021-2022			
	Filed during the year	Pending resolution at the end of year	Remarks	Filed during the year	Pending resolution at the end of year	Remarks	
Sexual Harassment	1	0	-	2	0	_	
Discrimination at workplace							
Child Labour							
Forced Labour/Involuntary Labour			1	Nil			
Wages							
Other human rights related issues							

7. Mechanisms to prevent adverse consequences to the complainants in discrimination and harassment cases.

The Company has always believed in providing a safe and harassment-free workplace for every individual working in the Company. For building awareness in this area, the Company has been conducting induction / refresher programmes on a continuous basis. The Company has in place a Policy for prevention of Sexual Harassment at the Workplace in line with the requirements of the Sexual Harassment of Women at the Workplace (Prevention, Prohibition & Redressal) Act, 2013, and the Company has complied with the applicable provisions of the said Act. Internal Complaints Committee has been set up to redress complaints received regarding sexual harassment.

The Company has an adequate and functional 'Whistle Blower Policy' / 'Vigil Mechanism' in place. The objective of the Vigil Mechanism is to provide the employees, directors, customers, vendors, contractors and other stakeholders of /in the Company an impartial and fair avenue to raise genuine concerns about unethical behaviour, actual or suspected fraud or violation of the Company's code of conduct and seek redressal, in line with the Company's commitment to the highest possible standards of ethical, moral and legal business conduct and fair dealings with all its stakeholders and constituents and its commitment to open communication channels. Vigil Mechanism provides adequate safeguards against victimization of persons who use such mechanism for whistle blowing in good faith and it also ensures that the interests of the person who uses such Mechanism are not prejudicially affected on account of such use.

- 8. Do human rights requirements form part of your business agreements and contracts? (Yes/No): Yes
- 9. Assessments for the year:

Category	% of your plants and offices that were assessed (by entity or statutory authorities or third parties)				
Child labour					
Forced/involuntary labour					
Sexual harassment	The Company is in compliance with the applicable laws. The Company doesn't engage in				
Discrimination at workplace	<ul> <li>child or forced labor in its operations and ensures this by means of periodic checks. However,</li> <li>there were no external audits conducted during the reporting period.</li> </ul>				
Wages	there were no externat duals conducted during the reporting period.				
Others – please specify					



10. Provide details of any corrective actions taken or underway to address significant risks / concerns arising from the assessments at Question 9 above. Not Applicable.

#### **Leadership Indicators**

- 1. Details of a business process being modified / introduced as a result of addressing human rights grievances/complaints.
- 2. Details of the scope and coverage of any Human rights due diligence conducted. None
- 3. Is the premise/office of the entity accessible to differently abled visitors, as per the requirements of the Rights of Persons with Disabilities Act, 2016? Yes
- 4. Details on assessment of value chain partners:

Category	% of value chain partners (by value of business done with such partners) that were assessed
Sexual Harassment	
Discrimination at workplace	The Supplier / Vendor Code of Conduct includes parameters related to
Child Labour	human and labour rights as a part of the vendors' onboarding process.
Forced Labour/Involuntary Labour	The Code requires vendors to abide by laws and abstain from the use of forced or compulsory labour or child labour either on its own or through
Wages	sub-contractors.
Others – please specify	

5. Provide details of any corrective actions taken or underway to address significant risks / concerns arising from the assessments at Question 4 above. Not Applicable.

### PRINCIPLE 6: Businesses should respect and make efforts to protect and restore the environment

### **Essential Indicators**

1. Details of total energy consumption (in Joules or multiples) and energy intensity.

The business activities of the Company are not energy intensive. To the extent applicable, the Company consciously attempts to protect the environment in terms of energy consumption, electronic communication, etc. The Company has taken environmentally friendly initiatives like installation of energy efficient LED lamps, power saver cooling installation, DG sets, etc.

Parameter	FY 2022-2023	FY 2021-2022
Total electricity consumption (A)	44,284 GJ	42,968 GJ
Total fuel consumption (B)	3,628 GJ	3,406 GJ
Energy consumption through other sources ( C )	Nil	Nil
Total energy consumption (A+B+C)	47,912 GJ	46,374 GJ
Energy intensity per rupee of turnover (Total energy consumption/ turnover in rupees)	Not App	olicable
Energy intensity (optional) – the relevant metric may be selected by the entity		

**Note:** Indicate if any independent assessment/ evaluation/assurance has been carried out by an external agency? (Y/N) If yes, name of the external agency. No

2. Does the entity have any sites / facilities identified as designated consumers (DCs) under the Performance, Achieve and Trade (PAT) Scheme of the Government of India? (Y/N) If yes, disclose whether targets set under the PAT scheme have been achieved. In case targets have not been achieved, provide the remedial action taken, if any. Not Applicable



3. Provide details of the following disclosures related to water, in the following format: Water withdrawal by source (in kilolitres): Not Applicable to our organization since we are not engaged in manufacturing activities. Therefore, the specified table is not relevant to our Company. Further, the Company's use of water is strictly limited to human consumption.

Given the nature of the busine			
and discharge is	not material to		
the business. Wa	ater consumption		
is limited to drink	ing and domestic		
consumption.			
_	operations, water and discharge is the business. Was is limited to drink		

**Note:** Indicate if any independent assessment/ evaluation/assurance has been carried out by an external agency? (Y/N) If yes, name of the external agency. Not Applicable

- 4. Has the entity implemented a mechanism for Zero Liquid Discharge? If yes, provide details of its coverage and implementation. Not Applicable
- 5. Please provide details of air emissions (other than GHG emissions) by the entity, in the following format: Not Applicable to our organization since we are not engaged in manufacturing activities. Therefore, the specified table is not relevant to our Company.

Parameter	Please specify unit	<b>Current Financial Year</b>	Previous Financial Year
NOx			
Sox			
Particulate matter (PM)			
Persistent organic pollutants (POP)		Not Applicable	
Volatile organic compounds (VOC)			
Hazardous air pollutants (HAP)			
Others – please specify			

**Note:** Indicate if any independent assessment/ evaluation/assurance has been carried out by an external agency? (Y/N) If yes, name of the external agency. Not Applicable.

6. Provide details of greenhouse gas emissions (Scope 1 and Scope 2 emissions) & its intensity, in the following format: Not Applicable to our organization since we are not engaged in manufacturing activities. Therefore, the specified table is not relevant to our Company.

Parameter	Unit	FY 2022-2023	FY 2021-2022	
Total Scope 1 emissions (Break-up of the GHG into CO2, CH4, N2O, HFCs, PFCs, SF6, NF3, if available)				
Total Scope 2 emissions (Break-up of the GHG into CO2, CH4, N2O, HFCs, PFCs, SF6, NF3, if available)	Not Applicable			
Total Scope 1 and Scope 2 emissions per rupee of turnover				
Total Scope 1 and Scope 2 emission intensity (optional) – the relevant metric may be selected by the entity				

**Note:** Indicate if any independent assessment/ evaluation/assurance has been carried out by an external agency? (Y/N) If yes, name of the external agency. Not Applicable.



- 7. Does the entity have any project related to reducing Green House Gas emission? If yes, then provide details. Not Applicable
- 8. Provide details related to waste management by the entity, in the following format:

Parameter	FY 2022-2023	FY 2021-2022	
Total Waste generated (in metric tonnes)			
Plastic waste (A)	Not Av	ailable	
E-waste(B)	6064 KGs	8661 KGs	
Bio-medical waste (C)			
Construction and demolition waste (D)			
Battery waste (E)			
Radioactive waste (F)	Not App	olicable	
Other Hazardous waste. Please specify, if any. (G)			
Other Non-hazardous waste generated (H). Please specify, if any. (Break-up by composition			
i.e., by materials relevant to the sector)			
Total (A + B + C + D + E + F + G + H)	6064 KGs	8661 KGs	
For each category of waste generated, total waste recovered through recycling, re-using	or other recovery o	perations (in metric	
tonnes)			
Category of waste - Plastic			
(i) Recycled			
(ii) Re-used	Not Av	ailablo	
(iii) Other recovery operations	NOT AV	allable	
Total			
Category of waste - E-Waste			
(i) Recycled	80%	75%	
(ii) Re-used	20%	25%	
(iii) Other recovery operations	Not Available		
Total	100%	100%	
Category of waste - Bio-medical waste			
(i) Recycled			
(ii) Re-used			
(iii) Other recovery operations	Not App	olicable	
Total			
Category of waste - Construction and demolition waste			
(i) Recycled			
(ii) Re-used			
(iii) Other recovery operations	Not App	olicable	
Total			
Category of waste - Battery waste			
(i) Recycled			
(ii) Re-used			
(iii) Other recovery operations	Not Applicable		
Total			
Category of waste - Radioactive waste			
(i) Recycled			
(ii) Re-used			
(iii) Other recovery operations	Not Applicable		
Total			



Par	ameter	FY 2022-2023	FY 2021-2022	
Cat	egory of waste - Other Hazardous waste			
(i)	Recycled			
(ii)	Re-used	Not Applicable		
(iii)	Other recovery operations Not Applicab		Jucable	
Tot	al			
Cat	egory of waste - Other Non-Hazardous waste			
(i)	Recycled			
(ii)	Re-used	Not App	nlicable	
(iii)	Other recovery operations	Νοι Αρ	Sileabie	
Tot	al			
For	each category of waste generated, total waste disposed by nature of disposal method	d (in metric tonnes)		
Cat	egory of waste - Plastic			
(i)	Incineration			
(ii)	Landfilling	Not App	alicable	
(iii)	Other disposal operations	Νοι Αρι	Jucable	
Tot	al			
Cat	egory of waste - E-Waste			
(i)	Incineration			
(ii)	Landfilling	– Not Applicable		
(iii)	Other disposal operations	ινοι Αρι	olicable	
Tot	al			
Cat	egory of waste - Bio-medical Waste			
(i)	Incineration			
(ii)	Landfilling	Not An	ali a a la la	
(iii)	Other disposal operations	Not Applicable		
Tot	al			
Cat	egory of waste - Construction and demolition waste			
(i)	Incineration			
(ii)	Landfilling	Not Ap	alicable	
(iii)	Other disposal operations	Not Apı	Jucapie	
Tot	al			
Cat	egory of waste - Battery			
(i)	Incineration			
(ii)	Landfilling	Not Ap	alicable	
(iii)	Other disposal operations	Not App	JiiCable	
Tot	al			
Cat	egory of waste - Radioactive			
(i)	Incineration			
(ii)	Landfilling	Not Applicable		
(iii)	Other disposal operations			
Tot	al			
Cat	egory of waste - Other Hazardous waste. Please specify, if any			
(i)	Incineration			
(ii)	Landfilling			
(iii)	Other disposal operations	Not Apı	olicable	
Tot	al			



Parameter	FY 2022-2023	FY 2021-2022	
Category of waste - Other Non-hazardous waste generated			
(i) Incineration			
(ii) Landfilling	Not An	I: I- I	
(iii) Other disposal operations	Not Ap	Not Applicable	
Total			

Note: Indicate if any independent assessment/ evaluation/assurance has been carried out by an external agency? (Y/N) If yes, name of the external agency. Not Applicable

9. Briefly describe the waste management practices adopted in your establishments. Describe the strategy adopted by your company to reduce usage of hazardous and toxic chemicals in your products and processes and the practices adopted to manage such wastes.

Since we operate as a non-manufacturing entity, our waste production is kept to a minimum. Our waste stream is free from any hazardous or toxic chemicals. Furthermore, any electronic waste (e-waste) we generate is meticulously managed by certified and reputable e-waste vendors and organizations, guaranteeing the implementation of appropriate disposal and recycling methods.

To further reduce our environmental impact, we prioritize digital processes, thereby minimizing paper usage in our day-to-day activities. Additionally, all e-waste generated is responsibly handled through registered and reputable e-waste vendors and agencies, ensuring proper disposal and recycling practices. Our Company does not produce any hazardous or toxic chemicals, further exemplifying our commitment to environmental responsibility.

10. If the entity has operations/offices in/around ecologically sensitive areas (such as national parks, wildlife sanctuaries, biosphere reserves, wetlands, biodiversity hotspots, forests, coastal regulation zones etc.) where environmental approvals / clearances are required, please specify details in the following format:

S. No.	Location of operations/offices	Type of operations	Whether the conditions of environmental approval / clearance are being complied with? (Y/N) If no, the reasons thereof and corrective action taken, if any.	
	Not Applicable, since the Company does not have operations/ offices in the areas mentioned above.			

11. Details of environmental impact assessments of projects undertaken by the entity based on applicable laws, in the current Financial year:

S. No.	Name and brief details of project	EIA Notification No.	Date	Whether conducted by independent external agency (Yes / No)	Results communicated in public domain (Yes / No)	Relevant Web link
Not Applicable due to the nature of the business operations.						

12. Is the entity compliant with the applicable environmental law/ regulations/ guidelines in India; such as the Water (Prevention and Control of Pollution) Act, Air (Prevention and Control of Pollution) Act, Environment protection act and rules thereunder (Y/N). If not, provide details of all such non-compliances, in the following format:

Yes, the Company is compliant with the applicable laws, if and to the extent applicable.

S. No.	Specify the law / regulation/ guidelines which was not complied with	Provide details of the non-compliance	Any fines / penalties / action taken by regulatory agencies such as pollution control boards or by courts	Corrective action taken, if any
		Not Applica		



#### Leadership Indicators

1. Provide break-up of the total energy consumed (in Joules or multiples) from renewable sources, in the following format: Not Applicable to our organization since we are not engaged in manufacturing activities. Therefore, the specified table is not relevant to our Company.

Parameter	FY 2022-2023	FY 2021-2022
From renewable sources		
Total electricity consumption (A)		
Total fuel consumption (B)	Not An	nlinabla
Energy consumption through other sources (C )	Not Applicable	
Total energy consumed from renewable sources (A+B+C)		
From non-renewable sources		
Total electricity consumption (D)	47,912 GJ	46,374 GJ
Total fuel consumption (E)		
Energy consumption through other sources (F)	Not Ap	plicable
Total energy consumed from non-renewable sources (D+E+F)		

Note: Indicate if any independent assessment/ evaluation/assurance has been carried out by an external agency? (Y/N) If yes, name of the external agency. Not Applicable

Provide the following details related to water discharged: Water discharge by destination and level of treatment (in kilolitres): Not Applicable to our organization since we are not engaged in manufacturing activities. Therefore, the specified table is not relevant to our Company.

Par	ameter	FY 2022-2023	FY 2021-2022
Wa	ter discharge by destination and level of treatment (in kilolitres)		
(i)	To Surface water		
	- No treatment		
	With treatment – please specify level of treatment		
(ii)	To Groundwater		
	- No treatment		
	With treatment – please specify level of treatment		
(iii)	To Seawater	Not App	olicable
	- No treatment		3.1.04.2.10
	With treatment – please specify level of treatment		
(iv)	Sent to third-parties		
	- No treatment		
	With treatment – please specify level of treatment		
(v)	Others		
	- No treatment		
	With treatment – please specify level of treatment		
Tot	al water discharged (in kilolitres)		

**Note:** Indicate if any independent assessment/ evaluation/assurance has been carried out by an external agency? (Y/N) If yes, name of the external agency. Not Applicable

- 3. Water withdrawal, consumption and discharge in areas of water stress (in kilolitres): Not Applicable to our organization since we are not engaged in manufacturing activities. Therefore, the specified table is not relevant to our Company. For each facility / plant located in areas of water stress, provide the following information:
  - (i) Name of the area- Not Applicable
  - (ii) Nature of operations Not Applicable
  - (iii) Water withdrawal, and consumption in the following format: Not Applicable



Para	ameter	FY 2022-2023	FY 2021-2022
Wat	er withdrawal by source (in kilolitres)		
(i)	Surface water		
(ii)	Groundwater		
(iii)	Third party water		
(iv)	Seawater / desalinated water		
(v)	Others		
Tota	al volume of water withdrawal (in kilolitres) (i + ii + iii + iv + v)	NI-+	N
Tota	al volume of water consumption (in kilolitres)	NOU /	Applicable
Wate	er intensity per rupee of turnover (Water consumed / turnover)		
Wate	er intensity (optional)-the relevant metric may be selected by the entity (KL)/ of		
Wat	er discharge by destination and level of treatment (in kilolitres)		
(i)	To Surface water		
	- No treatment		
	With treatment – please specify level of treatment		
(ii)	To Groundwater		
	- No treatment		
	With treatment – please specify level of treatment		
(iii)	To Seawater		
	- No treatment		
	With treatment – please specify level of treatment		
(iv)	Sent to third-parties	Not Ap	plicable
	- No treatment		
	With treatment – please specify level of treatment		
(v)	Others		
	- No treatment		
	With treatment – please specify level of treatment		

**Note:** Indicate if any independent assessment/ evaluation/assurance has been carried out by an external agency? (Y/N) If yes, name of the external agency. Not Applicable

4. Please provide details of total Scope 3 emissions & its intensity, in the following format: Not Applicable to our organization since we are not engaged in manufacturing activities. Therefore, the specified table is not relevant to our Company.

Parameter	Unit	FY 2022-2023	FY 2021-2022
Total Scope 3 emissions (Break-up of the GHG into CO2, CH4, N2O, HFCs, PFCs, SF6, NF3, if available)	Metric tonnes of CO2 equivalent		
Total Scope 3 emissions per rupee of turnover		Not Ap	plicable
Total Scope 3 emission intensity (optional) – the relevant metric may be selected by the entity			

**Note:** Indicate if any independent assessment/ evaluation/assurance has been carried out by an external agency? (Y/N) If yes, name of the external agency. Not Applicable

5. With respect to the ecologically sensitive areas reported at Question 10 of Essential Indicators above, provide details of significant direct & indirect impact of the entity on biodiversity in such areas along-with prevention and remediation activities. Not Applicable



6. If the entity has undertaken any specific initiatives or used innovative technology or solutions to improve resource efficiency, or reduce impact due to emissions / effluent discharge / waste generated, please provide details of the same as well as outcome of such initiatives, as per the following format: Not Applicable to our organization since we are not engaged in manufacturing activities. Therefore, the specified table is not relevant to our Company.

Sr. No	Initiative undertaken	Details of the initiative (Web-link, if any, may be provided along-with summary)	Outcome of the initiative
1		Not Applicable	

- Does the entity have a business continuity and disaster management plan? Give details in 100 words/ web link. No
- Disclose any significant adverse impact to the environment, arising from the value chain of the entity. What mitigation or adaptation measures have been taken by the entity in this regard. Not Applicable to our organization since we are not engaged in manufacturing activities.
- Percentage of value chain partners (by value of business done with such partners) that were assessed for environmental impacts. Not Applicable to our organization since we are not engaged in manufacturing activities.

PRINCIPLE 7: Businesses, when engaging in influencing public and regulatory policy, should do so in a manner that is responsible and transparent

#### **Essential Indicators**

- (a) Number of affiliations with trade and industry chambers/ associations. Two
  - (b) List the top 10 trade and industry chambers/ associations (determined based on the total members of such body) the entity is a member of/affiliated to.

S. No.	Name of the trade and industry chambers/associations	Reach of trade and industry chambers/ associations (State/National)
1	Association of Radio Operators for India	National
2	Media Research Users Council	National

Provide details of corrective action taken or underway on any issues related to anti-competitive conduct by the entity, based on adverse orders from regulatory authorities.

S. No.	Name of authority	Brief of the case	Corrective action taken
	No instan	ces of anti-competitive conduct is reported	d

#### Leadership Indicators

Details of public policy positions advocated by the entity:

S. No.	Public policy advocated	Method resorted for such advocacy	Whether information available in public domain? (Yes/No)	Frequency of Review by Board (Annually/ Half yearly/ Quarterly/ Others – please	Web Link, if available
		_		specify)	
			None		



#### PRINCIPLE 8 Businesses should promote inclusive growth and equitable development

#### **Essential Indicators**

1. Details of Social Impact Assessments (SIA) of projects undertaken by the entity based on applicable laws, in the current financial year.

S. No.	Name and brief details of project	SIA Notification No.	Date of notification	Whether conducted by independent external agency (Yes / No)	Results communicated in public domain (Yes / No)	Relevant Web link
			None.			

2. Provide information on project(s) for which ongoing Rehabilitation and Resettlement (R&R) is being undertaken by your entity, in the following format:

S.	Name of Project	State	District	No. of Project	% of PAFs	Amounts paid to
No.	for which R&R is			Affected Families	covered by R&R	PAFs in the FY (In
	ongoing			(PAFs)		INR)
		Not Applica	ble due to nature o	of the Company's busir	ness	

.

Describe the mechanisms to receive and redress grievances of the community.

The Company has established systems to address and respond to the concerns of diverse stakeholders' groups. Stakeholders are provided with multiple channels through the Company's website to register their grievances.

4. Percentage of input material (inputs to total inputs by value) sourced from suppliers:

Category	Current Financial Year	Previous Financial Year
Directly sourced from MSMEs/ small producers	Not An	oliooblo
Sourced directly from within the district and neighbouring districts	Not App	plicable

### **Leadership Indicators**

1. Provide details of actions taken to mitigate any negative social impacts identified in the Social Impact Assessments (Reference: Question 1 of Essential Indicators above):

S. No.	Details of negative social impact identified	Corrective action taken
	Not Applicab	ple

2. Provide the following information on CSR projects undertaken by your entity in designated aspirational districts as identified by government bodies:

S. No.	State	Aspirational District	Amount spent (In INR)
		None	

- 3. (a) Do you have a preferential procurement policy where you give preference to purchase from suppliers comprising marginalized /vulnerable groups? (Yes/No): No
  - (b) From which marginalized /vulnerable groups do you procure? Not Applicable
  - (c) What percentage of total procurement (by value) does it constitute? Not Applicable
- 4. Details of the benefits derived and shared from the intellectual properties owned or acquired by your entity (in the current financial year), based on traditional knowledge:

S. No.	Intellectual Property based on traditional knowledge	Owned/ Acquired (Yes/No)	Benefit shared (Yes / No)	Basis of calculating benefit share
		Nil		



5.	Details of corrective actions taken or underway, based on any adverse order in intellectual property related disputes
	wherein usage of traditional knowledge is involved.

S. No.	Name of authority	Brief of the Case	Corrective action taken
		Nil	
Details of be	eneficiaries of CSR Projects:		
Details of be	eneficiaries of CSR Projects:  CSR Project	No. of persons benefitted from CSR Projects	% of beneficiaries from vulnerab and marginalized groups

## PRINCIPLE 9: Businesses should engage with and provide value to their consumers in a responsible manner

#### **Essential Indicators**

Other

1. Describe the mechanisms in place to receive and respond to consumer complaints and feedback.

A dedicated e-mail ID has been provided to address any business enquiry, grievances etc. Senior Management Team promptly and adequately responses to such enquiry, grievances. No investor complaint is pending for the financial year under review.

2. Turnover of products and/services as a percentage of turnover from all products/service that carry information about:

Category	As a percentage to total turnover
Environmental and social parameters relevant to the product	
Safe and responsible usage	Not Applicable
Recycling and/or safe disposal	

3. Number of consumer complaints in respect of the following:

	FY 2022-2023				FY 2021-2022		
	Received during the year	Pending resolution at end of year	Remarks	Received during the year	Pending resolution at end of year	Remarks	
Data privacy							
Advertising							
Cyber-security							
Delivery of essential services			1	Vil			
Restrictive Trade Practices							
Unfair Trade Practices							

4. Details of instances of product recalls on account of safety issues:

Category	Number	Reasons for recall
Voluntary recalls	NI-+ AIIII-	
Forced recalls	- Not A	pplicable

5. Does the entity have a framework/ policy on cyber security and risks related to data privacy? (Yes/No) If available, provide a web-link of the policy.

Yes. The Company has a framework in place providing guidance on data security and maintaining data privacy of various stakeholders. This framework is not hosted on the Company's website. The Company has also adopted Risk Management Policy to address and mitigate such risks.

6. Provide details of any corrective actions taken or underway on issues relating to advertising, and delivery of essential services; cyber security and data privacy of customers; re-occurrence of instances of product recalls; penalty / action taken by regulatory authorities on safety of products / services. Not Applicable.



#### **Leadership Indicators**

- 1. Channels / platforms where information on products and services of the entity can be accessed (provide web link, if available). Company's website <a href="https://www.enil.co.in">www.enil.co.in</a>
- 2. Steps taken to inform and educate consumers about safe and responsible usage of products and/or services. Not Applicable
- 3. Mechanisms in place to inform consumers of any risk of disruption/discontinuation of essential services. Not Applicable
- 4. Does the entity display product information on the product over and above what is mandated as per local laws? (Yes/No/Not Applicable) If yes, provide details in brief. Did your entity carry out any survey with regard to consumer satisfaction relating to the major products / services of the entity, significant locations of operation of the entity or the entity as a whole? (Yes/No): Not applicable.
- 5. Provide the following information relating to data breaches:
  - (a) Number of instances of data breaches along-with impact: Nil
  - (b) Percentage of data breaches involving personally identifiable information about customers. Nil

For and on behalf of the Board of Directors

sd/-

Vineet Jain Chairman (DIN: 00003962)

Delhi, May 4, 2023



### Annexure F to the Board of Directors' Report

### Form AOC 2 for the Financial Year 2022-23:

(Pursuant to clause (h) of sub-section (3) of Section 134 of the Act and Rule 8(2) of the Companies (Accounts) Rules, 2014)

Form for disclosure of particulars of contracts/arrangements entered into by the company with related parties referred to in sub-section (1) of Section 188 of the Companies Act, 2013 including certain arm's length transactions under third proviso thereto

- 1. Details of contracts or arrangements or transactions not at arm's length basis: There were no contracts or arrangements or transactions entered into during the financial year ended March 31, 2023, which were not at arm's length basis.
- 2. Details of material contracts or arrangement or transactions at arm's length basis (Transaction with a related party shall be considered material, if the transaction(s) to be entered into individually or taken together with previous transactions during a financial year, exceeds rupees one thousand crore or ten percent of the annual consolidated turnover of the Company as per the last audited financial statements of the Company, whichever is lower).
  - (a) Name(s) of the related party and nature of relationship: Bennett, Coleman & Company Limited ['BCCL'] Holding Company.
  - (b) Nature of contracts/arrangements/transactions: Sales of the Company's advertisement inventory and other media inventory, purchase of media inventory, payment of royalty for use of music and content, sharing of common cost, shared services, receiving and rendering of services, payment and receipt of office rent and maintenance, leasing and/or sale and/ or purchase of assets, etc.

(₹ in lakhs)

Nature of arrangements / transactions entered into during the financial year 2022-23	Value
Sales	3,430.09
Rendering of services	303.01
Receiving of services	423.52
Total	4,156.62

- (c) Duration of the contracts/arrangements/transactions: ongoing.
- (d) Salient terms of the contracts or arrangements or transactions including the value, if any: The related party transactions (RPTs) entered during the year were in the ordinary course of business and on an arm's length basis.
- (e) Date(s) of approval by the Board, if any: June 19, 2020.
- (f) Amount paid as advances, if any: Nil.

For and on behalf of the Board of Directors

sd/-

Vineet Jain Chairman

(DIN: 00003962)

Delhi, May 4, 2023



### Annexure G to the Board of Directors' Report

#### **Dividend Distribution Policy**

#### 1. Background & Intent:

The Securities Exchange Board of India ("SEBI") on July 8, 2016 inserted Regulation 43A in SEBI (Listing Obligations and Disclosure Requirements) Regulations, 2015 ('Listing Regulations'), which requires the top five hundred listed companies (based on market capitalization of every financial year) to formulate and adopt a Dividend Distribution Policy, which shall be disclosed in its Annual Report and on its website. The regulation also encourages other listed companies to disclose their dividend distribution policies on a voluntary basis in their annual reports and on their websites.

The Company being one of the top five hundred listed companies as per the market capitalization as on the last day of the immediately preceding financial year, has framed this Policy to comply with the requirements of the SEBI (Listing Obligations and Disclosure Requirements) Regulations 2015. This Policy was approved and adopted by the Company's Board of Directors at its meeting held on May 23, 2017.

The intent of the Policy is to broadly specify the philosophy, external and internal factors including financial parameters that shall be considered while declaring dividend and the circumstances under which the shareholders of the Company may or may not expect dividend and how the retained earnings shall be utilized.

### 2. Dividend Philosophy:

The Company believes that driving growth creates maximum shareholder value. Accordingly, the Company will first utilize its profits to secure the long term growth objectives of the Company and retire debt. Since the business is sensitive to economic conditions and has a high operating leverage, the Company will continue to maintain a conservative stance on liquidity and financial leverage. Within this overarching context, the Company's Dividend Distribution Policy shall ensure that it returns cash from operations that is in excess of its current and foreseeable requirements back to the shareholders over the long term. The Company shall endeavour to declare a steady and sustainable stream of dividends to the shareholders.

### 3. Scope and applicable laws:

 While the Policy set out herein generally relates to final Dividend, certain principles also apply to Interim Dividend declared by the Board.

- The Policy set out herein is in respect of Dividend as it relates to a going concern.
- Presently, the issued and paid up share capital of the Company comprises only equity shares. Accordingly, the Policy set out herein relate to Equity Shares only. However, the Board of Directors of the Company (hereinafter referred to as the 'Board' which shall include duly authorized committee thereof), reserves the right to modify this Policy as and when the Company issues preference or other classes of shares.
- The declaration and payment of dividend is governed by various applicable provisions of the Companies Act, 2013 and rules thereto read with the Listing Regulations requirements and compliances related to dividend, Secretarial Standards, Security Contract Regulation Act, 1956, Income Tax Act, 1961, RBI guidelines, circulars, notifications to the extent applicable, FEMA, 1999, SEBI Guidelines Circulars etc.
- Title to dividends: It shall be governed by the provisions of Section 27 of Securities Contracts (Regulation) Act, 1956 and other applicable laws, rules and regulation as amended and enforced from time to time.
- This Policy is intended to comply with the Companies Act, 2013 and the Listing Regulations. Notwithstanding anything herein to the contrary, this Policy will be interpreted only in such manner so as to comply with the Companies Act, 2013 and the Listing Regulations. Any word not defined in this Policy shall have the same meaning as defined under the Companies Act, 2013 and the Listing Regulations, including any amendments thereto. In case any word or provision as appearing in this Policy is contrary to the meaning or provision as provided under the Companies Act, 2013 or the Listing Regulations, then the meaning or provision as provided under the Companies Act, 2013 / the Listing Regulations shall prevail, and any amendments thereto shall be deemed to form part of this Policy.

### 4. Parameters and factors for declaration of dividend:

Based on the philosophy outlined in item (2) above, the Board shall consider the following parameters and



factors before declaring or recommending dividend:

#### Financial parameters and internal factors:

- Business operations
- Operating cash flow of the Company
- Profit earned during the year
- Accumulated reserves
- Earnings Per Share (EPS)
- Earning stability
- Working capital requirements
- Capital expenditure requirements
- Business expansion and growth
- Likelihood of crystallization of contingent liabilities, if any
- Contractual restrictions
- Additional investment in subsidiaries and associates of the company
- Upgradation of technology and physical infrastructure
- Creation of contingency fund
- Acquisition of brands and business
- Past dividend pay-out ratio

#### **External Factors:**

- Economic environment
- Capital markets
- Global conditions
- Statutory provisions and guidelines
- Legal and regulatory framework
- Applicable taxes (including tax on dividend)
- Cost of borrowing and raising funds
- Dividend pay-out ratio of competitors / peer groups
- Investors' expectations
- Reinvestment opportunities

The Board may additionally recommend special dividend in special circumstances.

## 5. Circumstances under which shareholders of the Company may or may not expect dividend:

The shareholders of the Company may not expect dividend under the following circumstances,

The Company has adequate avenues to generate

- significantly higher returns on such surplus than what a common shareholder can reasonably expect to generate himself
- The Company needs funds for M&As joint ventures, new product launch, business expansion, investment opportunities, deleveraging etc.
- The Company proposes to utilize surplus cash entirely for alternate forms of shareholder distribution such as share buybacks etc.
- In the event of loss or inadequacy of profit

#### 6. Utilization of the retained earnings:

The retained earnings of the Company may be used in any of the following ways:

- Organic and inorganic growth
- Investment in new businesses
- Declaration of Dividend
- Buyback of shares
- Capitalisation of shares
- Correcting the capital structure
- General corporate purposes, including contingencies
- Any other permitted usage as per the Companies Act, 2013.

### 7. Manner of dividend payout:

#### In case of final dividend:

- Recommendation, if any, shall be made by the Board, usually in the Board meeting that considers and approves the annual financial statements.
- The dividend as recommended by the Board shall be approved/ declared at the annual general meeting of the Company.
- The payment of dividends shall be made within the statutorily prescribed period from the date of declaration to those shareholders who are entitled to receive the dividend on the record date/book closure period, as per the applicable

### In case of interim dividend:

- Interim dividend, if any, shall be declared by the Board.
- Before declaring interim dividend, the Board shall consider whether the financial position of the Company permits the payment of such dividend.
- The payment of dividends shall be made within the statutorily prescribed period from the date



- of declaration to those shareholders who are entitled to receive the dividend on the record date, as per the applicable laws.
- In case no final dividend is declared, interim dividend paid during the year, if any, will be regarded as final dividend in the annual general meeting.
- 8. Parameters to be adopted with regard to various classes of shares:

Since the Company has issued only one class of equity shares with equal voting rights, all the members of the Company are entitled to receive the same amount of dividend per share. The Policy shall be suitably revisited at the time of issue of any new class of shares depending upon the nature and guidelines thereof.

For and on behalf of the Board of Directors

sd/-

Vineet Jain Chairman

(DIN: 00003962)

Delhi, May 4, 2023



# Report on Corporate Governance

The fundamental principles of Corporate Governance practices are fairness, transparency, accountability, and responsibility. Effective Corporate Governance emphasizes efficiency and adaptability to the changing environment. Corporate Governance is a process to manage the business affairs of the company towards enhancing business prosperity and accountability with the objective of realizing long-term shareholder value.

The equity shares of the Company are listed on BSE Limited (BSE) and National Stock Exchange of India Limited (NSE). Pursuant to the provisions of Regulation 34 and other applicable regulations of the Securities and Exchange Board of India (Listing Obligations and Disclosure Requirements) Regulations, 2015, as amended from time to time ['Listing Regulations'], a report on Corporate Governance for the financial year ended March 31, 2023 is furnished below:

### Brief statement on the Company's Philosophy on Code of Governance

Your Company's philosophy on Corporate Governance envisages the attainment of the highest level of integrity, fairness, transparency, equity and accountability in all the facets of its functioning and in its interactions with shareholders, employees, government, regulatory bodies, listeners and the community at large. Your Company has consistently upheld fair and ethical business practices, as well as transparency in all its transactions.

The Company reaffirms its dedication to uphold the highest standards of Corporate Governance. The Company recognizes that good Corporate Governance is a continuing exercise and is committed to pursuing the highest standard of governance in the overall interest of the stakeholders.

In compliance with the regulatory requirements and effective implementation of Corporate Governance practices, the Company has adopted the following policies and codes in accordance with the applicable provisions of the Companies Act, 2013 ('the Act') and Listing Regulations:

- Archival Policy
- Business Responsibility & Sustainability Policy
- Code of Conduct, Ethics and Business Principles
- Code of Conduct to regulate, monitor and report trading by designated persons and immediate relatives of designated persons
- Code of Practices and Procedures for Fair Disclosure of Unpublished Price Sensitive Information
- Corporate Social Responsibility ('CSR') Policy

- Dividend Distribution Policy
- Nomination and Remuneration Policy
- Policy and procedures for inquiry in case of leak of unpublished price sensitive information
- Policy for determination of materiality
- Policy for determining material subsidiaries
- Policy for preservation of documents
- Policy on diversity of the Board of Directors
- Policy on materiality of related party transactions and Policy on dealing with Related party transactions
- Risk Management Policy
- Whistle-Blower Policy/ Vigil Mechanism

These policies, codes and their effective implementation re-affirm the commitment of the Company towards putting in place the highest standards of Corporate Governance in every sphere of its operations. The Company's philosophy of Corporate Governance is not only compliant with the statutory requirements but also underlines our commitment to operate in the best interest of the stakeholders.

### 2. Board of Directors

(a) Composition and category of directors and number of other board of directors or committees in which a director is a member or chairperson:

The Company believes that an active, well-informed and independent Board of Directors is vital to achieve the apex standard of Corporate Governance. The Board of Directors ('Board') of the Company comprises of an optimal combination of executive, non-executive and independent directors so as to preserve and maintain the independence of the Board. As on date, the Board of Directors comprises of seven directors, each being eminent persons with professional experience in varied fields. Brief profile of all the Directors of the Company has been furnished separately in the Annual Report.

In line with the Nomination and Remuneration policy, the Directors are identified based on their qualifications, positive attributes, area of expertise, etc. Appointment of the Directors of the Company is approved by the members at their general meetings.

Details relating to the composition of the Board of Directors, number of directorships, memberships



and chairmanships of the Committees of the Directors of the Company in other public limited companies are as follows:

Name of the Directors	Category	No. of other	Committe	e positions @	List of Directorship held in other listed	
		Directorships@	Member Chairman		companies and category of directorship	
Mr. Vineet Jain [DIN: 00003962]	Non- Executive Chairman	6	1	0	_	
Mr. N. Kumar [DIN: 00007848]	Independent Non- Executive	6	6	3	Independent Non – Executive Director on the Board of Larsen & Toubro Limited, L & T Technology Services Limited, Mphasis Limited, Independent Non – Executive Director & Chairman on the Board of Indus Towers Limited	
Mr. Ravindra Kulkarni [DIN: 00059367]	Independent Non- Executive	1	2	0	_	
Mr. Richard Saldanha [DIN: 00189029]	Independent Non- Executive	4	4	1	_	
Ms. Sukanya Kripalu [DIN: 06994202]	Independent Non- Executive	5	8	0	Independent Non – Executive Director on the Board of Aditya Birla Fashion & Retail Limited, Ultratech Cement Limited and Colgate-Palmolive (India) Limited	
Mr. N. Subramanian [DIN: 03083775]	Executive Director & Group CFO	8	2	0	_	

<sup>@</sup> Committee Membership count includes the count in which the director is a chairman of the committee.

For the purpose of considering the number of other directorships and committee positions, all public limited companies, whether listed or not, have been included and all other companies including private limited companies, foreign companies and companies under Section 25 of the Companies Act, 1956/ Section 8 of the Companies Act, 2013 have been excluded. Committee positions considered are only of Audit Committee and Stakeholders Relationship Committee, including that of the Company.

### (b) Attendance of each director at the meetings of the Board of Directors and Board Committees held during the financial year under review and at the last Annual General Meeting (AGM) is as follows:

Name of the Directors	Last	For the Financial Year 2022-2023 Attendance at						
	AGM	Board Meeting	Audit Committee Meeting	Nomination & Remuneration Committee Meeting	Stakeholders Relationship Committee Meeting	CSR Committee Meeting	Risk Management Committee	
Mr. Vineet Jain	Yes	11 of 11	N. A.	6 of 6	N. A.	1 of 1	2 of 2	
Mr. N. Kumar	Yes	11 of 11	8 of 8	6 of 6	N. A.	N. A.	2 of 2	
Mr. Ravindra Kulkarni	Yes	11 of 11	8 of 8	6 of 6	4 of 4	1 of 1	N. A.	
Mr. Richard Saldanha	Yes	11 of 11	8 of 8	6 of 6	4 of 4	N. A.	N. A.	
Ms. Sukanya Kripalu	Yes	11 of 11	8 of 8	6 of 6	N. A.	N. A.	N. A.	
Mr. Prashant Panday*	Yes	8 of 9	N. A.	N. A.	3 of 3	1 of 1	1 of 1	
Mr. N. Subramanian	Yes	10 of 11	N. A.	N. A.	1 of 1	N. A.	2 of 2	

<sup>\*</sup>resigned with effect from January 31, 2023

Apart from receiving the director's remuneration, none of the above referred Independent Non-Executive Directors have any material pecuniary relationships or transactions with the Company, its promoters, its directors, its senior management or its holding company, its subsidiaries and associates which may affect their independence.

The Company has not entered into any materially significant transactions with its Promoters, Directors or their relatives or with the Management, etc. that may have potential

conflict with the interest of the Company at large.

# (c) Number of meetings of the Board of Directors held and dates on which held, and date of the last AGM held:

Eleven Board Meetings were held during the financial year under review, the dates of which were: 6 May 2022, 14 June 2022, 15 June 2022, 22 June 2022, 8 August 2022, 31 October 2022, 10 November 2022, 14 December 2022, 27 January 2023, 1 February 2023 and 22 March 2023.



The Twenty Third Annual General Meeting was held on 27 September 2022, which was attended by all the Directors.

As stipulated under Section 149(8) read with Schedule IV of the Act and Regulation 25 of the Listing Regulations, a meeting of the Independent Directors of the Company was held during the financial year under review, without the attendance of Non-Independent Directors and Members of the management. The meeting deliberated on various matters as mandated under Schedule IV of the Act and also:

- reviewed the performance of the Non-Independent Directors and the Board of Directors as a whole.
- reviewed the performance of the Chairman of the Company, taking in to account the views of the Executive Directors and Non-Executive Directors, and.
- assessed the quality, quantity and timeliness of flow of information between the Company Management and the Board of Directors

that is necessary for the Board of Directors to effectively and reasonably perform their duties.

- (d) Disclosure of relationships between directors *inter-se*: None of the Directors are related with each other or key managerial personnel (*inter-se*) within the meaning of the Listing Regulations.
- (e) Number of shares and convertible instruments of the Company held by Non- Executive Directors: None of the Non- Executive Directors hold any equity share of the Company as on March 31, 2023 and as on the date of this Report.
- (f) Weblink where details of familiarization programmes imparted to independent directors is disclosed: As stipulated under Regulation 25 of the Listing Regulations, the Company familiarizes its Independent Directors on their roles, rights, responsibilities, nature of the industry in which the Company operates, business model of the Company, etc. The familiarization programme for Independent Directors is disclosed on the Company's website at: <a href="https://www.enil.co.in/policies-and-code-of-conduct.php">https://www.enil.co.in/policies-and-code-of-conduct.php</a>
- **(g)** The Board has identified the following core skills / expertise/ competencies as required in the context of the Company's business and sector to function effectively and which are available with the Board of Directors:

Name of the Director Skills / expertise/ competencies in specific functional area				
Mr. Vineet Jain  Leadership, Global business, Financial, Business strategy, Media & Entertainment of Understanding Company's business, policies, culture, Behavioral & HR skills				
Mr. N. Kumar	Global business, Financial, strategy			
Mr. Ravindra Kulkarni Legal expertise including international law, corporate law, Governance, Financial, & acquisitions				
Mr. Richard Saldanha	Business strategy, Financial			
Ms. Sukanya Kripalu	Business strategy, Sales & Marketing, advertising and market research			
Mr. N. Subramanian	Media & Entertainment expertise, Business Strategy, Legal, finance, tax expertise, Understanding Company's business, policies, culture, Merger & Acquisition and Capital markets, stakeholders engagement, commercial experience			

### (h) Confirmation about the Independent Directors:

All Independent Directors have given declarations that they meet the criteria of independence as laid down under Section 149 of the Companies Act, 2013 and Regulation 16(1) (b) of the Listing Regulations. In the opinion of the Board, the Independent Directors fulfill the conditions specified in the Listing Regulations and the Companies Act, 2013, and they are independent of the management.

(i) Declaration by the Chief Executive Officer under Regulation 34(3) of the Listing Regulations regarding adherence to the Code of Conduct forms part of the Report on Corporate Governance.

- (j) A compliance certificate as stipulated under Regulation 17(8) of the Listing Regulations was placed before the Board of Directors.
- **(k)** In preparation of the financial statements, the applicable accounting standards have duly been followed and there are no material departures.

#### 3. Audit Committee

The Company recognizes that the Audit Committee is indispensable for ensuring accountability amongst the Board of Directors, the Management and



the Auditors, who are responsible for sound and transparent financial reporting. The Audit Committee is responsible for overseeing the processes related to financial reporting and information dissemination. It assists the Board of Directors (Board) in its responsibility for overseeing the quality and integrity of accounting, auditing and reporting practices of the Company and its compliance with the legal and regulatory requirements. The primary objective of the Audit Committee of the Company is to monitor and effectively supervise the financial reporting process of the Company with a view to ensure accurate, timely and proper disclosures and transparency and integrity of financial reporting.

The constitution, composition, frequency of meetings, terms of reference, role, powers, rights, authority and obligations of the Audit Committee are in conformity with the applicable provisions of the Companies Act, 2013 and Listing Regulations (including any statutory modification(s) or re-enactment or amendments thereof).

### (a) Brief description of terms of reference *inter-alia* includes:

- to recommend to the Board of Directors (Board) all appointments, including the filling of a casual vacancy of an auditor under Section 139 of the Companies Act, 2013.
- to approve other services which auditors can provide to the Company.
- to recommend the appointment, remuneration and terms of appointment of auditors of the Company.
- to review and monitor the auditor's independence and performance, and effectiveness of audit process.
- examination of the financial statement and the auditors' report thereon.
- approval or any subsequent modification of transactions of the Company with related parties including granting omnibus approval for related party transactions.
- scrutiny of inter-corporate loans and investments.
- valuation of undertakings or assets of the Company, wherever it is necessary.
- evaluation of internal financial controls and risk management systems.
- monitoring the end use of funds raised through public offers and related matters.
- may call for the comments of the auditors

- about internal control systems, the scope of audit, including the observations of the auditors and review of financial statement before their submission to the Board and may also discuss any related issues with the internal and statutory auditors and the management of the Company.
- authority to investigate into any matter in relation to aforesaid items or referred to it by the Board and for this purpose shall have power to obtain professional advice from external sources and have full access to information contained in the records of the Company.
- oversee the vigil mechanism and to ensure that the vigil mechanism shall provide for adequate safeguards against victimisation of persons who use such mechanism and make provision for direct access to the chairperson of the Audit Committee in appropriate or exceptional cases and in case of repeated frivolous complaints being filed by a director or an employee, the audit committee may take suitable action against the concerned director or employee including reprimand.
- to formulate the scope, functioning, periodicity and methodology for conducting the internal audit in consultation with the Internal Auditor.
- to take into consideration the qualifications and experience of the individual or the firm proposed to be considered for appointment as auditor and whether such qualifications and experience are commensurate with the size and requirements of the Company, provided that while considering the appointment, the Audit Committee shall have regard to any order or pending proceeding relating to professional matters of conduct against the proposed auditor before the Institute of Chartered Accountants of India or any competent authority or any Court.
- may call for such other information from the proposed auditor as it may deem fit.
- to recommend the name of an individual or a firm as auditor to the Board for consideration.
- to recommend appointment of cost auditor and their remuneration.
- to appoint registered valuers as prescribed under the Companies Act, 2013.
- may invite such of the executives, as it considers appropriate (and particularly the



head of the finance function) to be present at the meetings of the committee, but on occasions it may also meet without the presence of any executives of the Company. The finance director, head of internal audit and a representative of the statutory auditor may be present as invitees for the meetings of the audit committee.

- oversight of the Company's financial reporting process and the disclosure of its financial information to ensure that the financial statement is correct, sufficient and credible.
- approval of payment to statutory auditors for any other services rendered by the statutory auditors.
- reviewing, with the management, the annual financial statements and auditor's report thereon before submission to the Board for approval, with particular reference to:
  - (a) matters required to be included in the Director's Responsibility Statement to be included in the Board's report in terms of clause (c) of sub-section (3) of Section 134 of the Companies Act, 2013
  - (b) changes, if any, in accounting policies and practices and reasons for the same
  - (c) major accounting entries involving estimates based on the exercise of judgment by management
  - (d) significant adjustments made in the financial statements arising out of audit findings
  - (e) compliance with listing and other legal requirements relating to financial statements
  - (f) disclosure any related party of transactions
  - (g) modified opinion(s) in the draft audit
- reviewing, with the management, the quarterly financial statements before submission to the Board for approval.
- reviewing, with the management, the statement of uses/application of funds raised through an issue (public issue, rights issue, preferential issue, etc.), the statement of funds utilized for purposes other than those stated in the offer document/ prospectus/ notice and the report submitted by the monitoring agency monitoring the utilisation of proceeds of a public or rights issue, and

- making appropriate recommendations to the Board to take up steps in this matter.
- reviewing, with the management, performance of statutory and internal auditors, adequacy of the internal control systems.
- reviewing the adequacy of internal audit function, if any, including the structure of the internal audit department, staffing and seniority of the official heading the department, reporting structure coverage and frequency of internal audit.
- discussion with internal auditors of any significant findings and follow up there on.
- reviewing the findings of any internal investigations by the internal auditors into matters where there is suspected fraud or irregularity or a failure of internal control systems of a material nature and reporting the matter to the Board.
- discussion with statutory auditors before the audit commences, about the nature and scope of audit as well as post-audit discussion to ascertain any area of concern.
- to look into the reasons for substantial defaults in the payment to the depositors, debenture holders, shareholders (in case of non-payment of declared dividends) and creditors.
- to review the functioning of the whistle blower/ vigil mechanism.
- approval of appointment of chief financial officer after assessing the qualifications, experience and background, etc. of the candidate.
- monitoring and review of the statement of deviation(s) or variation(s) as per Regulation 32 of the Listing Regulations.
- carrying out any other functions as authorized by the Board of Directors from time to time or as enforced by statutory/ regulatory authorities.

Audit Committee shall mandatorily review the following information:

- management discussion and analysis of financial condition and results of operations.
- statement of significant related party transactions (as defined by the Audit Committee), submitted by management.
- management letters / letters of internal



control weaknesses issued by the statutory auditors.

- internal audit reports relating to internal control weaknesses.
- the appointment, removal and terms of remuneration of the chief internal auditor.
- statement of deviations:
  - quarterly statement of deviation(s) including report of monitoring agency, if applicable, submitted to stock exchange(s) in terms of Regulation 32(1).
  - annual statement of funds utilized for purposes other than those stated in the offer document/prospectus/notice in terms of Regulation 32(7).
- financial statements, in particular, the investments made by the unlisted subsidiary.

#### Powers of Audit Committee inter-alia includes:

- to investigate any activity within its terms of reference.
- to seek information from any employee.
- to obtain outside legal or other professional advice.
- to secure attendance of outsiders with relevant expertise, if it considers necessary.

### (b) Composition, names of members and chairperson:

The Audit Committee comprises of the following Directors as on date of the Report:

- Mr. N. Kumar Chairman (Independent Non-Executive Director)
- Mr. Ravindra Kulkarni (Independent Non-Executive Director)
- Mr. Richard Saldanha (Independent Non-Executive Director)
- Ms. Sukanya Kripalu (Independent Non-Executive Director)

All the Members of the Audit Committee are financially literate and have relevant accounting and financial management expertise as required under the Companies Act, 2013 and Regulation 18 of the Listing Regulations. The Company Secretary acts as the Secretary of the Audit Committee.

### (c) Meetings and attendance during the year:

During the financial year under review, the Audit Committee met eight times, i.e. on 6 May 2022, 22 June 2022, 8 August 2022, 31 October 2022,

10 November 2022, 27 January 2023, 1 February 2023 and 22 March 2023. Details of attendance are furnished at Para (2) (b) ('Board of Directors') of this report.

### 4. Nomination and Remuneration Committee

In pursuance of the Company's policy to consider human resources as its invaluable assets, to harmonize the aspirations of human resources consistent with the goals of the Company and in terms of the provisions of the Companies Act, 2013 and the Listing Regulations, as amended from time to time, the scope and the terms of reference of the Nomination and Remuneration Committee have been adopted by the Board of Directors. Its constitution, composition, quorum requirements, frequency of meetings, terms of reference, role, powers, rights, authority and obligations are in conformity with the applicable provisions of the Companies Act, 2013 and the Listing Regulations (including any statutory modification(s) or re-enactment or amendments thereof).

### (a) Brief description of terms of reference inter-alia includes:

- to identify persons who are qualified to become directors and who may be appointed in senior management in accordance with the criteria laid down, recommend to the Board of Directors (Board) their appointment and removal and to specify the manner for effective evaluation of performance of Board, its committees and individual directors to be carried out either by the Board, by the Nomination and Remuneration Committee or by an independent external agency and review its implementation and compliance.
- to formulate the criteria for determining qualifications, positive attributes and independence of a director and recommend to the Board a policy, relating to the remuneration for the directors, key managerial personnel and other employees.
- while formulating the policy as aforesaid, to ensure that:
  - (a) the level and composition of remuneration is reasonable and sufficient to attract, retain and motivate directors of the quality required to run the Company successfully;
  - (b) relationship of remuneration to performance is clear and meets appropriate performance benchmarks; and



- (c) remuneration to directors, key managerial personnel and senior management involves a balance between fixed and incentive pay reflecting short and longterm performance objectives appropriate to the working of the Company and its goals, provided that such policy shall be disclosed in the Board's report.
- to approve the payment of remuneration as prescribed under Schedule V of the Companies Act, 2013.
- to determine, review and recommend to the Board, the remuneration of the Company's Managing/ Joint Managing/ Managing/Whole time / Executive Director(s), including all elements of remuneration package.
- to determine, review and recommend to the Board, the remuneration of the Company's top executives who are one level below the managing/ joint managing/ executive director(s).
- to formulate, implement, supervise and administer the terms and conditions of the Employee Stock Option Scheme, Employee Stock Purchase Scheme, whether present or prospective, pursuant to the applicable statutory/ regulatory guidelines.
- to formulate the criteria for evaluation of performance of independent directors and the Board of Directors.
- for every appointment of an independent director, to evaluate the balance of skills, knowledge and experience on the Board and on the basis of such evaluation, to prepare a description of the role and capabilities required of an independent director. The person recommended to the Board for appointment as an independent director shall have the capabilities identified in such description. For the purpose of identifying suitable candidates, the Committee may:
  - (a) use the services of an external agencies, if required;
  - (b) consider candidates from a wide range of backgrounds, having due regard to diversity; and
  - (c) consider the time commitments of the candidates
- to devise a policy on diversity of the Board of
- to determine whether to extend or continue

- the term of appointment of independent director, on the basis of the report of performance evaluation of independent director.
- to recommend to the Board, all remuneration. in whatever form, payable to senior management.
- to align key executive and board remuneration with the longer term interests of the Company and its shareholders.
- to ensure a transparent board nomination process with the diversity of thought, experience, knowledge, perspective and gender in the Board.
- to carry out any other functions as authorized by the Board from time to time or as enforced by statutory/ regulatory authorities.

#### (b) Composition, names of members chairperson:

The Nomination and Remuneration Committee comprises of the following Directors as on date of the Report:

- Mr. N. Kumar Chairman (Independent Non-Executive Director)
- Mr. Ravindra Kulkarni (Independent Non-Executive Director)
- Mr. Richard Saldanha (Independent Non-**Executive Director)**
- Ms. Sukanya Kripalu (Independent Non-Executive Director)
- Mr. Vineet Jain (Non-Executive Director)

### (c) Meetings and attendance during the year:

During the financial year under review, the Committee met six times, i.e. on 6 May 2022, 22 June 2022, 8 August 2022, 31 October 2022, 27 January 2023 and 22 March 2023. Details of attendance are furnished at Para (2) (b) ('Board of Directors') of this report.

### (d) Performance evaluation criteria for independent directors:

The Nomination & Remuneration Policy followed by the Company rewards people based on criteria such as the responsibilities shouldered by the person, his/ her academic and experience profile, his/her performance vis-à-vis set Key Result Areas (KRAs), the financial results of the Company and industry benchmarks. Through its Nomination & Remuneration Policy, the Company endeavors to attract, retain, develop and motivate its highly skilled



and dedicated workforce. Independent Directors are evaluated based on various parameters such as integrity, qualification, experience, objectivity, leadership qualities, professional and business standing, responsiveness, engagement level, etc. The Nomination & Remuneration Policy, which also covers the performance evaluation criteria for the directors, is appended as Annexure A to the Board of Directors' Report.

#### 5. Stakeholders Relationship Committee

The Company has always valued its investors' and stakeholders' relationships. In order to look in to various aspects of interest of shareholders and to ensure the proper and speedy redressal of stakeholders' grievances, the Stakeholders Relationship Committee is constituted. Its constitution, composition, quorum requirements, frequency of meetings, terms of reference, role, powers, rights, authority and obligations are in conformity with the applicable provisions of the Companies Act, 2013 and the Listing Regulations (including any statutory modification(s) or re-enactment or amendments thereof).

### (a) Name of the non – executive director heading the Committee:

The Committee is headed by the Independent Non- Executive Director and comprises of the following Directors as on the date of this Report:

- Mr. Richard Saldanha Chairman (Independent Non- Executive Director)
- Mr. Ravindra Kulkarni (Independent Non-Executive Director)
- Mr. N. Subramanian (Executive Director & Group CFO)

#### (b) Name and designation of Compliance Officer:

Mr. Mehul Shah, EVP - Compliance & Company Secretary is the Compliance Officer of the Company. (e-mail ID: <a href="mailto:mehul.shah@timesgroup.com">mehul.shah@timesgroup.com</a>)

### (c) Details of the shareholders' complaints:

Number of shareholders' complaints/ queries, etc. received during the financial year 2022-2023	24	
Number of complaints/ queries, etc. not resolved to the satisfaction of shareholders	0	
resolved to the satisfaction of shareholders		
as on March 31, 2023		
No. of pending complaints/ queries, etc. (The complaints/ queries have been	0	
resolved in consonance with the applicable		
provisions of the relevant rules/ regulations		
and acts for the time being in force)		

### (d) Brief description of terms of reference inter-alia includes:

- to resolve the grievances of the security holders of the Company including complaints related to transfer/ transmission of shares, non-receipt of annual report, non-receipt of declared dividends, issue of new/duplicate certificates, general meetings etc.
- to review the measures taken for effective exercise of voting rights by shareholders.
- to review the adherence to the service standards adopted by the Company in respect of various services being rendered by the Registrar & Share Transfer Agent.
- to review the various measures and initiatives taken by the Company for reducing the quantum of unclaimed dividends and ensuring timely receipt of dividend warrants/ annual reports/ statutory notices by the shareholders of the Company.
- to supervise the process relating to transfer, transmission, transposition, split, consolidation of securities.
- to issue the duplicate share certificate(s) and supervise the process.
- to supervise the process relating to consider re-materialization / de-materialization requests.
- to implement and monitor the Company's Code of Conduct for Prohibition of Insider Trading in conformity with the Securities and Exchange Board of India (Prohibition of Insider Trading) Regulations, 2015, as amended.
- to make recommendations to improve service levels for stakeholders.
- to carry out any other functions as authorized by the Board of Directors from time to time or as enforced by statutory/ regulatory authorities.

### (e) Meetings during the year:

During the financial year under review, the Committee met four times, i.e. on 6 May 2022, 8 August 2022, 10 November 2022, and 1 February 2023. Details of attendance are furnished at Para (2) (b) ('Board of Directors') of this report.

### 6. Risk Management Committee:

The Company has adopted Risk Management Policy pursuant to the provisions of Section 134 and all other applicable provisions of the Companies Act, 2013 and Listing Regulations. The Company has a strong Enterprise Risk Management framework which is administered by the Senior Management team and



monitored by the Risk Management Committee. Senior Management team and Risk Management Committee periodically review the risk events that could affect the Company and initiates appropriate mitigation procedures and also reviews the progress made with respect to the mitigation plans and the effectiveness of the same in addressing the relevant risk. The Company has procedures in place to inform the Board Members about the risk assessment and minimization procedures. These procedures are periodically reviewed to ensure that the management controls risk through means of a properly defined framework. The Company's internal control systems are commensurate with the nature and size of its business. These are tested and reported by the Statutory as well as Internal Auditors. Significant audit observations and follow up actions thereon are reported to the Audit Committee.

### (a) Brief description of terms of reference inter-alia includes:

- to formulate a detailed risk management policy which shall include:
  - a framework for identification of internal and external risks specifically faced by the listed entity, in particular including financial, operational, sectoral, sustainability (particularly, ESG related risks), information, cyber security risks or any other risk as may be determined by the Committee.
  - measures for risk mitigation including systems and processes for internal control of identified risks.
  - business continuity plan.
- to ensure that appropriate methodology, processes and systems are in place to monitor and evaluate risks associated with the business of the Company.
- to monitor and oversee implementation of the risk management policy, including evaluating the adequacy of risk management systems.
- to periodically review the risk management policy, at least once in two years, including by considering the changing industry dynamics and evolving complexity.
- to keep the board of directors informed about the nature and content of its discussions, recommendations and actions to be taken.
- the appointment, removal and terms of remuneration of the Chief Risk Officer (if any) shall be subject to review by the Risk

Management Committee.

- to monitor and review the risk management
- to carry out any other functions as authorized by the Board of Directors from time to time or as stipulated by statutory/ regulatory authorities.
- the Risk Management Committee shall coordinate its activities with committees, in instances where there is any overlap with activities of such committees, as per the framework laid down by the board of directors.

#### (b) Composition, names of members and chairperson:

The Risk Management Committee comprises of the following Directors as on date of the Report:

- Mr. Vineet Jain Chairman (Non-Executive Director)
- Mr. N. Kumar (Independent Non-Executive Director)
- Mr. N. Subramanian (Executive Director & Group CFO)
- Mr. Yatish Mehrishi (Chief Executive Officer)

### (c) Meetings and attendance during the year:

During the financial year under review, Risk Management Committee met two times, i.e. on 8 August 2022 and 1 February 2023. Details of attendance are furnished at Para (2) (b) ('Board of Directors') of this report.

#### **Remuneration of Directors**

### (a) Pecuniary relationship or transactions of the non - executive directors vis-à-vis the Company:

During the financial year under review, the Company has paid ₹ 9.50 lakhs as fees for professional services to Khaitan & Co., a firm in which the Company's Director, Mr. Ravindra Kulkarni is a partner. However, the association of Khaitan & Co. cannot be said to be a material association as the fees paid by the Company to Khaitan & Co. was less than 0.1% of the total professional fees earned by the Khaitan & Co. during the financial year 2022-23.

Apart from reimbursement of expenses incurred in the discharge of duties, the remuneration that the Directors were entitled to under the Act as the Non-Executive Directors and professional fees paid to Khaitan & Co. as stated above for professional services rendered to the Company, none of the Non-Executive Directors have any other pecuniary relationships or transactions with the Company, its Subsidiaries or Associates or



their Promoters or Directors during the financial year under review. None of the Directors of your Company are inter-se related to each other.

### (b) Criteria for making payments to Non- Executive Directors:

Independent Directors of the Company have been paid sitting fees as tabulated below per meeting, subject to deduction of applicable taxes, levies, etc., if any, for attending:

For attending the meeting of:	Sitting fees per meeting (in ₹)
Board of Directors	₹ 1,00,000
Audit Committee	₹ 75,000
Nomination and Remuneration Committee	₹ 75,000
Corporate Social Responsibility Committee	₹ 20,000

Remuneration/ commission amount has been provided for the financial year 2022-2023 based on the time and contribution committed by the independent board members.

The remuneration structure is in line with the practices followed by similar sized companies, keeping in view the role, responsibilities and contribution of the Non- Executive Directors, read with the Company's Nomination and Remuneration Policy, which is available at the Company's website at: <a href="https://www.enil.co.in">https://www.enil.co.in</a> at web link: <a href="https://www.enil.co.in/policies-and-code-of-conduct.php">https://www.enil.co.in/policies-and-code-of-conduct.php</a> and also appended as Annexure A to the Board of Directors' Report.

### (c) Disclosures with respect to remuneration:

Details of sitting fees and remuneration/commission for the financial year 2022-2023:

(₹ in lakhs)

Name of the Non- Executive Directors	Sitting Fees	Remuneration/ Commission
Mr. Vineet Jain @	Nil	Nil
Mr. N. Kumar *	21.50	1.00
Mr. Ravindra Kulkarni *\$	21.70	1.00
Mr. Richard Saldanha *	21.50	1.00
Ms. Sukanya Kripalu #	21.50	1.00

@ liable to retire by rotation

- \* Reappointed for a term of five consecutive years commencing from August 12, 2019
- # Reappointed for a term of five consecutive years commencing from May 23, 2023
- \$ The sitting fees and remuneration/ commission were paid/ payable to Khaitan & Co., in which Mr. Ravindra Kulkarni is a partner

Independent Directors are not liable to retire by rotation under the Companies Act, 2013.

During the financial year under review, the Company does not have any scheme for grant of stock options.

Details of remuneration paid to Mr. Prashant Panday, Managing Director and Mr. N. Subramanian, Executive Director & Group CFO during the year 2022-2023 are given below:

(₹ in lakhs)

Particulars	Mr. Prashant Panday	Mr. N. Subramanian	
Salary	394.54	417.56	
Value of perquisites	10.50	2.61	
Total	405.04	420.17	

### Notes:

- Mr. Prashant Panday resigned as the Managing Director (and Director) with effect from January 31, 2023.
- Present term of appointment of Mr. N. Subramanian is for a period of five years with effect from November 2, 2018 till November 1, 2023 on various terms and conditions, including remuneration as approved by the members at their meeting held on August 5, 2019.
- Appointment, terms, conditions and payment of remuneration to the Managing Director and Whole-time / Executive Director are governed by the resolution(s) passed by the Nomination and Remuneration Committee, Board of Directors and Members of the Company and approval from the Central Government, if and to the extent applicable and required. The remuneration structure comprises salary, incentive, allowances, perquisites, bonus, profit related commission, deferred cash incentive, performance based remuneration, contribution to provident fund, pension scheme, national pension scheme, annuity fund, superannuation fund, etc.
- The aforesaid appointment may be terminated by either party by giving to other party not less than three months' prior notice in writing of such termination or payment in lieu of notice.
- Mr. Prashant Panday is holding 21900 equity shares of the Company as on the date of this Report. Mr. N. Subramanian does not hold any equity shares of the Company as on the date of this Report.
- The Company does not have any scheme for



- grant of stock options to the employees or directors of the Company.
- Mr. Prashant Panday and Mr. N. Subramanian do not receive any remuneration or commission from the Company's holding or
- subsidiary companies.
- Their period of office shall be liable to determination by retirement of directors by

### 8. General Body Meetings

### (a) Annual General Meetings:

Details of the location and time, where last three Annual General Meetings (AGMs) held and the special resolutions passed thereat are as follows:

Year, Date and Time	Location	Special Resolution(s) passed		
FY 2021-2022 Twenty Third AGM held on September 27, 2022 at 3.00 p.m.	AGM was held through Video Conference ('VC')/ Other Audio Visual Means ('OAVM'). The venue of the meeting was deemed to be the Registered Office of the Company at 'A' Wing, 4 <sup>th</sup> Floor, Matulya Centre, Senapati Bapat Marg, Lower Parel (West), Mumbai - 400013, India	<ul> <li>Regarding issue of non- convertible debentures, bonds, debt securities, etc. or private placement basis.</li> </ul>		
FY 2020-2021 Twenty Second AGM held on September 28, 2021 at 3.00 p.m.	AGM was held through Video Conference ('VC')/ Other Audio Visual Means ('OAVM'). The venue of the meeting was deemed to be the Registered Office of the Company at 'A' Wing, 4 <sup>th</sup> Floor, Matulya Centre, Senapati Bapat Marg, Lower Parel (West), Mumbai - 400013, India	<ul> <li>Regarding issue of non-convertible debentures, bonds, debt securities, etc. on private placement basis.</li> <li>Regarding reappointment of Mr. Prashant Panday-Managing Director &amp; CEO.</li> <li>Regarding payment of minimum remuneration to Mr. N. Subramanian, Executive Director &amp; Group CFO, in case the Company has no profits or its profits are inadequate.</li> <li>Regarding payment of minimum remuneration to non-executive directors, in case the Company has no profits or its profits are inadequate.</li> </ul>		
FY 2019-2020 Twenty First AGM held on September 23, 2020 at 3.00 p.m.	AGM was held through Video Conference ('VC')/ Other Audio Visual Means ('OAVM'). The venue of the meeting was deemed to be the Registered Office of the Company at 'A' Wing, 4 <sup>th</sup> Floor, Matulya Centre, Senapati Bapat Marg, Lower Parel (West), Mumbai - 400013, India	<ul> <li>Regarding issue of non- convertible debentures, bonds, debt securities, etc. on private placement basis.</li> <li>Regarding payment of remuneration to non-executive directors.</li> </ul>		

### (b) Resolutions passed last year through Postal Ballot:

No resolution was passed through postal ballot voting process during the financial year 2021-22.

On April 26, 2023, below stated two special resolutions were passed through postal ballot voting process:

Sr. No.	Type of Resolution	Brief particulars
1	Special Resolution	Regarding reappointment of Ms. Sukanya Kripalu (DIN: 06994202) as the Independent Director.
2	Special Resolution	Regarding appointment of Mr. Yatish Mehrishi (PAN: AEXPM1887N) as the Manager

### Details of voting pattern:

Sr.	Ballots Received	Total Shares	Favour		Against		
No.		_	Ballots	Votes	Ballots	Votes	
1	74	3,84,75,780	72	3,84,75,735	2	45	
2	74	3,84,75,780	72	3,84,75,735	2	45	



(c) Person who conducted the aforesaid postal ballot exercise:

Mrs. Pooja Jain, Practicing Company Secretary (Membership No: F8160) - Partner of M/s. VPP & Associates conducted the aforesaid Postal Ballot remote e-voting process in a fair and transparent manner

(d) Whether any special resolution is proposed to be conducted through postal ballot: No.

### (e) Procedure for postal ballot:

Pursuant to the provisions of Section 110 of the Companies Act, 2013 and all other applicable provisions of the Companies Act, 2013 and the Companies (Management and Administration) Rules, 2014 and all other applicable rules made under the Companies Act, 2013 (including any statutory modification(s) or re-enactment thereof from time to time) read with the Listing Regulations and Ministry of Corporate Affairs ('MCA') General Circulars No. 14/2020 dated April 8, 2020, 17/2020 dated April 13, 2020 and 11/2022 dated December 28, 2022 read with other relevant circulars, the Company had provided to its members the facility to cast their votes by way of Postal Ballot, only through remote e-voting on the special resolution as stated above. The Company had appointed KFin Technologies Limited (formerly known as KFin Technologies Private Limited) ('R&TA'/ 'KFinTech') for facilitating e-voting.

Postal Ballot Notice and results of the Postal Ballot Voting were uploaded on the Company's website: <a href="http://enil.co.in/postal-ballot.php">www.enil.co.in</a> at url: <a href="http://enil.co.in/postal-ballot.php">http://enil.co.in/postal-ballot.php</a>

### 9. Means of Communication

### (a) Quarterly results:

Quarterly/ Half yearly/ Annual results are regularly submitted to the Stock Exchanges where the securities of the Company are listed pursuant to the Listing Regulations requirements and are published in the newspapers. The financial results are also displayed on the Company's website i.e. www.enil.co.in

#### (b) Newspapers wherein results normally published:

Financial Express (English) and Loksatta (Marathi, the regional language).

- (c) Any Website, where displayed: www.enil.co.in
- (d) Whether Website also displays official news releases:

The Company has maintained a functional website

[www.enil.co.in] containing basic information about the Company e.g. details of its business, financial information, shareholding pattern, codes, compliance with corporate governance, contact information of the designated officials of the Company who are responsible for assisting and handling investor grievances, etc.

### (e) Presentations made to institutional investors or to the analysts:

The presentations made to institutional investors/ analysts are posted on the Company's website i.e. <u>www.enil.co.in</u>

#### 10. General Shareholder Information

### (a) Annual General Meeting (AGM):

Day, Date and time: Friday, September 22, 2023; 3.00 p.m.

Venue: AGM through Video Conference /
Other Audio Visual Means. Venue of
the meeting shall be deemed to be
the Registered Office of the Company
at 'A' Wing, 4th Floor, Matulya Centre,
Senapati Bapat Marg, Lower Parel (West),
Mumbai - 400013.

- (b) Financial year: April 1, 2022 to March 31, 2023.
- (c) Dividend Payment Date: The Dividend, if declared at the AGM, would be paid/ dispatched on/after September 23, 2023. The Register of Members and Share Transfer Books of the Company will remain closed from Saturday, September 16, 2023 to Friday, September 22, 2023, both days inclusive, for taking record of the Members of the Company for the purpose of AGM and determining the names of the Members eligible for dividend on equity shares, if declared at the AGM. Record date for the purpose of dividend payment is Friday, September 15, 2023.
- (d) Name and address of stock exchanges at which the Company's securities are listed: The Company's shares are listed on the BSE Phiroze Jeejeebhoy Towers, Dalal Street, Mumbai 400 001 and NSE- Exchange Plaza, Plot No. C/1, G Block, Bandra Kurla Complex, Bandra (East), Mumbai 400 051. The Company has paid the applicable annual listing fees to BSE and NSE.

### (e) Stock code:

BSE Scrip Code	532700	
NSE Trading Symbol	ENIL	
ISIN Number for NSDL & CDSL	INE265F01028	



### (f) Market Price Data: High, Low during each month in last financial year\*

The performance of the equity shares of the Company on BSE and NSE depicting the liquidity of the Company's equity shares for the financial year ended on March 31, 2023, on the said exchanges, is as follows:

#### Stock Market data - BSE

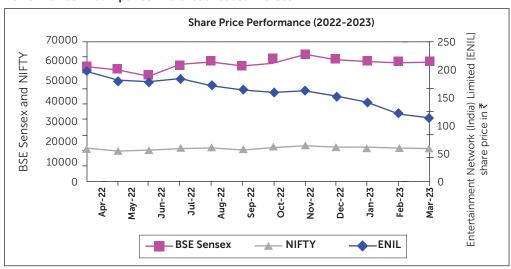
Month	Open Price (₹)	High Price (₹)	Low Price (₹)	Close Price (₹)	No. of shares	Total Turnover (₹ in lakhs)
April-22	208.00	230.00	192.50	197.05	49296	102.73
May-22	204.90	227.00	172.00	180.60	112446	231.78
June-22	183.00	192.10	161.90	178.35	7414	12.95
July-22	175.05	189.00	172.70	183.50	7304	13.18
August-22	185.40	190.15	166.20	172.10	19035	33.15
September-22	172.80	184.20	158.00	164.50	25749	43.87
October-22	163.75	191.00	155.95	160.70	13166	21.59
November-22	162.35	168.60	145.05	162.10	36680	57.86
December-22	161.50	162.40	144.85	153.00	35708	55.43
January-23	154.50	156.50	133.00	142.80	147888	205.38
February-23	147.25	149.10	121.15	123.10	199947	263.73
March-23	124.90	134.00	109.70	115.95	300709	352.01

### Stock Market data - NSE

Month	Open Price (₹)	High Price (₹)	Low Price (₹)	Close Price (₹)	No. of shares	Total Turnover (₹ in lakhs)
April-22	207.65	222.95	191.55	196.20	985709	2034.01
May-22	195.70	227.00	171.45	181.45	1976712	4068.37
June-22	183.80	192.00	162.05	177.55	242822	427.57
July-22	173.00	190.00	172.10	183.90	286859	521.19
August-22	186.60	192.55	162.40	172.20	542633	959.44
September-22	172.30	184.40	157.55	166.25	721144	1240.49
October-22	165.00	170.15	155.20	160.85	295294	480.79
November-22	162.45	167.95	144.80	163.40	710744	1124.89
December-22	163.40	164.10	145.10	153.75	656120	1022.51
January-23	153.75	157.00	133.90	142.95	399318	573.99
February-23	144.35	149.50	121.40	123.25	551017	731.98
March-23	123.00	135.00	110.00	116.80	1303602	1565.68

<sup>\* (</sup>Source: This information is compiled from the data available on the website of BSE and NSE)

### (g) Performance in comparison to broad-based indices:





### (h) In case the securities are suspended from trading, reason thereof:

Not applicable, since the securities of the Company have not been suspended from trading.

#### (i) Registrar and Share Transfer Agents (R&TA):

KFin Technologies Limited (Formerly known as KFin Technologies Private Limited): Unit: Entertainment Network (India) Limited, Selenium Building, Tower B, Plot 31-32, Gachibowli, Financial District, Nanakramguda, Hyderabad- 500032. E-mail: <a href="mailto:einward.ris@kfintech.com">einward.ris@kfintech.com</a>, Phone: 040-67162222; Toll Free no.: 1800-309-4001.

On March 17, 2022, the Company has been informed by the Company's Registrar & Share Transfer Agent that pursuant to conversion of its status from private limited company to public limited company, its name has been changed from 'KFin Technologies Private Limited' to 'KFin Technologies Limited'.

### (j) Share Transfer System:

Pursuant to the Listing Regulations, the Board of Directors of the Company, in order to expedite the process, has delegated the power of approving transfer, transmission, dematerialisation etc. of the securities of the Company to the R&TA. The Company obtains an annual certificate from the Practicing Company Secretary as per the requirement of Regulation 40(9) of Listing Regulations and the same is filed with the Stock Exchanges and available on the website of the Company. In terms of amended Regulation 40 of the Listing Regulations, requests for effecting transfer of securities shall not be processed unless the securities are held in the dematerialised form with a depository. Further, SEBI has made it mandatory for listed companies to issue securities in dematerialised form only while processing any investor service requests viz. issue of duplicate share certificates, exchange/ sub-division/ splitting/consolidation of securities, transmission/ transposition of securities. SEBI has clarified that listed entities/ RTAs shall now issue a Letter of Confirmation in lieu of the share certificate while processing any of the aforesaid investor service request. In view of the above and to avail various benefits of dematerialisation, Members holding shares in physical form are advised to convert physical shares in dematerialise form.

### (k) Distribution of shareholding as on March 31, 2023:

Category	No. of Members	% of Members	<b>Total Shares</b>	% of shares
1 - 5000	15391	98.71	3503982	7.35
5001 - 10000	103	0.66	708655	1.49
10001 - 20000	45	0.29	632024	1.33
20001 - 30000	16	0.10	391071	0.82
30001 - 40000	3	0.02	104226	0.22
40001 - 50000	7	0.04	317549	0.66
50001 - 100000	9	0.06	605264	1.27
100001 & Above	18	0.12	41407644	86.86
Total	15592	100.00	47670415	100.00

### Shareholding pattern of the Company (as on March 31, 2023):

Category Category of shareholder code		Number of shareholders	Total Number of shares	Total shareholding as a percentage of total number of shares	
(A)	Shareholding of Promoter and Promoter Group				
(1)	Indian (Bodies Corporate) *	1	33918400	71.15	
(2)	Foreign	0	0	0	
	Total Shareholding of Promoter and Promoter Group	1	33918400	71.15	



**Statutory Reports** 

Category code	Category of shareholder	Number of shareholders	Total Number of shares	Total shareholding as a percentage of total number of shares
(B)	Public shareholding			
(1)	Institutions			
	Mutual Funds	1	1593694	3.34
	Alternate Investment Funds	2	546364	1.15
	Foreign Portfolio Investors Category I	8	2684367	5.63
	Foreign Portfolio Investors Category II	1	63555	0.13
	Insurance Companies	1	286796	0.60
	Total:	13	5174776	10.85
(2)	Non-institutions			
	Individual shareholders	14399	6948698	14.58
	Trust	3	19409	0.04
	HUF	500	247514	0.52
	Non-resident Indians	532	695482	1.46
	Foreign Portfolio Investors	1	60	0.00
	Clearing members		4397	0.01
	Bodies corporates	131	656815	1.38
	IEPF	1	4864	0.01
	Total:	15578	8577239	18.00
	Total Public Shareholding	15591	13752015	28.85
(C)	Shares held by Custodians and against which	0	0	0.00
	Depository Receipts have been issued			
	GRAND TOTAL (A)+(B)+(C)	15592	47670415	100.00

<sup>\*</sup> The Indian Promoter: Bennett, Coleman and Company Limited.

As on March 31, 2023 and as on the date of this report, none of the Promoter or Promoter's Group of the Company have encumbered any shares of the Company.

### (l) Dematerialization of shares and liquidity:

99.99% of the paid up equity share capital of the Company is in dematerialized form as on March 31, 2023. Trading in equity shares of the Company is permitted only in dematerialized form as per the notification issued by Securities and Exchange Board of India. The trading / liquidity details are given in para (f) hereinbefore.

Details of shares held in dematerialized form and

physical mode as on March 31, 2023:

Sr.	Description	No. of	Shares	% to
No.		Holders		Equity
1	PHYSICAL	5	244	0.00
2	NSDL	9229	44000345	92.30
3	CDSL	6656	3669826	7.70
	Total:	15890	47670415	100.00

- (m) Outstanding global depository receipts or american depository receipts or warrants or any convertible instruments, conversion date and likely impact on Equity: Nil.
- (n) Commodity price risk or foreign exchange risk and hedging activities: Not applicable.

### (o) Location of Radio stations:

Sr.	Radio Station	Address
No.		
1	Ahmedabad -1 (98.3)	The Times of India Press Premises, Vejalpur, Ahmedabad - 380015.
2	Ahmedabad -2 (104)	Ahmedabad Hub
3	Akola - (95)	Aurangabad Hub
4	Amravati - (92.1)	Aurangabad Hub
5	Amritsar - (104.8)	Signature Tower, 6th Floor, SCO No. 93, Amritsar Dist. Shopping Complex, Ranjit Avenue,
		Near Passport Office, Amritsar, Punjab - 143001.



Sr. No.	Radio Station	Address
6	Asansol - (95)	Kolkata Hub
7	Aurangabad - (98.3)	# F8, 9, 10, 5 <sup>th</sup> floor, Aurangabad Business Centre Adalat road, Opp. Session court, Aurangabad - 431005.
8	Bengaluru - 1 (98.3)	#39/2, 3 <sup>rd</sup> Floor, Sagar Building, Bannerghatta Road, Bengaluru - 560029.
9	Bengaluru - 2 (95)	Bengaluru Hub
10	Bharuch - (92.3)	Ahmedabad Hub
11	Bhavnagar - (95)	Ahmedabad Hub
12	Bhopal - (98.3)	2 <sup>nd</sup> Floor, C P Square, 2 Malviya Nagar, Opp. Raj Bhawan, Bhopal - 462003.
13	Chandigarh - (98.3)	Plot No. 149, 3 <sup>rd</sup> floor, Industrial Area Phase-1, Chandigarh - 160002.
14	Chennai - (98.3)	6 <sup>th</sup> Floor, No. 17, Kochar Towers, Venkata Narayana Road, T Nagar, Chennai - 600017.
15	Coimbatore - (98.3)	1547, 8th Floor, Classic Towers, Trichy Road, Coimbatore - 641018.
16	Delhi - (98.3)	Times Center, Plot No. 6, 3 <sup>rd</sup> floor, Sector 16 A, Film city Noida, Uttar Pradesh - 201301.
17	Durg- Bhilai Nagar (91.9 FM)	Raipur Hub
18	Guwahati - (95)	705,706,707,708,709, Protech Centre, 7 <sup>th</sup> floor, Ganeshguri, G.S. Road, Guwahati - 781006, Assam.
19	Hubli Dharwad - (98.3)	301, 3 <sup>rd</sup> Floor, Nirvana Tradewinds, Opposite Hosur Bus Depot, P. B. Road Hubli - 580029.
20	Hyderabad -1 (98.3)	Office No 909 - 910 Manjeera Trinity, K P H B Phase 3, Kukatpally, Hyderabad, Telangana - 500072.
	Hyderabad-2 (95)	Hyderabad Hub
	Hyderabad-3 (104)	Hyderabad Hub
	Indore - (98.3)	9 <sup>th</sup> Floor, Industry House 15, A. B. Road, Indore - 452001.
	Jabalpur - (98.3)	2 <sup>nd</sup> Floor, Parvati Plaza, 89 BCD, Scheme No. 5, Vijay Nagar, Jabalpur - 482002.
	Jaipur -1 (98.3)	SDC Monarch, Plot No. D-236, Hanuman Nagar D Block, Amarpali Marg, Vaishali Nagar,
		Jaipur - 302021.
	Jaipur -2 (104)	Jaipur Hub
	Jalandhar - (98.3)	1 <sup>st</sup> Floor , Orion -123, Sco No -123, Urban Estate phase - 2 Jalandhar - 144022.
28	Jammu - (98.3)	3 <sup>rd</sup> floor, Sai Plaza, Opp. KC Motors, NH1A Bypass Road, Channi Rama, Jammu - 180010.
29	Jamnagar - (95)	Rajkot Hub
30	Jhansi - (104.8)	Lucknow Hub
31	Jodhpur - (104.8)	Man Meera Tower, Akhalia Circle, Chopasni Road, Jodhpur - 342001.
32	Junagadh - (95)	Rajkot Hub
33	Kanpur -1 (98.3)	Office No. 101, 102, 103, 104, 105, 1st Floor, Krishna Tower, 15/63 Civil Lines, Kanpur - 208001.
34	Kanpur -2 (91.9)	Kanpur Hub
35	Kochi - (104)	2 <sup>nd</sup> Floor, KBS Safa Plaza, Geethanjali Junction, Vyttila P.O, Cochin - 682019.
36	Kolhapur - (98.3)	301, 3 <sup>rd</sup> Floor, Eternity Square, C.S. No. 2150 A/1A, Tarabai Park, Near R.T.O. Office, E Ward, Kolhapur - 416003.
37	Kolkata - (98.3)	Acropolis Mall, 1858/1, 17 <sup>th</sup> Floor, Rajdanga Main Road, Kolkata - 700107.
38	Kozhikode - (92.7)	1st Floor, Ashwathy Building, Stadium Puthiyara Road, Calicut - 674003.
	Lucknow -1 (98.3)	6 <sup>th</sup> floor, Shalimar Tower, Vibhuti Khand, Gomti Nagar, Lucknow- 226010.
	Lucknow -2 (107.2)	Lucknow Hub
	Madurai - (98.3)	2 <sup>nd</sup> Floor, Natraj Complex, Opp New District Court, 128, Melur Road, K.K.Nagar, Madurai - 625020.
	Mangalore - (98.3)	Inland Ornate, #206, 2 <sup>nd</sup> Floor, Navbharath Circle, Mangalore - 575003.
	Mehsana - (91.9)	Ahmedabad Hub
	Mumbai - (98.3)	3 <sup>rd</sup> & 4 <sup>th</sup> floor, A-wing, Matulya Centre, Senapati Bapat Marg, Lower Parel (West), Mumbai - 400013.
	Mysuru - (104.8)	Bengaluru Hub
	Nagpur -1 (98.3)	Wing A,Unit No. 301 & 302, 3 <sup>rd</sup> floor, I-Park Building, Vidarbha Infotech Pvt. Ltd., Plot No. 28, MIDC
40	Nagpur -1 (96.5)	IT Park Area, Gayatrinagar Road, Parsodi, Nagapur - 440022.
47	Nagpur -2 (91.9)	Nagpur Hub
	Nashik - (98.3)	
		Office No. 305, 306, 3 <sup>rd</sup> Floor, B-Square, Survey No. 726/1, Yeolekar Mala, Near BYK college of commerce Off college road, Nashik - 422005.
	Palanpur - (93.7)	Ahmedabad Hub
	Patiala - (104.8)	Chandigarh Hub
	Patna - (98.3)	4 <sup>th</sup> floor, Lakshmi Apartment, Times of India Building, Frazer Road, Patna - 800001.
52	Puducherry - (104)	Private FM Transmitter Complex, All India radio campus, Indira Nagar, Gorimabu, Puducherry - 605602.



Sr.	Radio Station	Address
No.		
53	Pune - 1 (98.3)	10th Floor, The Business Plaza, Koregaon Park Annex, Adj. Hotel Westinn, Mundwa Road, Ghorpadi,
		Pune - 411001.
54	Pune -2 (104.2)	Pune Hub
55	Raigarh - (91.9)	Raipur Hub
56	Raipur - (98.3)	1st Floor, Chawla Towers, Shankar Nagar, Near Bottle House, Raipur, Chhattisgarh - 492007.
57	Rajahmundry - (91.1)	Hyderabad Hub
58	Rajkot - (98.3)	Property No. 23-24/P, Radhika House, 3 <sup>rd</sup> Floor, Near Kinnari Flats, Opp. Princess School,
		Kalawad Road, Rajkot - 360007.
59	Shillong - (91.1)	2 <sup>nd</sup> Floor, Hariketi Building, Lummawrie, Laitumkhrah, Shillong - 793003.
60	Shimla - (104.8)	Chandigarth Hub
61	Siliguri - (98.3)	Kolkata Hub
62	Srinagar - (98.3)	Hyderpora Complex, Hyderpora, NH 1A, Bypass Road, Opposite Jamkash Vehicleades,
		Srinagar - 190014.
63	Surat -1 (98.3)	1201-1202, 12 <sup>th</sup> floor, Pramukh Orbit-2, Beside Cellestial Dreams, Town Planning scheme no.5 (Vesu - Bhirmad) Canal Road, Surat - 395007.
64	Surat -2 (91.9)	Surat Hub
65	Tiruchirappalli - (95)	SH1, Sanjay Arcade, Indian Bank Colony, K. K. Nagar Main Road, Trichy - 620021.
66	Tirunelveli - (95)	Madurai Hub
67	Trivandrum - (98.3)	3 <sup>rd</sup> floor Oban square, Opposite Heera Kinara and Classic Main Entrance, Kesavadasapuram - Ulloor Road, Thiruvananthapuram, Kerala - 695004.
68	Ujjain - (91.9)	Indore Hub
69	Vadodara - (98.3)	904-905A, 9 <sup>th</sup> Floor, Neptune Edge, Neptune Campus, Dr. Vikram Sarabhai Marg, Vadiwadi,
		Vadodara - 390007.
70	Varanasi - (98.3)	S. R. Complex, D59/45 B, Mahmoorganj, Opp. FITT JEE Varanasi - 221010.
71	Vijayawada - (98.3)	52-1/1-40, 2 <sup>nd</sup> Floor, RG Towers, Plot No. 24, Veterinary Colony, Service Road, Near NTR Health
		University Signal, Vijaywada, Andhra Pradesh - 520007.
72	Visakhapatnam - (98.3)	5 <sup>th</sup> Floor, ELBEE Classic, D. No: 49-24-55, Shankarmatam Road, Visakhapatnam - 530016.
73	Warangal - (91.9)	Hyderabad Hub

### (p) Address for correspondence:

### **Investor Correspondence:**

(a) For share transfer / dematerialisation of shares/ other queries relating to the securities:

KFin Technologies Limited (Formerly known as KFin Technologies Private Limited), Unit: Entertainment Network (India) Limited, Selenium Tower B, Plot 31-32, Gachibowli, Financial District, Nanakramguda, Hyderabad-500032. E-mail: <a href="mailto:einward.ris@kfintech.com">einward.ris@kfintech.com</a>, Phone: 040-67162222; Toll Free no.: 1800-309-4001.

(b) For queries on Annual Report or investors' assistance:

Mr. Mehul Shah, EVP - Compliance & Company Secretary,

Corporate Office: 14<sup>th</sup> Floor, Trade World, D Wing, Kamala Mills Compound, Senapati Bapat Marg, Lower Parel (West), Mumbai – 400 013. Ph: 022 – 67536983.

Investors can register their complaints/

grievances at the Company's e-mail id: <a href="mailto:enil.investors@timesgroup.com">enil.investors@timesgroup.com</a>

The aforesaid e-mail id and other relevant details have been displayed on the website of the Company i.e. <u>www.enil.co.in</u>.

### (q) Credit ratings:

CRISIL has reaffirmed their credit ratings in respect of the Company's debt instruments and bank facilities. The credit ratings assigned and the amount for which ratings have been assigned are tabulated below:

Total Bank Loan Facilities Rated	₹100 Crore
Long Term Rating	CRISIL AA+/Stable (Reaffirmed)
Short Term Rating	CRISIL A1+ (Reaffirmed)
₹50 Crore	CRISIL AA+/Stable
Non-Convertible	(Reaffirmed)
Debentures	
₹ 300 Crore	CRISIL A1+ (Reaffirmed)
Commercial	
Paper	



The rating rationale issued by CRISIL can be accessed at the link:

https://www.crisilratings.com/mnt/winshare/Ratings/RatingList/RatingDocs/EntertainmentNetworkIndiaLimited\_February%2028,%202023\_RR\_312431.html

#### 11. Other Disclosures

(a) Disclosures on materially significant related party transactions that may have potential conflict with the interests of the Company at large:

During the financial year under review, there were no materially significant related party transactions with the Promoters, Directors, etc. that may have potential conflict with the interests of the Company at large. The related party transactions are entered into based on business exigencies such as synergy in operations, profitability, market share enhancement etc. and are intended to further the Company's interests.

Details of the *Material Related Party Transactions*, i.e. transactions with a related party exceeding rupees one thousand crore or ten percent of the annual consolidated turnover of the Company as per the last audited financial statements of the Company- whichever is lower, entered by the Company during the financial year under review is attached as *Annexure F* to the Board of Directors' Report in the Form AOC 2, as required under Section 134(3) (h) of the Act. The said transactions were entered into in the ordinary course of business and were at an arm's length basis.

(b) Details of non-compliance by the Company, penalties, strictures imposed on the Company by Stock Exchange or SEBI or any statutory authority, on any matter related to capital markets, during the last three years:

There has been no instance of non-compliance by the Company on any matter related to capital markets during the last three years and hence no penalties, strictures have been imposed on the Company by Stock Exchanges or Securities and Exchange Board of India or any other statutory authority.

(c) Details of establishment of vigil mechanism/ whistle blower policy and affirmation that no personnel have been denied access to the Audit Committee:

The Company has a 'Whistle Blower Policy' / 'Vigil Mechanism' in place, details of which have been furnished in the Board of Directors' Report. The Board of Directors affirms and confirms that no personnel has been denied access to the Audit

Committee.

(d) Details of compliance with mandatory requirements and adoption of the nonmandatory requirements:

The Company has complied with all the mandatory requirements of the Schedule V of the Listing Regulations. The status of compliance with the non-mandatory requirements of this clause has been detailed herein.

(e) Web link where policy for determining 'material' subsidiaries is disclosed:

https://www.enil.co.in/policies-and-code-of-conduct.php

(f) Web link where policy on dealing with related party transactions:

https://www.enil.co.in/policies-and-code-of-conduct.php

(g) Disclosure of commodity price risks and commodity hedging activities: Not applicable.

(h) Details of utilization of funds raised through preferential allotment or qualified institutions placement as specified under Regulation 32 (7A):

Not applicable.

- (i) Certificate from Mr. Hemanshu Kapadia, Practising Company Secretary, is attached herewith, which forms part of this report, confirming that none of the directors on the Board of the Company have been debarred or disqualified from being appointed or continuing as directors of companies by the Board (SEBI)/ Ministry of Corporate Affairs or any such statutory authority.
- (j) During the financial year 2022-23, all the recommendations of the Committees of the Board, which were mandatorily required, have been accepted by the Board of Directors.
- **(k)** Total fees for all services paid by the Company and its subsidiaries, on a consolidated basis, to the statutory auditor and all entities in the network firm/network entity of which the statutory auditor is a part:

(₹ In lakhs)

Type of services	FY 2022-23	FY 2021-22
Audit Fees (including audit related services)	51.79	51.27
Other services	13.80	3.00
Reimbursement of expenses	2.14	_
Fees paid to network firm/ network entities	_	22.77
Total	67.73	77.04



- (I) Disclosures in relation to the Sexual Harassment of Women at Workplace (Prevention, Prohibition and Redressal) Act, 2013:
  - (a) number of complaints filed during the financial year 2022-23: One
  - (b) number of complaints disposed of during the financial year 2022-23: One
  - (c) number of complaints pending as on end of the financial year 2022-23: Nil
- (m) Disclosure by the Company and its subsidiaries of 'Loans and advances in the nature of loans to firms/companies in which directors are interested by name and amount': The Company has not given any loans or advances to any firm/ company in which its directors are interested. The information in respect of the loan granted to subsidiary pursuant to Regulation 34 of the Listing Regulations is provided in Notes to the Standalone Financial Statements.
- (n) Details of material subsidiaries: The Company does not have a material subsidiary as on the date of this Report.
- (o) Reconciliation of Share Capital Audit:

A qualified practicing Company Secretary carried out a Share Capital Audit to reconcile the total admitted equity share capital with National Securities Depository Limited [NSDL], Central Depository Services (India) Limited [CDSL] and equity shares held in physical form and the total issued and listed equity share capital. The Share Capital Audit Report confirms that the total issued/ paid up capital is in agreement with the total number of shares in physical form and the total number of dematerialized shares held with NSDL and CDSL. The equity shares of the Company are listed on BSE and NSE.

12. Non-compliance of any requirement of corporate governance report of sub-paras (2) to (10) above, with reasons thereof shall be disclosed

The Company has complied with the requirements of corporate governance report of Para C; sub paras (2) to (10) of the Schedule V of the Listing Regulations.

- 13. Adoption of the discretionary requirements as specified in Part E of the Schedule II of the Listing Regulations
  - (a) The Board

The Company does not defray any expenses of the Chairman's Office.

(b) Shareholder Rights

The Company's quarterly and half-yearly results are furnished to the Stock Exchanges and are also published in the newspapers and on the website of the Company and therefore results were not separately sent to the Members. Quarterly/ Half yearly/ Annual results of the Company are displayed on the website of the Company i.e. www.enil.co.in.

(c) Modified opinion(s) in audit report

The Company is in the regime of financial statements with unmodified audit opinion.

(d) Separate posts of Chairman and the Managing **Director or the Chief Executive Officer** 

The Company has appointed separate persons to the post of the Chairman and the Managing Director or the Chief Executive Officer, such that the Chairman is-

- (a) the non-executive director; and
- (b) not related to the Managing Director or the Chief Executive Officer as per the definition of the term 'relative' defined under the Companies Act, 2013.
- (e) Reporting of Internal Auditor

The Internal Auditor reports directly to the Audit Committee.

14. Disclosures of the compliance with corporate governance requirements specified in regulation 17 to 27 and clauses (b) to (i) of sub - regulation (2) of regulation 46

The Company has complied with the corporate governance requirements specified in regulation 17 to 27 and clauses (b) to (i) of sub - regulation (2) of regulation 46.

Particulars	Regulation Number	Compliance status (Yes/No/NA)
Independent director(s) have been appointed in terms of specified criteria of 'independence' and/or 'eligibility'	16 and 25	Yes



Particulars	Regulation Number	Compliance status (Yes/No/NA)
Composition of the Board of Directors	17	Yes
Appointment of non-executive director who has attained the age of seventy five year		Yes
Meetings of the Board of directors and quorum		Yes
Review of compliance reports		Yes
Plans for orderly succession for appointments		Yes
Code of Conduct		Yes
Fees/ compensation/ remuneration		Yes
Minimum Information		Yes
Compliance Certificate		Yes
Risk Assessment and Risk Management plan		Yes
Performance Evaluation of Independent Directors		Yes
Recommendation of the Board for each item of special business		Yes
Maximum number of directorships	17A	Yes
Composition of the Audit Committee	18	Yes
Presence of Chairman of the Audit Committee at AGM		Yes
Meetings of the Audit Committee, frequency and quorum		Yes
Role of the Audit Committee and information to be reviewed		Yes
Composition of the Nomination & Remuneration Committee	19	Yes
Quorum of the Nomination & Remuneration Committee meeting		Yes
Presence of Chairman of the Nomination & Remuneration Committee at AGM		Yes
Frequency of the Nomination & Remuneration Committee meeting		Yes
Role of the Nomination & Remuneration Committee		Yes
Composition of the Stakeholder Relationship Committee	20	Yes
Presence of Chairman of the Stakeholder Relationship Committee at AGM		Yes
Frequency of the Stakeholder Relationship Committee meeting		Yes
Role of the Stakeholder Relationship Committee		Yes
Composition of the Risk Management Committee	21	Yes
Frequency and quorum of the Risk Management Committee meeting		Yes
Role and responsibilities of the Risk Management Committee		Yes
Vigil Mechanism/ Whistle Blower Policy	22	Yes
Policy for related party transactions (RPT), periodical review and disclosure of RPT	23	Yes
Prior or Omnibus approval of the Audit Committee for all RPT		Yes
Approval for material RPT		Yes
Disclosures of RPT to stock exchanges and publishing on the Company's website		Yes
Composition of the Board of Directors of unlisted material Subsidiary	24	Not Applicable
Other Corporate Governance requirements with respect to subsidiary of listed entity		Yes
Secretarial Audit and Secretarial Compliance Report	24A	Yes



Particulars	Regulation Number	Compliance status (Yes/No/NA)
Obligation with respect to independent directors - Maximum number of directorship and tenure and vacancy thereto and their appointment, reappointment	25	Yes
Meeting of independent directors		Yes
Familiarization of independent directors		Yes
Disclosure of declaration by independent directors		Yes
Directors and Officers insurance for all independent directors		Yes
Obligations with respect to employees, KMP, directors and promoters and memberships in Committees	26	Yes
Affirmation with compliance to code of conduct from members of Board of Directors and senior management personnel		Yes
Disclosure of Shareholding by non - executive directors		Yes
Obligations of directors, senior management and employee and relevant disclosure requirements		Yes
Other corporate governance requirements	27	Yes

The Company has disseminated all the relevant information as required under regulation 46 of the Listing Regulations.

Disclosure on website in terms of the Listing Regulation 46(2)(b) to (i)  Item	Compliance status (Yes/ No/ NA)
Terms and conditions of appointment of independent directors	Yes
Composition of various committees of board of directors	Yes
Code of conduct of board of directors and senior management personnel	Yes
Details of establishment of vigil mechanism/ Whistle Blower policy	Yes
Criteria of making payments to non-executive directors	Yes
Policy on dealing with related party transactions	Yes
Policy for determining 'material' subsidiaries	Yes
Details of familiarization programmes imparted to independent directors	Yes

For and on behalf of the Board of Directors

sd/-

Vineet Jain

Chairman

(DIN: 00003962)

### Registered Office:

Delhi, May 4, 2023

**Entertainment Network (India) Limited** 

CIN: L92140MH1999PLC120516, 4th Floor, A-Wing, Matulya Centre, Senapati Bapat Marg, Lower Parel (West),

Mumbai - 400 013. www.enil.co.in



### **CEO & CFO Certificate**

### The Board of Directors Entertainment Network (India) Limited

In terms of the Regulation 17(8) of the Securities and Exchange Board of India (Listing Obligations and Disclosure Requirements) Regulations, 2015 ['Listing Regulations'], we, to the best of our knowledge and belief, certify that:

- A. We have reviewed financial statements and the cash flow statement for the financial year 2022-2023 and that to the best of our knowledge and belief:
  - (1) these statements do not contain any materially untrue statement or omit any material fact or contain statements that might be misleading;
  - (2) these statements together present a true and fair view of the Company's affairs and are in compliance with existing accounting standards, applicable laws and regulations.
- B. There are, to the best of our knowledge and belief, no transactions entered into by the Company during the financial year 2022-2023 which are fraudulent, illegal or violative of the Company's code of conduct.
- C. We accept responsibility for establishing and maintaining internal controls for financial reporting and that we have evaluated the effectiveness of internal control systems of the Company pertaining to financial reporting and we have not come across any reportable deficiencies in the design or operation of such internal controls.
- D. We have indicated to the auditors and the Audit committee:
  - (1) That there are no significant changes in internal control over financial reporting during the financial year 2022-2023;
  - (2) That there are no significant changes in accounting policies during the financial year 2022-2023; and
  - (3) That there are no instances of significant fraud of which we have become aware.

sd/- sd/-

### Yatish Mehrishi

Manager & Chief Executive Officer (PAN: AEXPM1887N)

Mumbai, May 4, 2023

#### N. Subramanian

Executive Director & Group CFO

(DIN: 03083775) Delhi, May 4, 2023



# DECLARATION BY THE CEO UNDER SCHEDULE V (D) OF THE LISTING REGULATIONS REGARDING ADHERENCE TO THE CODE OF CONDUCT

To the best of our knowledge and belief, this is to affirm and declare, on behalf of the Board of Directors of the Company and senior management personnel, that:

- The Board of Directors has laid down a Code of Conduct, Ethics and Business Principles for all Board members and Senior Management of the Company ['the Code of Conduct'];
- The Code of conduct has been posted on the website of the Company;
- All the Board Members and Senior Management personnel have affirmed their compliance and adherence with the provisions of the Code of Conduct for the financial year ended March 31, 2023.

For and on behalf of the Board of Directors and Senior Management Personnel

sd/-

Yatish Mehrishi

Manager & Chief Executive Officer (PAN: AEXPM1887N)

Mumbai, May 4, 2023

# COMPLIANCE CERTIFICATE REGARDING COMPLIANCE OF CONDITIONS OF CORPORATE GOVERNANCE

### To the Members of

### ENTERTAINMENT NETWORK (INDIA) LIMITED

We have examined the compliance of conditions of Corporate Governance, as stipulated in Regulations 17 to 27 of the Securities and Exchange Board of India (Listing Obligations and Disclosure Requirements) Regulations, 2015 ['Listing Regulations'] by **ENTERTAINMENT NETWORK (INDIA) LIMITED** ("the Company") for the financial year ended March 31, 2023.

The compliance of conditions of Corporate Governance is the responsibility of the Management. Our examination was limited to a review of procedures and implementation thereof, adopted by the Company for ensuring the compliance with the conditions of Corporate Governance as stipulated under the above mentioned Listing Regulations, as applicable. It is neither an audit nor an expression of opinion on the financial statements of the Company.

In our opinion and to the best of our information and according to the explanations given to us and the representations made by the Directors and the Management, we certify that the Company has complied with all the conditions of Corporate Governance as stipulated under the Listing Regulations.

We further state that such compliance is neither an assurance as to the future viability of the Company nor of the efficiency or effectiveness with which the Management has conducted the affairs of the Company.

For Hemanshu Kapadia & Associates

**Practicing Company Secretaries** 

sd/-

Hemanshu Kapadia

Proprietor C.P. No. 2285 ership No : F3477

Membership No.: F3477 UDIN: F003477E000215029

PR No. 1620/2021

Place: Chicago, USA Date: 30<sup>th</sup> April 2023



### CERTIFICATE OF NON-DISQUALIFICATION OF DIRECTORS

(Pursuant to Regulation 34(3) and Schedule V Para C clause (10)(i) of the SEBI (Listing Obligations and Disclosure Requirements) Regulations, 2015)

#### To the Members of

#### **ENTERTAINMENT NETWORK (INDIA) LIMITED**

I have examined the relevant registers, records, forms, returns and disclosures received from the Directors of **ENTERTAINMENT NETWORK (INDIA) LIMITED** having CIN L92140MH1999PLC120516 and having registered office at 4<sup>th</sup> Floor, Matulya Centre, A-Wing, S. B. Marg, Lower Parel (W), Mumbai-400 013 (hereinafter referred to as 'the Company'), produced before me by the Company for the purpose of issuing this Certificate, in accordance with Regulation 34(3) read with Schedule V Para-C Sub clause 10(i) of the Securities Exchange Board of India (Listing Obligations and Disclosure Requirements) Regulations, 2015.

In my opinion and to the best of my/our information and according to the verifications (including Directors Identification Number (DIN) status at the portal www.mca.gov.in) as considered necessary and explanations furnished to me by the Company & its officers, I hereby certify that none of the Directors on the Board of the Company as stated below for the Financial Year ending on 31st March, 2023 have been debarred or disqualified from being appointed or continuing as Directors of companies by the Securities and Exchange Board of India, Ministry of Corporate Affairs, or any such other Statutory Authority.

Sr. No.	Name of Director	DIN	Date of appointment in Company
1.	Mr. Vineet Jain	00003962	19/01/2007
2.	Mr. Narayanan Kumar (Mr. N. Kumar)	00007848	05/11/2005
3.	Mr. Ravindra Krishna Kulkarni	00059367	19/01/2007
4.	Mr. Richard Blaise Saldanha	00189029	23/11/2010
5.	Ms. Sukanya Kripalu	06994202	23/05/2018
6.	Mr. Subramanian Narayanan (Mr. N. Subramanian)	03083775	02/11/2018

Ensuring the eligibility for the appointment / continuity of every Director on the Board is the responsibility of the management of the Company. Our responsibility is to express an opinion on these based on our verification. This certificate is neither an assurance as to the future viability of the Company nor of the efficiency or effectiveness with which the management has conducted the affairs of the Company.

### For Hemanshu Kapadia & Associates

**Practicing Company Secretaries** 

Sd/-

### Hemanshu Kapadia

Proprietor C.P. No. 2285

Membership No.: F3477 UDIN: F003477E000214776

PR No. 1620/2021

Place: Chicago, USA Date: 30<sup>th</sup> April 2023



# DISCLOSURE WITH RESPECT TO DEMAT SUSPENSE ACCOUNT / UNCLAIMED SUSPENSE ACCOUNT UNDER SCHEDULE V (F) OF THE LISTING REGULATIONS

Disclosure pursuant to the Schedule V (F) of the Listing Regulations in relation to the unclaimed shares, based on the disclosure furnished by KFin Technologies Limited (formerly known as KFin Technologies Private Limited), the Registrar and Share Transfer Agent (R&TA) of the Company, for the financial year ended March 31, 2023, is as below:

Sr. No.	Particulars	Remarks
(a)	Aggregate number of shareholders and the outstanding shares in the suspense account lying at the beginning of the year i.e. on April 1, 2022:	Nil
(b)	Number of shareholders who approached issuer for transfer of shares from suspense account during the year 2022-2023:	Nil
(c)	Number of shareholders to whom shares were transferred from suspense account during the year 2022-2023:	Nil
(d)	Aggregate number of shareholders and the outstanding shares in the suspense account lying at the end of the year under review:	Nil
(e)	Voting rights on these shares:	N.A.

For and on behalf of the Board of Directors

sd/-

**Vineet Jain** 

Chairman (DIN: 00003962)

Delhi, May 4, 2023



### A. MEDIA INDUSTRY STRUCTURE AND DEVELOPMENTS

#### **Macroeconomic Scenario**

#### Global Economy

Post the devastating effects of the pandemic and the Russia-Ukraine war, the global economy appears to be all set for a slow comeback. Supply chain issues and war-related disruptions to the energy and food markets have been fading. Parallel to this, the widespread and coordinated tightening of monetary policy by most central banks should begin to show results, with inflation returning back to its desired levels.

Global growth is anticipated to bottom out at 2.8% in 2023 before edging slightly higher to 3% in 2024. Growth in emerging markets and developing nations is expected to drop slightly from 4.0% in 2022 to 3.9% in 2023 before going slightly higher to 4.2% in 2024. However, the slowdown in growth will be concentrated in advanced economies like Euro area and United Kingdom, where growth is projected to significantly decelerate this year to 0.8% and -0.3%, respectively, before picking up in 2024 to reach 1.4% and 1%, respectively.

The global inflation stood at 8.7% in 2022 and will drop slower than expectations to 7% in 2023 and 4.9% in 2024. This is because inflation rates have been stickier than anticipated. There has been a decline in the global inflation, this is primarily due to the substantial fall in the cost of food and energy. But in many nations, core inflation, which excludes the erratic energy and food components, has not yet peaked.

Source: International Monetary Fund, WEO Outlook, April 2023

#### **Indian Economy**

While the global growth was severely impacted by inflation and restrained by monetary tightening, India ended up reporting an impressive growth driven by a pick-up in domestic demand. As per the Economic Review for FY2023, strong performance in the fourth quarter further pushed the Indian GDP growth to 7.2% and surpass the growth expectations by 0.2%. This growth momentum is expected to continue in the coming financial year.

Globally, the two main approaches to control inflation have been supply-side easing by governments and monetary tightening by central banks. What helped India, nevertheless, was that its inflation rate exceeded the target to a smaller extent when compared to most advanced economies and emerging market economies. India's average inflation rate in FY2023 was lower than these economies due to stronger

supply easing in the country. Moreover, falling global commodity prices also led to a sharp reduction in India's wholesale price inflation. Before the year's end, India's headline inflation rate reached the target range after taking some time to filter down to the retail level. However, core inflation stayed stable but began to fall in March 2023.

In FY2023, while the overall unemployment rate reached a three-year low of 7.5%, urban unemployment rate fell to a five-year low of 8.3%, as per data released by CMIE. This was a result of a number of policy changes that have been made over the past few years, especially post pandemic. This increased the ease of doing business, bolstered the corporate sector, assisted small businesses, and attracted foreign investment ultimately boosting the economy's capacity to create jobs and revive domestic consumption. Government of India's belief that growth reforms will be key in India's economic recovery now stands validated.

Moreover, RBI's repo rate hikes to control inflation turned out to be a success for India's financial services sector and allowed for a 40–45% transmission in lending and deposit rates by the end of FY2023. This, along with government fiscal and administrative measures, have been sufficient to bring down inflation to the target range without impacting the domestic demand.

Source: International Monetary Fund, WEO Outlook, April 2023

#### Global Advertisement Industry

The global ad spends industry grew by 7.9% and stood at US\$ 705 billion in CY2022. CY2022 started out strong with the momentum from CY2021 continuing, but from Q2CY2022 onwards growth slowed in the industry due to economic instability.

In an effort to keep the economy afloat during the pandemic, the government provided large amounts of fiscal stimulus to businesses. The increased money supply coupled with supply chain disruptions and rise in commodity prices, triggered by Russia-Ukraine war led to a spike in inflation. Government responded by increasing interest rates to curb inflation which led to businesses cutting their ad budgets. This was evident in lower-than-expected results reported by global media giants like Meta, Alphabet, Spotify, and Snap. However, the trend has not been the same everywhere, some platforms, like TikTok, are growing in response to ongoing user growth, and the relatively new category retail media, which includes ads on ecommerce platforms like Amazon, is also expanding.

There is also an increasing preference for digital media among advertisers, wherein they have been purchasing



many digital extensions of traditional media, like connected TV, print online, digital audio, and digital out-of-home. This has been primarily because of the flexibility and the various options within digital that allow advertisers to carry out campaigns which are simpler to plan, carry out, and automate. The global spending on digital media platforms is substantially lower, however, it is expanding more quickly in comparison to other mediums, by 14.5% in CY2022. Within this, connected TV spending increased by a significant 24% in CY2022, compared to linear TV's flat ~0% growth.

All regions are anticipated to end the year on a good note, with the Americas area experiencing the strongest growth at 12.7%, followed by APAC at 4.2% and EMEA at 3.7%.

#### Outlook

The global economy is about to undergo a downturn and the advertising sector, being a leading indicator of the economy, has already started to slowdown. The industry is expected to grow by 3.3% and 4.7% in CY2023 and CY2024 respectively. The growth in 2023 will be driven by high media price inflation, as opposed to volume growth.

By media, all the ad market growth drivers are within Digital. Overall, the amount spent on digital continues to rise, reaching US\$ 394 billion or 56% of all global ad spends in CY2022. In CY2023, it is expected to reach US\$ 424 billion, making up 58% of all advertising spend. Emerging digital categories like retail media and connected TV are expected to experience high growth in CY2023, growing by 18% and 15% respectively.

Historically, there have been various trends which would be key in determining how the future might look like. The first is that economic turbulence spurs enormous innovation, particularly in the media. Radio, TV, and social media have all been widely adopted more quickly during previous downturns, and this is likely to continue. Second, companies that continue to advertise during economic downturns tend to fare better than less risk-averse competitors in terms of market share growth. Last but not least, less competition for media inventory may result in lower rates and enable smart companies to obtain excellent value from their media partners.

Brands are expected to switch to less inflationary channels and embrace digital in a broader sense, including the digital extensions of traditional media, to decrease the effects of inflation. However, it's crucial to use caution and consider each media source's overall impact rather than reacting hastily. To decide what is best for them, brands are starting to consult their media agencies. For brands, this could mean

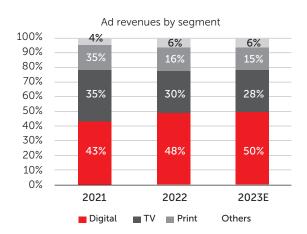
increasing their spends to battle inflation, maintain an advantage over competitors, and keep up good investment levels to support media owners that are facing challenges.

Source: 2023 Dentsu Global Ad Spend Forecasts; <a href="https://www.dentsu.com/news-releases/latest-2023-dentsu-ad-spend-re-forecast">https://www.dentsu.com/news-releases/latest-2023-dentsu-ad-spend-re-forecast</a>

### **Indian Advertisement Industry**

The Indian advertising industry comprises of digital and traditional mediums like television, print, radio, cinema and out of home (OOH). The industry grew by 19% touching at ₹ 1,049 billion in CY2022 surpassing the benchmark of ₹ 1 trillion for the first time and making up 0.4% of India's GDP. As per GroupM's TYNY report 2023, India has been ranked 8<sup>th</sup> in terms of global ad spend and will continue to be the fastest-growing market among the top 10 ad markets in CY2023.

# TV + digital + print = 94% of ad spends



EY estimates | Excludes event segment revenues

The growth has been led by digital media, contributing 48% of all ad expenditures, up from 32% prior to the pandemic. TV made for 30% of advertising income, down from 36% in CY2019. This surge in digital media is mainly driven by increased penetration of smart devices and internet connectivity. Digital is touching new heights due to robust e-commerce activities, especially performance outcome-based media that includes search, social and video. On the other hand, growth in the TV segment, will be mainly driven by ad spends by ecommerce brands. While local media (print, OOH, radio, and cinema) made about 22% of all advertising expenditures, national media (television + digital) contributed 78% in CY2022.

#### Segmental developments

There has been a significant recovery across all mediums compared to the pre-pandemic levels.



### Digital Media

In CY2022, digital advertising increased by 30% to reach ₹ 499 billion, accounting for nearly half of all ad expenditures. Out of this, ₹ 180 billion was spent by 600k to 800k Small and Medium Enterprises (SME) and long tail advertisers towards performance marketing on Google, Facebook, and e-commerce platforms.

There has been a surge in the digital consumption among Indians as they spent 4.9 hours per day and rank 8<sup>th</sup> in the world on the basis of the most amount of time spent on mobile apps in CY2022, which is 32% higher from CY2019 levels. Media and entertainment companies are leveraging on the growing digital consumption in India and are introducing content in various formats to meet this consumption demand.

Digital advertising is expected to grow at 15% CAGR; its share will increase from 48% of total advertising in CY2022 to 50% by CY2023, and further to 54% by CY2025. Some of the key trends that will drive this growth are mentioned below.

- Increase in spends by SMEs, e-commerce, and entertainment OTT platforms.
- If present price is maintained, paid video subscriptions will rise to 114 million over 52 million households; but if the cost is reduced to about ₹ 1,000 per year for 3-4 services, they may surpass 100 million households.
- As regional OTTs grow and scale as a result of dubbing and subtitling, the proportion of vernacular content will rise to over 62% of all content produced.
- Custom recommendation-based connected TV products for high-end audiences will emerge, both ad-supported and subscription-based, across many niches.
- By CY2025, there will be a demand for more than 4,000 hours of original content, up from 3,000 hours in CY2021.
- Use of AI tools like ChatGPT, Bard, etc. are expected to be paramount in building textual content. They will further end up impacting news publishers' revenues if it scales up significantly.

### Television

In CY2022, television advertising increased by 2%, nearly returning to pre-COVID-19 levels. Ad growth was mostly driven by volume, which increased by 2% while rates, on average, stayed the same. There were 45 million free TV homes and 120 million pay TV homes in use. In CY2022, less time was spent watching linear television as a result of a decline in Hindi and regional language viewers. Even though only 8 to 10 million linked to the internet every day, the number of smart TVs has climbed to 25 million.

By CY2025, total television screens are expected to increase from 180 million in CY2022 to 206 million, driven by increase in number of connected TVs and free television. We anticipate pricing increases to be roughly half the rate of inflation for subscriptions and inflationary for advertising, subject to the application of ad caps and regulatory restrictions on pricing. As a result, we anticipate that overall television revenues will continue to increase to ₹ 796 billion by CY2025.

#### Prin

We anticipate print will expand to ₹ 279 billion by CY2025 at a 4% CAGR since print is a medium that is necessary for successful brand building and to reach educated and elusive affluent people. Market giants are expected to keep growing, while lesser-known firms will lose customers. Publishers will continue to prioritize the fundamental physical newspaper and enhance its utility through hyperlocal content and community initiatives given the physical product generates more than 90% of all revenues. While earnings from digital news will increase gradually, first-party data strategy development will be essential to compete with major digital ad platforms.

Source: EY M&E Report, April 2023

### B. RADIO INDUSTRY (FUTURE OUTLOOK, OPPORTUNITIES AND THREATS)

### **Indian Radio Industry**

Radio is one of the oldest and most trusted mediums of communication. With 1,333 operational radio stations, including 366 community stations, radio has a massive reach in India and happens to be the most affordable medium to disseminate real-time information to especially less affluent areas, where people can't afford televisions, let alone have access to internet. Hence, Radio continues to stand the test of time and its importance cannot be undermined.

### (1) Radio industry continues to strengthen its position; driven by ad volumes

As per the data published by TRAI, the radio industry recorded revenues of ₹ 1,158 crore in the first three quarters of FY2023. This was up 34% compared to the same three quarters in FY2022 but was 23% lower than the first three quarters of the pre-pandemic year, FY2020.

FY23 turned out to be the first year with no direct impact of the pandemic. However, the revenue levels of the industry remained below prepandemic levels due to continued fall in industry pricing. Post the lifting of the lockdown, two years ago, advertisers were willing to purchase higher ad volumes only if it was provided at low prices. Radio companies had to co-operate to sustain



in the market and gain market share. However, ever since, the industry pricing has continued to be in a downward trend. Based on revenue data available from TRAI, and ad volumes data available from independent source Aircheck, we observed that industry pricing was flat in FY2023 over FY2022 and lower by approx. 40% as compared to FY2020 respectively. However, the price seems to have bottomed out as Q4FY23 saw a marginal recovery in pricing. Further, pricing is expected to pick up in upcoming festive season in FY24.

On the other hand, year-on-year growth in FY2023 was driven by increase in ad volumes and significant demand recovery. As per Aircheck, ad volumes grew by 25% in FY2023 compared to both FY2022 and FY2020. Being the industry leader, this is well evident in our numbers as well, as we reported higher volumes throughout the year, across all our stations in FY2023 over prepandemic year FY2020. In FY2023, our capacity utilization for 35 stations was 80%, 87%, 97% and 88% in Q1, Q2, Q3, Q4 respectively compared to 72%, 58%, 71% and 66% in the corresponding quarters of FY2020.

### (2) Number of billers surpassed pre-pandemic

The significant growth in industry ad volumes was complemented by increase in client count, which was up 34% in FY2023 compared to FY2022 and up 3% compared to FY2020. The industry saw more retail advertisers than corporates. Due to the existing geopolitical uncertainties, corporates have been unwilling to make large ticket size spends towards advertisement. On the other hand, as radio is more affordable and a preferred medium among local retailers given its ability to reach retailers' local target audience, the industry saw increased demand from several smaller retailers.

### (3) Important Legal Developments in FM Radio **Industry in FY2023**

As the radio industry was navigating the aftermath of Covid crisis in FY22, there were several significant legal developments during the year:

### Statutory Licensing (SL) for Music and connected Litigations:

In December 2020, private FM broadcasters had secured a reasonable rate for music royalty via the provisions of Section 31D (SL - Statutory Licensing) of the Copyright Act. This helped the industry in putting a check on the monopolistic practices of music labels. This also helped to reduce the royalty pay-out burden. The initial Intellectual Properties Appellate Board (IPAB)

order was valid for one year, until September 30th, 2021. In the month of September 2021, broadcasters filed an application for extension of these rates in the Hon'ble Delhi High Court. The broadcasters were successful in securing continuation of the old rates till such time as the Hon'ble High Court was able to fix new SL Rates. These proceedings are pending hearing before the Hon'ble Delhi High Court and are expected to be taken up during the year.

The labels, being upset with the SL rates have used all their might to deny FM broadcasters the benefit of the SL rates. Several labels have filed appeals challenging the reasonability of the SL rates. However, they have not been able to get any relief. Labels have also filed infringement claims against broadcasters by harping on technicalities of Rule 29(4) under the Copyright Rules 2013. The labels have claimed that the broadcasters were not following the procedures given under the said rule, which, they very well know are extremely onerous and, in some respects, impractical to comply with if interpreted strictly. However, the FM industry has been successful in ensuring that the music playouts have unhindered. To get over these legal challenges, FM Broadcasters had filed Writ Petitions before Hon'ble Madras and Hon'ble Bombay High Courts, challenging the constitutionality as well as interpretation of the said Copyright Rules. Hon'ble Madras High Court has held the Rule 29(4) as constitutional and made some contradictory observations. The industry, determined to pursue these all the way up to the Hon'ble Supreme Court, has filed a Special Leave Petition against this decision which has been admitted by the Hon'ble Supreme Court and the same is expected to be heard at length in coming months. These proceedings are expected to bring in the necessary clarifications and for avoiding any further roadblocks in the smooth exercise of their Statutory Licensing rights.

### 161st Parliamentary Standing Committee Report - (Dated 20th July 2021)

The Committee submitted its report on the topic of 'Review of the Intellectual Property Rights Regime in India' and inter-alia recommended that DPIIT should amend Section 31D of Copyrights Act for including 'internet or digital broadcasters' under the purview of Statutory License. DPIIT subsequently invited suggestions from stakeholders on the above recommendation. The FM Broadcasters have submitted their respective written submissions to the DPIIT on 28th September 2021 supporting the same.



### (4) Important regulatory matters concerning the radio industry

During the year, the radio industry's representative body Association of Radio Operators of India (AROI) took up matters of concern with the Government:

### 15% national cap

No Broadcaster is currently allowed to hold more than 15% of total radio stations operating in the country. AROI had recommended to the Ministry of Information and Broadcasting (MIB) that the cap should be removed. MIB after giving due consideration to the concerns raised by the industry amended certain provisions of the FM Phase III policy, vide its order dated October 04, 2022. Accordingly, the national cap of 15% now stands deleted from the Phase III policy.

### Digital Radio (DRM or HD-Radio):

There is currently no policy issued by MIB on Digital Radio. DRM & HD Radio both completed their trial runs in Delhi & Jaipur last year on the FM band. All India Radio (AIR) has submitted its report mentioning that DRM & HD Radio are similar on FM band. AIR is continuing with DRM on MW & SW. Due to COVID, no further development happened on this front.

### GST:

Currently Radio is subject to 18% GST whereas Print is at 5%. To remove the anomaly in the media sector, MIB has recommended a rate of 5% for radio but it is still to be taken up by the GST Council.

#### **COVID Package:**

AROI has proposed that the Annual License Fees (ALF) payable by broadcasters during the COVID period be calculated only basis 4% of Gross Revenue and not be subjected to the flooring of 2.5% of the OTEF (One Time Entry Fee). MIB has still not taken any decision on this.

### Extension of License Period by 3 years due to COVID Impact:

AROI has requested MIB to extend the current 15-year license period by 3 years on account of the serious impact of Covid on the radio business. MIB has forwarded this to TRAI. TRAI is in the process of issuing a Consultation paper and after taking feedback of stakeholders, it will issue its recommendations to MIB.

### Change in Ownership:

Clause 9.4 of Grand of Permission Agreement

('GOPA') is a clause that was very restrictive for M&A activities. AROI had requested MIB to modify it. MIB has vide its order dated October 04, 2022, relaxed the conditions stated in the said clause. Thus, now any restructuring of the company/ reorganization of FM Radio between different holding companies/subsidiaries/inter-connected undertakings/companies with the same management may be done with prior approval of MIB at any time during the permission period.

### Revision of Rates for Government Advertising released by DAVP:

AROI has requested MIB to increase ad prices annually, basis inflation. Also, many stations under Phase-3 policy were initially given adhoc rates, which were extremely low. These should be increased and regularized. MIB is still to take a call on these points.

### Enabling FM tuners on mobile phones:

AROI has urged MIB to enact regulations so that no mobile handset manufacturer could disable the FM receiver option. The National Disaster Management Authority and MEITY have also supported this proposition in the interest of public from disaster management perspective, pursuant to representations sent by AROI and individual broadcasters including the Company. MIB is still to take a call on this.

### (5) Radio broadcasters adapt to the digital explosion

Most radio broadcasters have started adding digital products to their portfolio of revenue products. Most broadcasters have RJs who are local personalities in their own cities, and who often have a large following on social media. Radio stations have their own pages as well on social media. As advertisers have moved spending to digital, radio broadcasters have adapted and are now adding their RJs' social media pages to their radio advertising proposals. In this limited way, all radio broadcasters have dabbled with digital products.

Top radio broadcasters Mirchi, Red FM and Radio City have approximately 4 million "likes" on their Facebook pages while others like Big FM, Fever FM and My FM have 1.7 million, 960K and 625K likes respectively. Similarly, on Instagram, Mirchi leads with 610K followers followed by Red FM at 543K followers and Radio City at 363K followers. On YouTube, Filmy Mirchi has 6.6 million subscribers followed by Red FM with 4.6 million and Radio City with 1.3 million. Each company would have more subscribers on other channels also that they operate.



### (6) Music royalties – old order temporarily extended

As mentioned earlier, Hon'ble Delhi HC has given an extension to the order of the IPAB passed in December 2020. This order was valid until September 30<sup>th</sup>, 2021. The music industry has demanded lower rates because of the devastating impact that Covid has had on their business.

#### C. OPERATING PERFORMANCE

### (1) Thriving Amidst Adversity: FY23, A Year of Resilient Performance

FY23 presented a mixed landscape for several sectors, including the media industry. The year began on a promising note, with a strong start in Q1 and part of Q2. However, the economic environment soon encountered headwinds, as the funding winter made its presence felt, resulting in job losses and dampening consumer activity. Consequently, the festive season failed to meet the anticipated performance for many consumer brands, leading to a cautious approach and tightened ad spends by various entities.

In the radio industry, the growth trajectory experienced fluctuations throughout the year. During Q1, there was a remarkable volume growth of 150%, primarily attributed to the low base effect of the previous year's performance. However, in Q2, the growth rate tapered down to 20.0%, signifying the beginning of a challenging phase. As the year's most critical festive quarter approached, the growth further declined to a mere 1%, reflecting the impact of the tightening market conditions and the cautious spending behaviour of advertisers. Although there was a moderate recovery in Q4, reaching 11%, the overall environment remained constrained from Q3'FY23 onwards.

Amidst these challenges, advertisers exercised prudence and exercised caution in their advertising budgets, contributing to a tight market scenario from Q3′FY23 onwards.

Despite the challenges prevalent in the economic environment, Mirchi demonstrated remarkable resilience. Advertisers remained confident in the strength of our brand, and as a result, our overall revenues soared by an impressive 37.3%.

The radio segment, a significant part of our business, exhibited outstanding growth with a revenue increase of 35.7% during FY23. This commendable performance can be attributed to our client-facing solutions approach, which enabled us to secure a substantial market share gain of 310 BPS in volume share. Moreover, the

growth in demand for radio services, coupled with the rise in volumes, led to a favourable stabilization of pricing. In high-demand markets, we even delivered price hikes, further strengthening our financial position.

Expanding beyond radio, our non-radio solutions business also witnessed robust growth, achieving a remarkable revenue increase of 33.5% compared to the previous year. A key factor contributing to this success is the strategic integration of digital offerings in our solutions portfolio, catering to the evolving needs of our clients. As a result, our gross margins in this business have remained healthy and sustainable at 49.2%.

### (2) Cost Management: Embracing Efficiency and Adaptability

Throughout FY23, our studios and offices operated at full capacity, but we remained steadfast in exercising prudent control over all operating costs. The lessons learned during the challenging times of the pandemic highlighted the value of conducting business efficiently and minimizing unnecessary expenses, such as travel. Even as we gradually returned to the office, we maintained a vigilant approach towards discretionary costs. For instance, during the two years of Covid, we successfully achieved a 27.5% reduction in rental costs. Remarkably, despite resuming full office operations, we retained the benefits gained during the pandemic, underscoring our commitment to cost optimization.

Additionally, our emphasis on maintaining healthy margins in the non-radio solutions business led to only a proportionate increase in DVC (Direct Variable Costs).

Operational excellence shone brightly in our collections processes, as evidenced by a 22% reduction in debtor days during the year. This achievement reflects our dedication to efficient financial management and our ability to ensure timely and effective collections.

We take great pride in our approach to cost management, embracing efficiency and adaptability to navigate challenges and secure a sustainable future. As we move forward, we remain focused on sustaining these practices to create long-term value for the Company ('ENIL') and its stakeholders.

#### (3) EBITDA Expansion and turning PAT Positive

In FY23, our relentless pursuit of growth and cost efficiency yielded remarkable results as our revenue outpaced expenses. Consequently, our



EBITDA surged from ₹ 44.3 crore in FY22 to an impressive ₹ 93.3 crore in FY23. As a testimony to the inherent characteristics of our high operating leverage business model, the growth in revenue resulted in a significantly accelerated expansion of EBITDA margins. However, it's essential to acknowledge that our EBITDA of ₹ 93.3 crore still remains lower than the outstanding performance of ₹ 123.5 crore achieved in FY20.

There were two exceptional developments during FY23. One was the impairment of Investment in Foreign Subsidiary amounting to ₹ 15.12 crore and another was Provision for Onerous Contract amounting to ₹ 2.63 crore.

Notably, we turned back PBT (Profit Before Tax) and PAT (Profit After Tax) into positive territory, reporting encouraging figures of ₹ 1.84 crore and ₹ 1.48 crore, respectively. These achievements are reflective of our commitment to recalibrate and emerge stronger amidst the recovery phase.

While the journey to regain our pre-pandemic EBITDA levels remains ongoing, we are steadfast in our pursuit of continued growth, enhanced efficiency, and sustained profitability. With a strategic focus on optimizing operational performance, we are confident in our ability to navigate challenges and drive the organization towards even greater success in the coming years.

### (4) Radio:

Key encouraging development during the year was the growth in ad volumes in Radio segment which has reached pre-pandemic levels. In FY23, volumes grew by 42%, which was higher than the industry growth of 25%, thus allowing us to improve our utilization by 17%. We have further headroom available which gives us visibility for future growth as well. During FY23, we were able to improve our market share by 320 bps and as on 31st March'23, enjoying a market share of 24.9%.

On the other hand, pricing has seen a marginal uptick during the year however, we believe that pricing has largely bottomed out during the year, and we can expect further marginal increase in 2HFY24 at the time of festivals.

### (5) Digital First: Reinvention, Growth, Al & Monetisation

FY 23 was a year of reinventing Mirchi's digital footprint. While we did a fine job in the past of growing our multiple digital assets across social media, YT and other external platforms, however FY 23 saw a new jump both in terms of numbers

and also in terms of monetisation on all external platforms. On our Youtube multi-channel network we reached a subscriber base of 18 million users increasing the overall subscriber base by almost 29%. We uploaded more than 1800 videos during the year. Total views generated in FY22 were upwards of 1431 million which is almost 2X compared to last year.

On social media we reached new pinnacles of engagement and success. An all-new FB programmatic monetisation revenue line was opened which helped us earn ₹ ~50 Lacs in H2 itself. While the revenue number might seem small, but it's a start to a greater goal of leveraging the programmatic monetisation capabilities of multiple 3<sup>rd</sup> party platforms by making Mirchi content reach everywhere. In terms of engagement the Mirchi Plus FB channel peaked at ~8M plus interactions in a month ahead of some of the best digital natives. Across our influencer and organisational channels on social media our followers grew to 40 million. We have reached more than 700 million users with an overall engagement of 55 million.

FY 23 also saw the launch of our O&O (Owned and Operated) platform Mirchi Plus. In a span of 9 months the platform scaled from zero to 4.6 million users powered principally through organic means of growth. Mirchi plus platform is a one stop lifestyle and entertainment destination which provided content in all 3 platforms. - audio, video and text. The digital audio story space which spearheaded the Mirchi Plus foray provided around 3000 hours of all new freshly produced audio story content, whereas digital first shows like "What Women Want with Kareena Kapoor" and "Dream Homes with Gauri Khan" set new benchmarks for Mirchi in the video space. Al & ML were at the center of all these initiatives right from creating content across different formats to powering portions of platforms.

Monetisation: M-Ping, the Digital Audio Ad Network was launched by Mirchi. It was one of major digital monetisation initiatives launched in FY 23 which was welcomed by the likes of Spotify, Jio Saavn and others. In a span of 5 months, it has established its foot hold in the market with great traction coming from both advertisers and publishers.

Total revenues from our digital business was around ₹ 33.6 crore in FY 23 which is 30% higher than ₹ 25.1 crore that we clocked last year. In spite of the aggressive push on digital expansion, the business objective has been to be ROI sensitive



such that growth and revenue walk hand in hand. In the coming years we plan to increase both revenue and digital footprint aggressively.

#### (6) Mirchi's international business

#### North America

Mirchi launched its first station in the US on India's Republic Day, Jan 26th, 2019, in the tri-state area of New York, New Jersey, and Connecticut. By the end of May 2019, Mirchi had also expanded to Raleigh-Durham, Philadelphia, Baltimore, Cleveland, Columbus, Atlanta, and St. Louis via a brand licensing arrangement with a local partner, using HD radio technology. However, our brand licensing agreement covering HD radio stations across several cities in the US under-performed as HD technology was unable to attract advertisers. In FY21, we decided to call off this arrangement. Also, the AM frequency which we had leased in New York was sold by its owner, with Mirchi being paid "compensation" for the same. Our revenue spinner really was the New Jersey frequency and we were happy to give the New York frequency

In July 2021, we launched our station in San Francisco, followed by the launch of the Dallas station in April 2022. In January 2023, we took a conscious call to exit San Francisco. This was due to revenues not picking up which was a direct result of continuous transmission issues that the partner was not willing to sort out.

As of March 2023, we have 2 terrestrial stations in the US – New Jersey and Dallas. These are 2 of the 3 biggest radio markets for South Asian radio in the US in terms of revenue potential and listenership.

Mirchi launched a brand new Mirchi Plus app in mid-February 2022, through which listeners could not only listen to Mirchi's US stations but also to 3 online stations created specifically for the US - Mirchi New York, Mirchi San Fransisco, and Mirchi Telugu, besides 12 local stations from back home in India, time-shifted to US time. The Mirchi app is available for download on both the Apple and Android app stores in both USA and Canada (Where the lead station is an online station created specifically for Canada called "Yo Punjabi". US Mirchi is also available on Amazon Alexa.

We will be looking for expansion in more markets subject to they being financially viable.. The markets we are interested in are San Francisco, Houston, Austin, and Chicago, amongst other cities in the US, as well as cities like Vancouver and

Toronto in Canada, which have a considerable population of South Asians.

#### UAE

We launched Radio Mirchi in the UAE with a brand licensing agreement with Abu Dhabi Media Corporation (ADMC) in Jan 2012. Since then, we were voted UAE's most loved Hindi Station repeatedly in the Masala Awards. In listenership, we ranked as the No.1 brand across the UAE, across languages - Arabic, Hindi, English, Malayalam, and others. With the efflux of time, our brand licensing and content agreements with ADMC was terminated in June 2020. In March 2021, we re-entered the market, this time in partnership with Dolphin Recording Studio, overhauling their old brand Suno FM to a brand new Mirchi 102.4 FM.

Two years after entering the market, the response to the Mirchi product has been very encouraging. We are sure that with our continued high-quality programming, we will regain our leadership position soon. Besides core radio, Mirchi has also been more active in events and activations in FY23 (Which was subdued in FY22 due to the pandemic) with IPs like Mirchi Terminal and Mirchi Jam (A talent hunt for College and Schools) which we believe will give our listenership a further

The Mirchi Plus app was launched in the UAE in mid-February 2022 and has received a good response so far. On the app, one can listen to the UAE station, 12 local stations from back home in India plus a whole lot of audio stories, videos, and written content. Mirchi UAE is also available on www.mirchi.ae

#### **Bahrain**

Mirchi was present in Bahrain under a brand licensing arrangement with a local partner (Adline Media Network) till September 2019, after which our partner decided to surrender the license. After making a bid on our own in November 2019, ENIL won the bid in June 2020. We then relaunched Brand Mirchi in Bahrain on May 9th, 2021, through a 100% owned subsidiary called Mirchi Bahrain WLL.

After more than 2 years in the market, both the audience and client feedback has been very good. However, considering the adverse impact of Covid 19 since the launch of operations and huge quantum of license fees payables to the Ministry of Information Affairs - Bahrain (MOIA), the operations of the Company had become unsustainable in the current year ended March 31,



2023. Considering this, a notice of termination has been served to MOIA expressing our inability to continue services in the region due to continued losses and high license fees.

#### Qatar

A shareholder agreement was signed between ENIL, Global Entertainment Network Limited (GENL), Marhaba FM, and Mr. Salem Fahad S E Al-Naemi to operate a radio station in Doha, Qatar. In March 2021 ENIL made an equity investment in GENL that gives us a 49% stake in it. Basis this investment, ENIL is entitled to 75% of distributable profits.

GENL has been conducting business in Doha in accordance with the terms and conditions set out in the Agreement. As part of the business, GENL shall provide services to Marhaba FM in connection with operating the Station under the brand name "MirchiOne" as per the terms and conditions agreed between GENL and Marhaba FM. Despite multiple obstacles faced, including travel restrictions, MirchiOne was launched in Qatar in March 2021 to a rousing welcome by listeners and advertisers.

In the last 2 years, MirchiOne has established itself as the radio station of choice, both for listeners and advertisers in Qatar and the business has grown rapidly. We are not only revenue leaders in radio, but we have also established a strong activation business with multiple IPs established in the market.

The Mirchi Plus app was launched in Qatar in mid-February 2022 and has been well received. Mirchi Qatar is also available on <a href="https://www.mirchi.in/radio/qatar">www.mirchi.in/radio/qatar</a>.

### Future expansion into other countries

Besides the above 4 Countries, we have plans to expand in any country that has a sizable Indian and South Asian population led by the Mirchi Plus app. As consumers are rapidly shifting to the consumption of audio products on digital platforms, this will be a strategic shift in the way Mirchi expands in International markets. It is therefore clear that the potential for Brand Mirchi (In advertising and subscriptions) in International

markets is vast and huge.

### (7) Awards & Recognitions won by ENIL\*

### ACEF Asian Leaders Awards - September 2022

- Gold for 'Gulf Oil Radio Humsafar 2021' under the award category "Mobile Content", sub-category being "Automobiles"
- Gold for 'Asian Paints Radio Rangeels 2021' under the award category "Mobile Content", sub-category being "FMCG"
- Gold for 'iCan School Challenge by Adani Group' under the award category "Social Impact", sub-category being "Best Environmental Behaviour Change"
- Gold for 'Axis Bank Splash with Mirchi' under the award category "Social Impact", subcategory being "Best Education/Scholarship Program"
- Gold for 'Axis Bank Splash with Mirchi' under the award category "Capability Award", subcategory being "Most Admired Campaign for Brand Revitalization"
- Silver for 'Axis Bank Splash with Mirchi' under the award category "Grand Prix", subcategory being "Overall Excellence in Social Responsibility"
- Silver for 'iCan School Challenge by Adani Group' under the award category "Social Impact", sub-category being "Best Education/ Scholarship Program"
- Bronze for 'iCan School Challenge by Adani Group' under the award category "Engagement & Communication", subcategory being "Best Cause Related Communication Campaign"
- Bronze for 'iCan School Challenge by Adani Group' under the award category "Capability", sub-category being "Most Admired Campaign for Brand Revitalization"

#### **ACEF Global Customer Engagement Awards**

 Gold for 'Teacher's Day' under the award category "PR", sub-category being "Promotions"

https://asia.wowawards.com/wow-winners-page/

https://customerengagement.asia/Leaders\_Awards/Branding&Marketing.html

https://iaaindiachapter.org/GalleryImages/IAA-Olive-Crown-Awards-2023/Winner%20List%20.pdf

https://e4mevents.com/content-marketing-awards-icma-2022/public/winners-2022.html

https://e4mevents.com/content-marketing-awards-icma-2022/public/winners-2022.html

https://www.radioandmusic.com/iasa-2023/winners.html

https://globalcustomerengagement.com/ACEFGlobalWinners2023.html

<sup>\*</sup> https://e4mevents.com/idma-2022/winners



- Goldfor'GALA#CleanestTransitionVideosEver' under the award category "Digital", subcategory being "Successful Use of CSR Activity"
- Gold for 'The Dubai Dialogue Podcast' under the award category "Podcast", sub-category being "Society-Culture"
- Gold for 'Har Ghar Tiranga' under the award category "Most Admired Social Message", sub-category being "Promotions"
- Silver for '1000 crore ki Laash' under the award category "Podcast", sub-category being "StoryTeller - Drama"
- Silver for 'Antharangam Unlimited' under the award category "Podcast", sub-category being "Education"
- Silver for 'Bridgestone Sturdo Long Drives' under the award category "Experiential Marketing", sub-category being "Creativity"
- Silver for 'Tata Salt Desh ke Liye Har Sawal Uthega' under the award category "Most Admired Social Message", sub-category being "Promotions"
- Silver for 'SUNRUN 2.0' under the award category "Events", sub-category being "Promotions"
- Silver for 'Gulf Oil Jamoora Tesan' under the award category "Mobile Marketing", subcategory being "Creativity"
- Silver for 'Moods Presents Unfiltered Baatein Janhit Mein' under the award category "Most Admired Social Message", sub-category being "Creativity"
- Silver for 'Axis Bank Splash' under the award category "Digital Marketing", sub-category being "Successful use of CSR Activity"
- Bronze for 'Health of India' under the award category "Radio", sub-category being "Effective"
- Bronze for 'Me for My City Season 5' under the award category "Events", sub-category being "Successful use of CSR Activity"
- Bronze for 'HERO ISL Radio Football Rivalry' under the award category "Radio" subcategory being "Innovations"
- Bronze for 'SUNRUN 2.0' under the award category "Events", sub-category being "Best Use of Celebrity Endorsement"

### **E4M Content Marketing Awards**

- The award for "Valvoline Mahamechanic 2021" under the award category "Content marketing Sector Specific", sub-category being "A04 Automobile"
- The award for "Best Digital Content Creator" was given to "RJ Shashi Yadav"

### Indian Digital Marketing Awards (IDMA)

- Silver for "iCan School Challenge by Adani Group" under the award category "Best Integrated Media Campaign", sub-category being "Corporate"
- Bronze for "Gala #WhyJustCleanHome Tarazu Challenge 2021" under the award category "Best Integrated Media Campaign", sub-category being "Social Clause"

#### Wow Awards'22

- Gold for "iCan School Challenge by Adani Group" under the award category "Contact Program of the year", sub-category being "School/College/Society/Community/Youth - Digital"
- Bronze for "iCan School Challenge by Adani Group" under the category "Contact Program of the year", sub-category being "School/ College/Society/Community/Youth"

### India Audio Summit and Awards 2023

- The award for "Best In-House Ad for a Client" was given to M95 Hyderabad for their client Skoda PPS
- The award for "Best Digital FM Initiative" was given to Mirchi Brewery Corporate for "Mirchi Tiranga Yatra"
- The award for "Best Client Activation (On-Air)" was given to Mirchi Delhi for Mirchi Flat 983
- The award for "Best Afternoon Show" was given to Sayema for "Har Marz ki Dawa"
- The award for "Best Late Night Show" was given to Rochie for "Mirchi Insta Pyaar (MIP)"
- The award for "Best Morning Show" was given to RJ Jeeturaj from Mirchi Mumbai
- The award for "Best RJ Zonal South" was given to RJ Shadab from M95 Hyderabad

### IAA Olive Crown Awards 2023

 Silver for "Gala Cleanest Transition Videos Ever" under the award category "Digital"



#### (8) HR Initiatives

Investment in People Development: People are our asset, and our emphasis has always been to invest in their training and development. We restarted our in-person training which helped build the skills of people. We also kept the emphasis on online learning via our learning app 'Mirchi classroom' - be it online induction programs or webinars, facilitated by in-house subject matter experts. We encouraged both, group learning for specific team cohorts and self-paced individual learning. Around 50% of our people were trained via in-person and online training.

To improve personal effectiveness, we have a yearly feedback mechanism that helps managers reflect on their work styles and ways to improve working relationships with teams. The feedback results are followed by workshops where improvement areas and action points are decided.

We have an AI-enabled BOT called 'Amber', which reaches out to our people at regular intervals. These conversations with Amber give us a complete view on matters such as organization, culture, career progression, learning, and job satisfaction. These conversations help us reflect and design better people practices and processes. For the year FY23, our NPS scores were in the range of 87%, while our engagement scores hovered around 84%.

Our People and their Growth: As a philosophy, we have always looked at internal talent first for any career and job opportunities that come up. We have a defined regular promotion & fast track promotion policy & in combination with our robust performance management practices, we promote around 15% of our workforce every year. Regular career conversations & structured 3rd party led assessment centers along with various other data points of experience, and past performance are collated to plan for succession into key roles & also for grooming promising junior and middle managers for bigger roles in the Company.

Revenue sharing with creative teams: We have also launched a first-in-radio-industry HR practice of sharing Solutions revenues with our top creative talent. This unique practice makes our creators financial partners with us helping build a stronger bond with the Company.

### D. RISKS, CONCERNS AND CHALLENGES FACING THE COMPANY

#### Market Risk

Within the media and entertainment industry, radio has a high operating leverage given the high fixed costs. Costs can be reduced, but the same involves a lot of time and effort. During an economic slowdown, radio companies are the first ones to bear the brunt as their revenues crash instantly but costs reduce gradually. In contrast, newspaper companies can quickly rundown their costs by reducing the number of pages, the quality of paper and the number of copies printed. TV companies reduce their costs as show production reduces. However, on the flip side, as soon as there is a recovery, the profits of radio companies rise faster than all the other mediums. To immune themselves from such market risks, ENIL employed various cost cutting initiatives during the pandemic and was able to quickly improve its EBITDA levels.

### Slowdown in Radio industry

Due to the digital disruption, all traditional mediums are facing challenges. In the developed world, the newspaper industry has taken a big hit, but radio and TV have been far more resilient. In India, while the TV industry has been resilient, it has been losing its viewers to digital OTT platforms every year. We are seeing a similar trend in radio as well. Many mobile phones, especially the high-end ones, are being launched without FM tuners. Therefore, mobile users have no other option, but to use OTT apps to consume music which has made it difficult for radio companies to target the youth. On the other hand, due to increased car penetration and traffic jams, the consumption of radio within cars has been increasing. While digital products have entered the car segment, their penetration has been low. On the other hand, FM radio has a natural advantage as it provides infotainment, companionship through RJs and simply because of its ease of use.

#### **Poor Listenership**

Radio broadcasters are forced to play more ads, to offset the reduction in effective rates, the listener experience has deteriorated. If this is not corrected quickly, it could become another reason for listeners to move to digital platforms.

### **Operational and Financial Risk**

The Risk Management Framework of the Company is regularly reviewed by the Board. Risks are reviewed



and new risks are added to the framework as required. The management of the Company recognized the pandemic as a black swan event which disrupted our business. As a conscious strategy to better handle similar black swan events in the future, the Company has decided to transform even faster towards a digital-first avatar. Despite that, the Company does remain vulnerable to other unknown black swan events.

#### E. SEGMENT- WISE FINANCIAL PERFORMANCE

Management Discussion and Analysis of the Company's operations together with the discussion on financial performance with respect to operational performance should be read in conjunction with the financial statements and the related notes.

#### (1) ENIL

In FY23, there were promising signs of recovery from the impacts of the pandemic; however, the progress towards realizing the full potential of this recovery was hindered by various other disruptions such as geopolitical tensions and high inflation, which affected economies worldwide. Although revenues experienced a rebound during the year, primarily driven by increased volumes that surpassed the pre-pandemic levels, pricing remained subdued. The combination of geopolitical tensions and inflationary pressures has put constraints on pricing, making it difficult for businesses to fully regain their pre-Covid revenue levels. Despite these obstacles, the overall economic recovery showed positive signs, and it was considered the first full year of recovery after the Covid downturn.

#### Radio Mirchi

The overall business was largely driven by radio ad volumes and contribution from the digital segment. the Solutions business started the year on strong footing however 2HFY23 was muted due to a lack of sponsorships in the later part of the year. Revenues grew by 37.3% in FY2023 to ₹ 419.5 crore and EBITDA grew 59.9% to ₹ 67.5 crore. PBT improved with a loss of ₹ 6.4 crore in FY2023 compared to a loss of ₹ 36.4 crore excluding exceptional items in the previous year. Including the impact of exceptional items, the PBT for FY2023 was a loss of ₹ 24.2 crore. PAT also improved to a loss of ₹ 19.5 crore from a loss of ₹ 27.5 crore in FY2022.

#### Mirchi Digital

Total revenues from the digital business stood at

₹ 33.6 crore in FY2023, up 34% YoY from ₹ 25.1 crore in FY2022.

#### (2) Subsidiary Companies

The Company has the following subsidiaries:

- Alternate Brand Solutions (India) Limited (ABSL), a 100% subsidiary based in India.
- Entertainment Network, INC (EN, INC) and a step-down subsidiary, Entertainment Network, LLC (EN, LLC) based in the United States of America. EN, INC is a 100% subsidiary of the Company. EN, LLC is a 100% subsidiary of EN, INC.
- Global Entertainment Network Limited (GENL) (A company incorporated under the laws of the State of Qatar having its registered office in Doha, Qatar). In March 2021, the Company acquired 49% equity of GENL. The remaining 51% of equity stake is owned by another company (Marhaba FM). Basis the shareholding agreement executed by the Company with Marhaba FM, the Company has controlling interest over GENL. As a result, the investment made in GENL is treated as an investment in subsidiary as per Ind AS 110-Consolidated Financial Statements.
- Mirchi Bahrain WLL based in the Kingdom of Bahrain, a 100% subsidiary of the Company.
   Mirchi Bahrain WLL became a wholly owned subsidiary of the Company in April 2021.

Information regarding the financial performance of the Subsidiary Companies has been presented in Paragraph 34 of the Directors' Report.

#### **GENERAL**

### INTERNAL CONTROL SYSTEMS AND THEIR ADEQUACY:

The Company has a system of internal controls to ensure that all its assets are properly safeguarded and not exposed to risks arising out of unauthorized use or disposal. The Internal Control system is supplemented by programs of internal audit to ensure that the assets are properly accounted for, and the business operations are conducted in adherence to laid down policies and procedures. The internal control system also focuses on processes to ensure integrity of the Company's financial accounting and reporting processes and compliance with the Company's legal obligations. The Company has a well-defined risk management programme for identifying and mitigating risks across all the functions, which is



# Management Discussion & Analysis

reviewed by the Risk Management Committee, Audit Committee and Board of Directors of the Company periodically.

The Company has an Audit Committee of the Board of Directors which meets regularly to review *interalia* risk management policies, adequacies of internal controls, the audit findings on the various segments of the business, the financial information and other issues related to the Company's operations. The Company has adopted Integrated Reporting. The information related to the Integrated Reporting forms part of the Management Discussion  $\vartheta$  Analysis.

#### MATERIAL DEVELOPMENTS IN HUMAN RESOURCES/ INDUSTRIAL RELATIONS FRONT, INCLUDING NUMBER OF PEOPLE EMPLOYED:

Specific need-based training and development programs for employees at all levels were imparted in order to optimize the contribution of the employees to the Company's business and operations. Occupational health safety and environmental management are given utmost importance. As on March 31, 2023, the employee strength (on a permanent roll) of the Company stood at 1005. Kindly refer to Para C: Operating Performance - HR Initiatives for other details relating to Human Resources.

#### **Cautionary Statement**

Statements in this Report, particularly those which relate to Management Discussion and Analysis, describing the Company's objectives, projections, estimates and expectations, may constitute 'Forward-Looking Statements' within the meaning of applicable laws and regulations. Our Company undertakes no obligation or liability to update or revise any forward-looking statements publicly, whether as a result of new information, future events or otherwise actual results, performance, or achievements could differ materially from those either expressed or implied in such forward-looking statements. Readers are cautioned not to place undue reliance on these forward-looking statements and read in conjunction with the financial statements included herein.

Disclaimer: All the data used in the initial sections of this report has been taken from publicly available resources, and discrepancies, if any, are incidental and unintentional.

DETAILS OF SIGNIFICANT CHANGES (I.E., CHANGE OF 25% OR MORE AS COMPARED TO THE IMMEDIATELY PREVIOUS FINANCIAL YEAR) IN

# KEY FINANCIAL RATIOS, ALONG WITH DETAILED EXPLANATIONS:

Ratio	FY2023	FY2022
Debtors Turnover	3.8	3.0
Inventory Turnover	NA	NA
Interest Coverage Ratio	NA	NA
Current Ratio	2.8	3.2
Debt Equity Ratio	NA	NA
Operating Profit Margin (%)	16.1%	13.8%
Net Profit Margin (%)	(4.4)%	(8.5)%
Return on Net Worth (%)	(2.6)%	(3.5)%

**Debtors Turnover ratio**: Higher Debtor Turnover Ratio is indicative of increased revenue and collection efficiency.

Current Ratio: The reduction in Current Ratio is attributable to increased trade payables, partly offset by increased cash  $\theta$  cash equivalents.

Operating Profit Margin: Higher Operating Profit Margin is due to an increase in the total revenue and our consistent cost-saving efforts.

Net profit Margin: Negative Net Profit Margin in FY23 can be attributed to the recognition of impairment charges related to the international business and creation of provisions for onerous contract.

**Return on Net Worth:** Negative Return on Net Worth in FY23 is attributed to impairment associated with the international business and provision created for onerous contract.

#### For and on behalf of the Board of Directors

sd/-

Vineet Jain

Chairman [DIN: 00003962]

Delhi, May 4, 2023

#### **Registered Office:**

Entertainment Network (India) Limited,

CIN: L92140MH1999PLC120516, 4<sup>th</sup> Floor, 'A' Wing, Matulya Centre, Senapati Bapat Marg, Lower Parel (W), Mumbai – 400 013.

www.enil.co.in



# Management Discussion & Analysis

#### INTEGRATED REPORTING:

Integrated reporting refers to the representation of the financial and non-financial performance of a company in a single report. This helps in providing a greater context to the non-financial data such as how the company performs on environmental, social and governance (ESG) parameters, how sustainability is embedded in the core business strategy etc.

This Integrated Report of the Company for the financial year ended March 31, 2023 forms part of the Management Discussion  $\theta$  Analysis report. This report primarily captures the business model of the Company and how does the Company create, sustain and enhance the value.

#### About the purpose of the business and business model:

#### (1) Purpose of the business:

ENIL is a city-centric music and entertainment company, which conducts business via its brands-Radio Mirchi, Mirchi Plus, Mirchi 95, Mirchi Love and Kool FM. It produces content in the music and entertainment space and distributes this content via different means – FM radio/own digital app/web/external digital apps like Facebook/ Instagram/YouTube/ MX Player/ Gaana/ Spotify and others/On-ground activities/TV shows and others. Its digital content is available across various geographies and in many cases, globally.

#### (2) Business model:

The core of our business model involves monetizing our listenership, viewership, readership and footfalls via advertising/licensing/direct selling to its users. We accept audio ads on our FM network. We accept brand sponsorships for our video content that we release on TV or YouTube or social media like Facebook, Instagram or Twitter. We also get licensing revenues by giving limited rights to our video content (web series/similar content) to OTT platforms. About 2/3<sup>rd</sup> of our revenues come from core FM radio and the rest from all the other sources mentioned above.

#### (3) Resources needed to carry out the business:

There are several resources that are needed to run a company like ENIL. First and foremost are financial resources. The Company has won FM radio frequencies through auctions held by the Government of India over several years. As per government policy, the Company has had to pay the entire auction value (called "One Time Entry Fee") as an advance. Financial resources are also needed to build and operate studios and transmission facilities and offices in various cities in which we operate. Apart from financial resources, the

most important resource that is at the heart of a media and entertainment business is human resources. There are creative people who create content and build a community of listeners and viewers. There are sales and marketing people who monetize this listenership and viewership. There are many other support people who ensure the Company's operations run smoothly.

#### (4) Along the way – in doing business how does it impact the 6 capitals

Financial capital is required first to take part in auctions conducted by the Government and in setting up studios and transmission facilities. There are huge advances to be paid to the Government once the frequency is won in the auctions. Financial capital is also needed to fund working capital, advances to be paid, and other requirements. Then there is Human Capital, one of the most important part of any creative organization. We have a workforce of 1005 individuals, spread across creative, digital, sales, marketing, HR, finance, legal and other functions. It is on the back of these people that Mirchi has become the leader in its line of business. Then there is Intellectual capital in the form of various Intellectual Properties that the Company owns. Brand Mirchi is one of the most powerful brands in the Country. Then there are other IPs that belong to the Company including iconic properties like Mirchi Music Awards, Mirchi Cover Star, Mirchi Rock & Dhol, Mirchi Neon Run, Mirchi Top 20 and so many more. Our IPs help build strength for the Company in operations in all countries. To a limited extent, we also use manufactured capital when we produce events and concerts on-ground. Social and relationship capital is very important in our business because sustained business growth requires us to maintain a strong bond with our listeners, viewers, event attendees and our advertisers.

#### (5) Inputs: most material for the organization:

As covered above, financial capital, human capital, social and relationship capital and intellectual capital are the most important "materials" for the organization.

# Kind of capital we depend upon and how we delivered value:

#### (1) Financial capital and Manufactured capital:

Financial capital refers to the pool of funds available to an organization for use in the production of goods or provision of services, which is obtained through financing, such as equity, debt or generated through operations or investments. Manufactured capital refers to the manufactured physical objects that are available to an organization for use in the production



# Management Discussion & Analysis

of goods or the provision of services, including building, equipment, infrastructure, etc. Kindly refer to the Board of Directors' Report (Para 1: Financial Highlights, Para 2: Financial Performance, Operations and State of the Company's affairs), Financial Statements; read with the Management Discussion & Analysis report (Para C: Operating Performance).

#### (2) Intellectual capital:

As mentioned earlier, intellectual capital is represented in the form of the Company's IPs. The most important IP is the brand Mirchi itself. There are several other IPs that the Company has created that are mentioned in a previous section.

#### (3) Human Capital:

As on March 31, 2023, the employee strength (on the permanent roll) of the Company was 1005. Specific need-based training and development programs for all levels of employees were imparted in order to optimize the contribution of the employees to the Company's business and operations. The Company constantly focuses on various measures in providing training & development, employees empowerment, constructive evaluation and employees engagement. Kindly refer to the Management Discussion & Analysis report (Para C: Operating Performance - HR Initiatives).

#### (4) Social and Relationship Capital:

This relates to the relationships within and between communities, group of stakeholders and other networks, and ability to share information to enhance individual and collective well-being. Kindly refer to the Management Discussion & Analysis report (Para C: Operating Performance).

#### (5) Natural Capital:

The Company is in the business of Media & Entertainment. The operations of the Company are not energy intensive. Nevertheless, continuous efforts such as installation of energy efficient electronic devices, implementation of SOPs etc. aimed at reducing energy consumption are being made by the Company and its employees to reduce the wastage of scarce energy resources.

#### How we create value:

- We create value by producing high-quality entertainment shows, in audio/video/text and onground forms.
- We create value by monetizing the listenership, viewership, readership and footfalls we general from our content.

- We create value by empowering our team members to build a culture of creativity in the company.
- The value we create is recognized by the awards we receive: Kindly refer to the Management Discussion & Analysis report (Para C: Operating Performance -Awards & Recognition).
- CSR initiatives: Relevant details regarding CSR Policy development and implementation has been stated in the Directors' Report at para 12 (CSR Committee) read with the as *Annexure B* to the Board of Directors' Report.

#### How we sustain and enhance the value:

- Application of good corporate governance practices: The Company is adhering to good corporate governance practices in every sphere of its operations. The Company has taken adequate steps to comply with the applicable provisions of Corporate Governance as stipulated under the Securities and Exchange Board of India (Listing Obligations and Disclosure Requirements) Regulations, 2015 ['Listing Regulations']. Kindly refer to the separate report on Corporate Governance, enclosed as a part of the Board of Directors' Report.
- Set of various Policies and Code of Conducts: In compliance with the regulatory requirements and effective implementation of Corporate Governance practices, the Company has adopted various policies and codes in accordance with the applicable provisions of the Companies Act, 2013 and Listing Regulations. Kindly refer to the separate report on Corporate Governance, enclosed as a part of the Board of Directors' Report.
- Risk Management: Kindly refer to the Board of Directors' Report (para 31 – Risk Management).

#### For and on behalf of the Board of Directors

sd/-

Vineet Jain

Chairman [DIN: 00003962]

Delhi, May 4, 2023

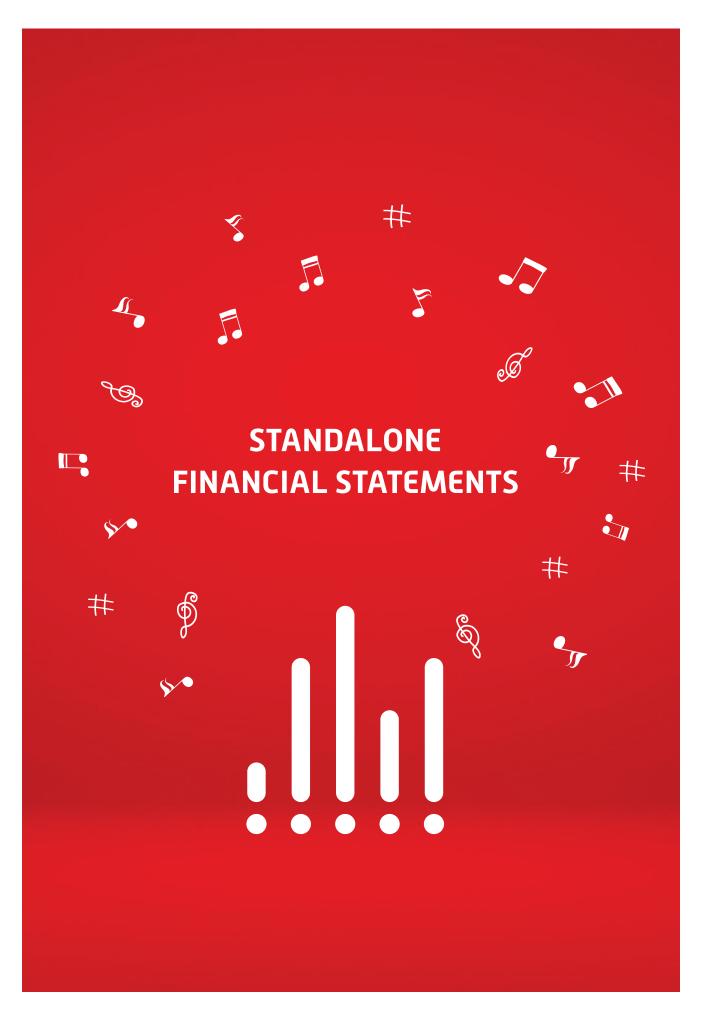
#### **Registered Office:**

Entertainment Network (India) Limited,

CIN: L92140MH1999PLC120516, 4<sup>th</sup> Floor, 'A' Wing, Matulya Centre, Senapati Bapat Marg, Lower Parel (W), Mumbai – 400 013.

www.enil.co.in







To the Members of Entertainment Network (India) Limited

Report on the Audit of the Standalone Financial Statements

#### **Opinion**

- 1. We have audited the accompanying standalone financial statements of Entertainment Network (India) Limited ('the Company'), which comprise the Balance Sheet as at 31 March 2023, the Statement of Profit and Loss (including Other Comprehensive Income), the Statement of Cash Flow and the Statement of Changes in Equity for the year then ended, and notes to the standalone financial statements, including a summary of the significant accounting policies and other explanatory information.
- In our opinion and to the best of our information and according to the explanations given to us, the aforesaid standalone financial statements give the information required by the Companies Act, 2013 ('the Act') in the manner so required and give a true and fair view in conformity with the Indian Accounting Standards ('Ind AS') specified under section 133 of the Act read with the Companies (Indian Accounting Standards) Rules, 2015 and other accounting principles generally accepted in India, of the state of affairs of the Company as at 31 March 2023, and its loss including other comprehensive income, its cash flows and the changes in equity for the year ended on that date.

#### **Basis for Opinion**

3. We conducted our audit in accordance with the Standards on Auditing specified under section 143(10) of the Act. Our responsibilities under those standards are further described in the Auditor's Responsibilities for the Audit of the Standalone Financial Statements section of our report. We are independent of the Company in accordance with the Code of Ethics issued by the Institute of Chartered Accountants of India ('ICAI') together with the ethical requirements that are relevant to our audit of the financial statements under the provisions of the Act and the rules thereunder, and we have fulfilled our other ethical responsibilities in accordance with these requirements and the Code of Ethics. We believe that the audit evidence we have obtained is sufficient and appropriate to provide a basis for our opinion.

#### **Key Audit Matters**

- 4. Key audit matters are those matters that, in our professional judgment, were of most significance in our audit of the standalone financial statements of the current period. These matters were addressed in the context of our audit of the financial statements as a whole, and in forming our opinion thereon, and we do not provide a separate opinion on these matters.
- 5. We have determined the matters described below to be the key audit matters to be communicated in our report.

#### **Key audit matters**

#### Impairment of investment in subsidiaries

The Company has investments of ₹ 884.23 lakhs (net of impairment amount ₹ 1,515.35 lakhs) in Entertainment Network Inc. and Mirchi Bahrain W.L.L, its wholly owned subsidiaries being carried at cost in accordance with Ind AS 27, Separate Financial Statements as mentioned in note 8 to the accompanying financial statements.

Refer note 2(xvi) for the accounting policy on impairment of such investments adopted by the Company.

The subsidiaries have incurred losses in the current year and the carrying value of such investments exceed the net worth of the respective subsidiaries, Considering the existence of aforesaid impairment indicators in the current year, the Company has assessed the recoverable amounts of each investment by comparing the fair value (less costs of disposal) and carrying amount of the investment as on the reporting date in accordance with Ind AS 36, Impairment of assets.

#### How our audit addressed the key audit matter

Our audit procedures included, but were not limited to, the following:

- a) Obtained an understanding of the management's process for identification of impairment indicators and evaluated the design and tested the operating effectiveness of internal controls over such identification and impairment measurement through fair valuation of identified investments.
- b) Involved auditor's experts to assess the appropriateness of the valuation methodologies used by the management and reviewed the appropriateness of key valuation assumptions including the estimates around business and cash flow projections, growth rates, discount rates estimated future operating and capital expenditure amongst others used within the discounted cash flow model.



#### **Key audit matters**

The management estimate of the recoverable amounts c) of the identified investments has been determined through discounted cash flow model with the help of a management expert. Such valuation method involves significant judgment in carrying out the impairment assessment and the key assumptions included estimates around business and cash flow projections, growth rates, discount rates, estimated future operating and capital expenditure amongst others. Changes to these assumptions could lead to material changes in estimated recoverable amounts, resulting in impairment.

Based on the aforesaid assessment the Company has recorded impairment charge, as mentioned in Note 46 (a) and (b) to the standalone financial statements, during the f) year ended 31 March 2023 as the recoverable amount is higher than the carrying value.

Considering the materiality of the carrying amounts, q) the inherent subjectivity, complexity and significance of judgment involved, impairment assessment of aforesaid investments, we have considered it to be a key audit matter for the current year's audit.

Evaluated and challenged management's assumptions such as implied growth rates during explicit period and discount rate for their reasonableness based on our understanding of the business of the respective subsidiary companies, past results and external factors such as industry trends and forecasts.

How our audit addressed the key audit matter

- Obtained and evaluated sensitivity analysis performed by the management on key assumptions of implied growth rates during explicit period and discount rates.
- Tested the mathematical accuracy of the management computations with regard to cash flows and sensitivity analysis.
- Reconciled the cash flow projections used in aforesaid valuations to the business plans approved by the Board of Directors of the Company
- Performed independent sensitivity analysis of aforesaid key assumptions to assess the effect of reasonably possible variations on the current estimated recoverable amount for each of the identified investments to evaluate sufficiency of headroom between recoverable value and carrying amount.
- h) Obtained and evaluated the appropriateness of onerous contract provisions under Ind AS 37, Provisions, Contingent Liabilities and Contingent Assets for the year ended 31 March 2023.
- Evaluated the appropriateness and adequacy of the disclosures made in the standalone financial statements, in respect of impairment assessment of specified non-current financial assets as required by applicable financial reporting framework.

# equipment, Right-to-use of assets and Intangible assets the following:

The Company has non-financial assets in the form of Property, Plant and Equipment, Right- to-use of assets and Intangible assets ('specified non-financial assets') which are carried at cost less accumulated depreciation/ amortization and impairment (if any) amounting to ₹ 5,172.20 lakhs, ₹ 13,423.71 lakhs and ₹ 34,933.68 lakhs respectively as at 31 March 2023.

Impairment Assessment of Property, plant and Our audit procedures included, but were not limited to,

- Obtained an understanding of and evaluated the process and controls designed and implemented by the management to assess the potential impairment of non-financial assets. Further, tested the operating effectiveness of such controls during the year.
- Evaluated the Company's accounting policy in respect of impairment assessment, and the methods and models used to determine the recoverable amounts of property, plant and equipment, right-to-use of assets and intangible assets, in accordance with the requirements of Ind AS 36.



#### **Key audit matters**

As at 31 March 2023, in view of recent business losses which was determined to be an impairment indicator under the requirements of Ind AS 36. Impairment of Assets ('Ind AS 36'), the Company has performed an impairment assessment of all the specified non-financial assets using discounted cash flow method to assess the value-in-use of such assets, which requires judgement in respect of certain key inputs such as future cash flows, determining an appropriate discount rate, etc.

Based on the aforesaid assessment the Company has not recorded further impairment charge against the nonfinancial assets during the year ended 31 March 2023 including for the assets related to 'Mirchi Love' and 'Kool FM', as the recoverable amount is higher than the carrying

We considered impairment assessment of property, plant and equipment, right-to-use of assets and intangible assets as a key audit matter in the current year audit because of the significant judgement and management estimates involved around impairment assessment.

#### How our audit addressed the key audit matter

- Reviewed the process of determination of the level at which the impairment assessment was performed by the Company and assessed that the same is in line with the requirements of Ind AS 36 considering the nature of the Company's operations.
- Involved our internal valuation experts and reviewed the appropriateness of the key valuation assumptions including the discount rates used within the discounted cash flow model.
- Evaluated the reasonableness of the key inputs and assumptions such as growth rates, etc. used by the management in cash flow projections basis our understanding of the business and by comparing it with readily available market information and underlying macro-economic factors.
- Performed sensitivity analysis on the assumptions used in projections to ensure significant headroom.
- Compared the carrying value of the net assets with the estimated discounted future cash flows determined by the management and ensured arithmetical accuracy of management impairment assessment workings as above

Evaluated the adequacy of the disclosures made in the standalone financial statements, in respect of impairment assessment of specified non-financial assets as required by applicable financial reporting framework.

# branded and managed solutions business

The Company earns revenue from providing branded • and managed solutions business that involves providing various services which includes managing and organising Concerts, Award shows, on air properties, brand licensing, multimedia and digital services and managing intellectual properties and activities or events of clients. Revenue from these contracts is recognized over a period of time in accordance with the requirements of Ind AS 115, Revenue from Contracts with Customers ('Ind AS 115').

Refer Note 26 A II for the revenue recorded for the year pertaining to aforesaid business and Note 2(ii) for the related accounting policy adopted by the management in this respect.

These services involve multiple performance obligations and transaction price is allocated to such identified separate performance obligations as per standalone selling prices determined by the management for such performance obligations.

Recognition of revenue and related contract costs for Our audit procedures included, but were not limited to, the following:

- Obtained Company's accounting policies pertaining to revenue recognition and assessed compliance with the requirements of Ind AS 115.
- Obtained an understanding of the management's process, and evaluated the design and tested the operating effectiveness of controls around revenue recognition from branded and managed solutions business including for identification of performance obligations and allocation of transaction price towards such performance obligations.
- On a sample basis, read the contracts and inspected other supporting documents/evidence to evaluate appropriateness of management's evaluation of identification of contractual obligations/ deliverables to the customers, determination of progress of completion of these deliverables and recording of related revenues and costs incurred along with the estimation of balance performance obligations and related revenues and costs to complete the remaining contractual obligations, pertaining to such contracts.



#### **Key audit matters**

of performance obligations satisfied and the proportion of contract costs incurred to date and costs that are to be recognized as 'contract assets' under the requirements of Ind AS 115, which involves significant management judgments.

Given the significant estimation involved for branded and solutions business, we have identified this as a key audit.

#### Recoverability assessment of deferred tax assets

As detailed in note 10 A to the standalone financial statements, the Company has deferred tax assets ('DTA') (net) amounting to ₹ 3,585.72 lakhs outstanding as at 31 March 2023 which includes ₹ 5,475.39 lakhs of DTA recognized on Minimum Alternate Tax ('MAT') credit and ₹ 2,086.46 lakhs DTA recognised on brought forward business losses.

Refer Note 2(xiv) for the related accounting policy adopted by the Company on deferred tax.

The Company's ability to utilise the deferred tax assets is assessed by the management at the close of each reporting period and it depends upon the forecasts of future results that the Company expects to achieve within the period by which such MAT credit and brought forward business • losses may be adjusted as governed by the provisions of the Income Tax Act, 1961.

As per the management's assessment, the financial projections show a significant increase in profitability over the coming years, which will result in increase in • income tax liability against which the available MAT credit and brought forward business losses can be utilised as mentioned above.

Such financial projections about the growth in business operations and activities involves significant management judgement and estimates.

We have identified recoverability assessment of deferred tax assets based on expected utilisation of MAT credit and brought forward business losses, as a key audit matter in the current year audit considering the materiality of the amounts and significant judgment involved in estimation of future taxable profits and the probability of utilising the MAT credit and tax losses.

#### How our audit addressed the key audit matter

Further, given the nature of these contracts, revenue Evaluated the adequacy for disclosure made by the recognition involves estimation to determine the extent management in the accompanying standalone financial statements in respect of revenue recognition from the specified business in accordance with the requirements of applicable financial reporting framework.

> Our audit procedures included, but were not limited to, the following:

- Obtained understanding and evaluation of the process and controls designed and implemented by the management over recognition and recoverability assessment of DTA based on the evaluation of Company's ability to generate sufficient taxable profits in foreseeable future allowing the use of deferred tax assets on MAT credit and Business losses within the time prescribed by income tax laws. Further, tested the operating effectiveness of such controls.
- Obtained the financial projections prepared by the management and verified the cash flow forecasts used in the recoverability assessment of DTA to the approved business plans.
- Reviewed the historical accuracy of the cash flow projections prepared by the management in prior periods. Obtained understanding from the management about the predicted business growth and viability of achieving those projections.
- Evaluated management's assessment of time period available for adjustment of such deferred tax assets on MAT credit and Business losses as per provisions of the Income Tax Act, 1961 and appropriateness of the accounting treatment with respect to the recognition of deferred tax assets on MAT credit and business losses as per the requirements of Ind AS 12, Income Taxes.

Assessed the adequacy of the disclosures made in the standalone financial statements in respect of aforesaid DTA balances in accordance with the requirements of applicable financial reporting framework.



#### **Key audit matters**

#### Expected credit losses ('ECL') on trade receivables

The Company assesses impairment provision for doubtful treceivables, based on Expected Credit Loss (ECL) model, as per Ind AS 109, Financial Instruments to state the entity's trade receivables to their carrying amount, which approximates their fair value. Management evaluates and calculates the expected credit losses using a provision matrix based on historical credit loss experience, specific reviews of customer accounts, experience with such customers, current economic and business conditions and industry assessment. In calculating expected credit loss, the Company has considered related credit information for its customers to estimate the probability of default in future. The Company has trade receivables (net of provision) of ₹ 12,978.56 lakhs and provision of ₹ 2,936.24 lakhs as on balance sheet date.

The appropriateness of the provision for expected credit loss is subjective due to the high degree of judgment applied by management in determining the provisioning matrix. Due to the significance of trade receivables and the related estimation uncertainty this is considered as a key audit matter in the current year.

#### How our audit addressed the key audit matter

Our audit procedures included, but were not limited to, the following:

- Obtained understanding of management's process over credit origination, credit monitoring and credit remediation by evaluating the Company's impairment policy and methodology;
- Evaluated management's continuous assessment of the assumptions used in the impairment provision matrix. These considerations include whether there are regular receipts from the customers, the Company's past collection history as well as an assessment of the customers' credit ability to make payments.
- Obtained the ageing analysis of trade receivables and tested on a sample basis, the ageing of trade receivables at year end and discussed with management the reasons of any long outstanding amounts where no provisions were recorded and also evaluated management's assumptions used in determining the impairment provision, through detailed analyses of ageing of receivables, assessment of material overdue individual trade receivables and past trends of bad debts charged to the statement of profit and loss.
- Verified mathematical accuracy of provision computation based on model considered by the management.

Assessed the adequacy for disclosure made by the management in the accompanying standalone financial statements in respect of ECL in accordance with the requirements of applicable financial reporting framework.

#### Information other than the Standalone Financial Statements and Auditor's Report thereon

6. The Company's Board of Directors are responsible for the other information. The other information comprises the information included in the Annual Report, but does not include the standalone financial statements and our auditor's report thereon. The Annual Report is expected to be made available to us after the date of this auditor's report.

Our opinion on the standalone financial statements does not cover the other information and we do not express any form of assurance conclusion thereon.

In connection with our audit of the standalone financial statements, our responsibility is to read the other information identified above when it becomes available and, in doing so, consider whether the other information is materially inconsistent with the standalone financial statements or our knowledge obtained in the audit or otherwise appears to be materially misstated.

When we read the Annual Report, if we conclude that there is a material misstatement therein, we are required to communicate the matter to those charged with governance.



#### Responsibilities of Management and Those Charged with Governance for the Standalone Financial Statements

- 7. The accompanying standalone financial statements have been approved by the Company's Board of Directors. The Company's Board of Directors are responsible for the matters stated in section 134(5) of the Act with respect to the preparation and presentation of these standalone financial statements that give a true and fair view of the financial position, financial performance including other comprehensive income, changes in equity and cash flows of the Company in accordance with the Ind AS specified under section 133 of the Act and other accounting principles generally accepted in India. This responsibility also includes maintenance of adequate accounting records in accordance with the provisions of the Act for safeguarding of the assets of the Company and for preventing and detecting frauds and other irregularities; selection and application of appropriate accounting policies; making judgments and estimates that are reasonable and prudent; and design, implementation and maintenance of adequate internal financial controls, that were operating effectively for ensuring the accuracy and completeness of the accounting records, relevant to the preparation and presentation of the financial statements that give a true and fair view and are free from material misstatement, whether due to fraud or error.
- 8. In preparing the standalone financial statements, the Board of Directors are responsible for assessing the Company's ability to continue as a going concern, disclosing, as applicable, matters related to going concern and using the going concern basis of accounting unless the Board of Directors either intend to liquidate the Company or to cease operations, or has no realistic alternative but to do so.
- 9. Those Board of Directors are also responsible for overseeing the Company's financial reporting process.

#### Auditor's Responsibilities for the Audit of the Standalone Financial Statements

- 10. Our objectives are to obtain reasonable assurance about whether the standalone financial statements as a whole are free from material misstatement, whether due to fraud or error, and to issue an auditor's report that includes our opinion. Reasonable assurance is a high level of assurance, but is not a guarantee that an audit conducted in accordance with Standards on Auditing will always detect a material misstatement when it exists. Misstatements can arise from fraud or error and are considered material if, individually or in the aggregate, they could reasonably be expected to influence the economic decisions of users taken on the basis of these standalone financial statements.
- 11. As part of an audit in accordance with Standards on Auditing, specified under section 143(10) of the Act we exercise professional judgment and maintain professional skepticism throughout the audit. We also:
  - Identify and assess the risks of material misstatement of the standalone financial statements, whether due to fraud or error, design and perform audit procedures responsive to those risks, and obtain audit evidence that is sufficient and appropriate to provide a basis for our opinion. The risk of not detecting a material misstatement resulting from fraud is higher than for one resulting from error, as fraud may involve collusion, forgery, intentional omissions, misrepresentations, or the override of internal control;
  - Obtain an understanding of internal control relevant to the audit in order to design audit procedures that are
    appropriate in the circumstances. Under section 143(3)(i) of the Act we are also responsible for expressing our
    opinion on whether the Company has adequate internal financial controls with reference to financial statements
    in place and the operating effectiveness of such controls;
  - Evaluate the appropriateness of accounting policies used and the reasonableness of accounting estimates and related disclosures made by management;
  - Conclude on the appropriateness of Board of Directors' use of the going concern basis of accounting and, based on the audit evidence obtained, whether a material uncertainty exists related to events or conditions that may cast significant doubt on the Company's ability to continue as a going concern. If we conclude that a material uncertainty exists, we are required to draw attention in our auditor's report to the related disclosures in the standalone financial statements or, if such disclosures are inadequate, to modify our opinion. Our conclusions are based on the audit evidence obtained up to the date of our auditor's report. However, future events or conditions may cause the Company to cease to continue as a going concern; and



- Evaluate the overall presentation, structure and content of the standalone financial statements, including the
  disclosures, and whether the standalone financial statements represent the underlying transactions and events in
  a manner that achieves fair presentation;
- 12. We communicate with those charged with governance regarding, among other matters, the planned scope and timing of the audit and significant audit findings, including any significant deficiencies in internal control that we identify during our audit.
- 13. We also provide those charged with governance with a statement that we have complied with relevant ethical requirements regarding independence, and to communicate with them all relationships and other matters that may reasonably be thought to bear on our independence, and where applicable, related safeguards.
- 14. From the matters communicated with those charged with governance, we determine those matters that were of most significance in the audit of the standalone financial statements of the current period and are therefore the key audit matters. We describe these matters in our auditor's report unless law or regulation precludes public disclosure about the matter or when, in extremely rare circumstances, we determine that a matter should not be communicated in our report because the adverse consequences of doing so would reasonably be expected to outweigh the public interest benefits of such communication.

#### **Report on Other Legal and Regulatory Requirements**

- 15. As required by section 197(16) of the Act based on our audit, we report that the Company has paid remuneration to its directors during the year in accordance with the provisions of and limits laid down under section 197 read with Schedule V to the Act.
- 16. As required by the Companies (Auditor's Report) Order, 2020 ('the Order') issued by the Central Government of India in terms of section 143(11) of the Act we give in the **Annexure I** a statement on the matters specified in paragraphs 3 and 4 of the Order, to the extent applicable.
- 17. Further to our comments in **Annexure I**, as required by section 143(3) of the Act based on our audit, we report, to the extent applicable, that:
  - a) We have sought and obtained all the information and explanations which to the best of our knowledge and belief were necessary for the purpose of our audit of the accompanying standalone financial statements;
  - b) In our opinion, proper books of account as required by law have been kept by the Company so far as it appears from our examination of those books;
  - c) The standalone financial statements dealt with by this report are in agreement with the books of account;
  - In our opinion, the aforesaid standalone financial statements comply with Ind AS specified under section 133 of the Act;
  - e) On the basis of the written representations received from the directors and taken on record by the Board of Directors, none of the directors is disqualified as on 31 March 2023 from being appointed as a director in terms of section 164(2) of the Act;
  - f) With respect to the adequacy of the internal financial controls with reference to standalone financial statements of the Company as on 31 March 2023 and the operating effectiveness of such controls, refer to our separate Report in Annexure II wherein we have expressed an unmodified opinion; and
  - g) With respect to the other matters to be included in the Auditor's Report in accordance with rule 11 of the Companies (Audit and Auditors) Rules, 2014 (as amended), in our opinion and to the best of our information and according to the explanations given to us:
    - i. the Company, as detailed in note 42 to the standalone financial statements, has disclosed the impact of pending litigation on its financial position as at 31 March 2023;
    - ii. the Company did not have any long-term contracts including derivative contracts for which there were any material foreseeable losses as at 31 March 2023;



- iii. There has been no delay in transferring amounts, required to be transferred, to the Investor Education and Protection Fund by the Company during the year ended 31 March 2023;
- iv. a. The management has represented that, to the best of its knowledge and belief, as disclosed in note 49 to the standalone financial statements, no funds have been advanced or loaned or invested (either from borrowed funds or securities premium or any other sources or kind of funds) by the Company to or in any person or entity, including foreign entities ('the intermediaries'), with the understanding, whether recorded in writing or otherwise, that the intermediary shall, whether, directly or indirectly lend or invest in other persons or entities identified in any manner whatsoever by or on behalf of the Company ('the Ultimate Beneficiaries') or provide any guarantee, security or the like on behalf the Ultimate Beneficiaries;
  - b. The management has represented that, to the best of its knowledge and belief, as disclosed in note 49 to the standalone financial statements, no funds have been received by the Company from any person or entity, including foreign entities ('the Funding Parties'), with the understanding, whether recorded in writing or otherwise, that the Company shall, whether directly or indirectly, lend or invest in other persons or entities identified in any manner whatsoever by or on behalf of the Funding Party ('Ultimate Beneficiaries') or provide any guarantee, security or the like on behalf of the Ultimate Beneficiaries; and
  - c. Based on such audit procedures performed as considered reasonable and appropriate in the circumstances, nothing has come to our notice that has caused us to believe that the management representations under sub-clauses (a) and (b) above contain any material misstatement.
- v. The final dividend paid by the Company during the year ended 31 March 2023 in respect of such dividend declared for the previous year is in accordance with section 123 of the Act to the extent it applies to payment of dividend and as stated in note 36 to the accompanying standalone financial statements, the Board of Directors of the Company have proposed final dividend for the year ended 31 March 2023 which is subject to the approval of the members at the ensuing Annual General Meeting. The dividend declared is in accordance with section 123 of the Act to the extent it applies to declaration of dividend.
- vi. Proviso to Rule 3(1) of the Companies (Accounts) Rules, 2014 requires all companies which use accounting software for maintaining their books of account, to use such an accounting software which has a feature of audit trail, with effect from the financial year beginning on 1 April 2023 and accordingly, reporting under Rule 11(g) of Companies (Audit and Auditors) Rules, 2014 (as amended) is not applicable for the current financial year.

For Walker Chandiok & Co LLP

Chartered Accountants Firm's Registration No.: 001076N/N500013

**Gautam Wadhera** 

Partner

Membership Number: 508835 UDIN: 23508835BGXHXC8036

Place: Mumbai Date: 04 May 2023



#### to the Independent Auditor's Report

Annexure I referred to in Paragraph 16 of the Independent Auditor's Report of even date to the members of Entertainment Network (India) Limited on the standalone financial statements for the year ended 31 March 2023

In terms of the information and explanations sought by us and given by the Company and the books of account and records examined by us in the normal course of audit, and to the best of our knowledge and belief, we report that:

- (i) (a) (A) The Company has maintained proper records showing full particulars, including quantitative details and situation of property, plant and equipment, right of use assets and investment property.
  - (B) The Company has maintained proper records showing full particulars of intangible assets.
  - (b) The Company has a regular programme of physical verification of its property, plant and equipment, right of use assets and investment property under which the assets are physically verified in a phased manner over a period of 3 years, which in our opinion, is reasonable having regard to the size of the Company and the nature of its assets. In accordance with this programme, certain property, plant and equipment, right of use assets and investment property were verified during the year and no material discrepancies were noticed on such verification
  - (c) The title deeds of all the immovable properties (including investment properties) held by the Company (other than properties where the Company is the lessee and the lease agreements are duly executed in favour of the lessee) disclosed in note 6 to the standalone financial statements are held in the name of the Company.
  - (d) The Company has not revalued its Property, Plant and Equipment including Right of Use assets or intangible assets during the year.
  - (e) No proceedings have been initiated or are pending against the Company for holding any benami property under the Prohibition of Benami Property Transactions Act, 1988 (as amended) and rules made thereunder.
- (ii) (a) The Company does not hold any inventory. Accordingly, reporting under clause 3(ii)(a) of the Order is not applicable to the Company.
  - (b) The Company has not been sanctioned working capital limits by banks or financial institutions on the basis of security of current assets at any point of time during the year. Accordingly, reporting under clause 3(ii)(b) of the Order is not applicable to the Company.
- (iii) (a) The Company has provided loan to a Subsidiary and during the year as per details given below:

Particulars	Loans
Aggregate amount provided/granted during the year:	₹ 150 lakhs
- Subsidiary  Balance outstanding as at balance sheet date in respect of above cases:	 Nil
- Subsidiary	

- (b) The Company has not provided any guarantee or given any security or advances in the nature of loans during the year. However, the Company has made investment in two entities amounting to ₹ 980.23 lakhs as at 31 March 2023 (year-end balance ₹ 1,529.90 lakhs) and in our opinion, and according to the information and explanations given to us, such investments made are, prima facie, not prejudicial to the interest of the Company.
- (c) The Company does not have any outstanding advances in the nature of loans at the beginning of the current year nor has granted any advances in the nature of loans during the year. In respect of loans granted by the Company, the schedule of repayment of principal and payment of interest has been stipulated and the repayments/receipts of principal and interest are regular.



#### to the Independent Auditor's Report

- (d) There is no overdue amount in respect of loans granted to such companies, firms, LLPs or other parties.
- (e) The Company has not granted any loan or advance in the nature of loan which has fallen due during the year. Further, no fresh loans were granted to any party to settle the overdue loans/advances in nature of loan that existed as at the beginning of the year.
- (f) The Company has not granted any loan or advance in the nature of loan, which is repayable on demand or without specifying any terms or period of repayment.
- (iv) In our opinion, and according to the information and explanations given to us, the Company has complied with the provisions of section 186 of the Act in respect of investments made and loan granted, as applicable. Further, the Company has not entered into any transaction covered under section 185 and section 186 of the Act in respect of guarantees and security provided by it.
- (v) In our opinion, and according to the information and explanations given to us, the Company has not accepted any deposits or there are no amounts which have been deemed to be deposits within the meaning of sections 73 to 76 of the Act and the Companies (Acceptance of Deposits) Rules, 2014 (as amended). Accordingly, reporting under clause 3(v) of the Order is not applicable to the Company.
- (vi) The Central Government has specified maintenance of cost records under sub-section (1) of section 148 of the Act only in respect of radio broadcasting services provided by the Company. We have broadly reviewed the books of account maintained by the Company pursuant to the Rules made by the Central Government for the maintenance of cost records under the aforesaid section, and are of the opinion that, prima facie, the prescribed accounts and records have been made and maintained. However, we have not made a detailed examination of the cost records with a view to determine whether they are accurate or complete.
- (vii) (a) In our opinion, and according to the information and explanations given to us, the Company is regular in depositing undisputed statutory dues including goods and services tax, provident fund, employees' state insurance, income-tax, cess and other material statutory dues, as applicable, with the appropriate authorities. Further, no undisputed amounts payable in respect thereof were outstanding at the year-end for a period of more than six months from the date they became payable.
  - (b) According to the information and explanations given to us, there are no statutory dues referred in sub-clause (a) which have not been deposited with the appropriate authorities on account of any dispute except for the following:

Name of the statute	Nature of dues	Amount paid under Protest (₹)	Period to which the amount relates	Forum where dispute is pending
Income Tax Act, 1961	Income Tax	203,535,281	Assessment Year 2013-14	Commissioner of Income Tax (Appeals)

- (viii) According to the information and explanations given to us, no transactions were surrendered or disclosed as income during the year in the tax assessments under the Income Tax Act, 1961 (43 of 1961) which have not been previously recorded in the books of account.
- (ix) (a) According to the information and explanations given to us, the Company does not have any loans or other borrowings from any lender. Accordingly, reporting under clause 3(ix)(a) of the Order is not applicable to the Company.
  - (b) According to the information and explanations given to us including representation received from the management of the Company, and on the basis of our audit procedures, we report that the Company has not been declared a willful defaulter by any bank or financial institution or government or any government authority.
  - (c) In our opinion and according to the information and explanations given to us, the Company has not raised any money by way of term loans during the year and did not have any term loans outstanding at the beginning of the current year. Accordingly, reporting under clause 3(ix)(c) of the Order is not applicable to the Company.



#### to the Independent Auditor's Report

- (d) In our opinion and according to the information and explanations given to us, the Company has not raised any funds on short term basis during the year or in any previous year. Accordingly, reporting under clause 3(ix)(d) of the Order is not applicable to the Company.
- (e) According to the information and explanations given to us and on an overall examination of the financial statements of the Company, the Company has not taken any funds from any entity or person on account of or to meet the obligations of its subsidiaries.
- (f) According to the information and explanations given to us, the Company has not raised any loans during the year on the pledge of securities held in its subsidiaries.
- (x) (a) The Company has not raised any money by way of initial public offer or further public offer (including debt instruments), during the year. Accordingly, reporting under clause 3(x)(a) of the Order is not applicable to the Company.
  - (b) According to the information and explanations given to us and on the basis of our examination of the records of the Company, the Company has not made any preferential allotment or private placement of shares or (fully, partially or optionally) convertible debentures during the year. Accordingly, reporting under clause 3(x) (b) of the Order is not applicable to the Company.
- (xi) (a) To the best of our knowledge and according to the information and explanations given to us, no fraud by the Company or on the Company has been noticed or reported during the period covered by our audit.
  - (b) According to the information and explanations given to us including the representation made to us by the management of the Company, no report under sub-section 12 of section 143 of the Act has been filed by the auditors in Form ADT-4 as prescribed under Rule 13 of Companies (Audit and Auditors) Rules, 2014, with the Central Government for the period covered by our audit.
  - (c) According to the information and explanations given to us including the representation made to us by the management of the Company, there are no whistle-blower complaints received by the Company during the year
- (xii) The Company is not a Nidhi Company and the Nidhi Rules, 2014 are not applicable to it. Accordingly, reporting under clause 3(xii) of the Order is not applicable to the Company.
- (xiii) In our opinion and according to the information and explanations given to us, all transactions entered into by the Company with the related parties are in compliance with sections 177 and 188 of the Act, where applicable. Further, the details of such related party transactions have been disclosed in the financial statements, as required under Indian Accounting Standard (Ind AS) 24, Related Party Disclosures specified in Companies (Indian Accounting Standards) Rules 2015 as prescribed under section 133 of the Act.
- (xiv) (a) In our opinion and according to the information and explanations given to us, the Company has an internal audit system as per the provisions of section 138 of the Act which is commensurate with the size and nature of its business.
  - (b) We have considered the reports issued by the Internal Auditors of the Company till date for the period under audit.
- (xv) According to the information and explanation given to us, the Company has not entered into any non-cash transactions with its directors or persons connected with its directors and accordingly, reporting under clause 3(xv) of the Order with respect to compliance with the provisions of section 192 of the Act are not applicable to the Company.
- (xvi) (a) The Company is not required to be registered under section 45-IA of the Reserve Bank of India Act, 1934. Accordingly, reporting under clauses 3(xvi)(a), (b) and (c) of the Order are not applicable to the Company.
  - (d) Based on the information and explanations given to us and as represented by the management of the Company, the Group (as defined in Core Investment Companies (Reserve Bank) Directions, 2016) does not have any CIC.



Place: Mumbai

Date: 04 May 2023

#### to the Independent Auditor's Report

- (xvii) The Company has not incurred any cash losses in the current financial year as well as the immediately preceding financial year.
- (xviii) There has been no resignation of the statutory auditors during the year. Accordingly, reporting under clause 3(xviii) of the Order is not applicable to the Company.
- (xix) According to the information and explanations given to us and on the basis of the financial ratios, ageing and expected dates of realisation of financial assets and payment of financial liabilities, other information accompanying the standalone financial statements, our knowledge of the plans of the Board of Directors and management and based on our examination of the evidence supporting the assumptions, nothing has come to our attention, which causes us to believe that any material uncertainty exists as on the date of the audit report indicating that Company is not capable of meeting its liabilities existing at the date of balance sheet as and when they fall due within a period of one year from the balance sheet date. We, however, state that this is not an assurance as to the future viability of the company. We further state that our reporting is based on the facts up to the date of the audit report and we neither give any guarantee nor any assurance that all liabilities falling due within a period of one year from the balance sheet date, will get discharged by the company as and when they fall due.
- (xx) According to the information and explanations given to us, the Company has met the criteria as specified under subsection (1) of section 135 of the Act read with the Companies (Corporate Social Responsibility Policy) Rules, 2014, however, in the absence of average net profits in the immediately three preceding years, there is no requirement for the Company to spend any amount under sub-section (5) of section 135 of the Act. Accordingly, reporting under clause 3(xx) of the Order is not applicable to the Company.
- (xxi) The reporting under clause 3(xxi) of the Order is not applicable in respect of audit of standalone financial statements of the Company. Accordingly, no comment has been included in respect of said clause under this report.

#### For Walker Chandiok & Co LLP

Chartered Accountants

ICAI Firm Registration Number: 001076N/N500013

#### **Gautam Wadhera**

Partner

Membership Number: 508835 UDIN: 23508835BGXHXC8036



#### to the Independent Auditor's Report

Annexure II to the Independent Auditor's Report of even date to the members of Entertainment Network (India) Limited on the standalone financial statements for the year ended 31 March 2023

Independent Auditor's Report on the internal financial controls with reference to the standalone financial statements under Clause (i) of Sub-section 3 of Section 143 of the Companies Act, 2013 ('the Act')

1. In conjunction with our audit of the standalone financial statements of **Entertainment Network (India) Limited** ('the Company') as at and for the year ended 31 March 2023, we have audited the internal financial controls with reference to financial statements of the Company as at that date.

#### Responsibilities of Management and Those Charged with Governance for Internal Financial Controls

2. The Company's Board of Directors is responsible for establishing and maintaining internal financial controls based on the internal financial controls with reference to financial statements criteria established by the Company considering the essential components of internal control stated in the Guidance Note on Audit of Internal Financial Controls over Financial Reporting ("the Guidance Note") issued by the Institute of Chartered Accountants of India ("ICAI"). These responsibilities include the design, implementation and maintenance of adequate internal financial controls that were operating effectively for ensuring the orderly and efficient conduct of the Company's business, including adherence to the Company's policies, the safeguarding of its assets, the prevention and detection of frauds and errors, the accuracy and completeness of the accounting records, and the timely preparation of reliable financial information, as required under the Act.

#### Auditor's Responsibility for the Audit of the Internal Financial Controls with Reference to Financial Statements

- 3. Our responsibility is to express an opinion on the Company's internal financial controls with reference to financial statements based on our audit. We conducted our audit in accordance with the Standards on Auditing issued by ICAI prescribed under Section 143(10) of the Act, to the extent applicable to an audit of internal financial controls with reference to financial statements, and the Guidance Note issued by the ICAI. Those Standards and the Guidance Note require that we comply with ethical requirements and plan and perform the audit to obtain reasonable assurance about whether adequate internal financial controls with reference to financial statements were established and maintained and if such controls operated effectively in all material respects.
- 4. Our audit involves performing procedures to obtain audit evidence about the adequacy of the internal financial controls with reference to financial statements and their operating effectiveness. Our audit of internal financial controls with reference to financial statements includes obtaining an understanding of such internal financial controls, assessing the risk that a material weakness exists, and testing and evaluating the design and operating effectiveness of internal control based on the assessed risk. The procedures selected depend on the auditor's judgement, including the assessment of the risks of material misstatement of the financial statements, whether due to fraud or error.
- 5. We believe that the audit evidence we have obtained is sufficient and appropriate to provide a basis for our audit opinion on the Company's internal financial controls with reference to financial statements.

#### Meaning of Internal Financial Controls with Reference to Financial Statements

6. A company's internal financial controls with reference to financial statements is a process designed to provide reasonable assurance regarding the reliability of financial reporting and the preparation of financial statements for external purposes in accordance with generally accepted accounting principles. A company's internal financial controls with reference to financial statements include those policies and procedures that (1) pertain to the maintenance of records that, in reasonable detail, accurately and fairly reflect the transactions and dispositions of the assets of the company; (2) provide reasonable assurance that transactions are recorded as necessary to permit preparation of financial statements in accordance with generally accepted accounting principles, and that receipts and expenditures of the company are being made only in accordance with authorisations of management and directors of the company; and (3) provide reasonable assurance regarding prevention or timely detection of unauthorised acquisition, use, or disposition of the company's assets that could have a material effect on the financial statements.



#### to the Independent Auditor's Report

#### Inherent Limitations of Internal Financial Controls with Reference to Financial Statements

7. Because of the inherent limitations of internal financial controls with reference to financial statements, including the possibility of collusion or improper management override of controls, material misstatements due to error or fraud may occur and not be detected. Also, projections of any evaluation of the internal financial controls with reference to financial statements to future periods are subject to the risk that the internal financial controls with reference to financial statements may become inadequate because of changes in conditions, or that the degree of compliance with the policies or procedures may deteriorate.

#### Opinion

8. In our opinion, the Company has, in all material respects, adequate internal financial controls with reference to financial statements and such controls were operating effectively as at 31 March 2023, based on the internal financial controls with reference to financial statements criteria established by the Company considering the essential components of internal control stated in the Guidance Note issued by the ICAI.

For Walker Chandiok & Co LLP

Chartered Accountants ICAI Firm Registration Number: 001076N/N500013

#### **Gautam Wadhera**

Partner

Membership Number: 508835 UDIN: 23508835BGXHXC8036

Place: Mumbai Date: 04 May 2023



# STANDALONE Balance Sheet

(₹ in lakhs)

			(\(\) III (akiis)
	Notes	As at March 31, 2023	As at March 31, 2022
ASSETS			
Non-current assets			
Property, plant and equipment	3	5,172.20	5,794.13
Right-of-use assets	4	13,423.71	15,045.72
Capital work-in-progress	5	60.15	59.92
Investment properties	6	59.45	217.95
Other intangible assets	7	34,933.68	39,453.45
Financial assets		2 1,2 2 2 1 2 2	
Investments	8	2,686.76	3,221.89
Other financial assets		2,258.02	2,135.54
Deferred tax assets (net)	10A	3,585.72	3,109.44
Income tax assets (net)	10B	3,195.06	2,780.51
Other non-current assets	11	591.97	568.08
Total non-current assets		65,966.72	72,386.63
Current assets		03,900.72	72,300.03
Financial assets			
Investments	8	25,640.42	20,558.36
Trade receivables	12	12,978.56	12,679.44
Cash and cash equivalents	13	679.08	497.16
Bank balances other than cash and cash equivalents  Other financial assets	14	1.65	1.28
	15	322.08	311.00
Other current assets	16	1,989.23	1,485.46
Total current assets		41,611.02	35,532.70
TOTAL ASSETS		1,07,577.74	1,07,919.33
EQUITY AND LIABILITIES			
Equity		476704	476704
Equity share capital		4,767.04	4,767.04
Other equity	18	69,966.22	72,406.85
Total equity		74,733.26	77,173.89
Liabilities			
Non-current liabilities			
Financial liabilities			
Lease Liabilities	19	17,334.94	18,788.19
Provisions	20	803.92	860.91
Total non-current liabilities		18,138.86	19,649.10
Current liabilities			
Financial liabilities			
Lease Liabilities	21	1,710.15	1,378.33
Trade payables	22		
(A) total outstanding dues of micro enterprises and small enterprises		67.12	41.82
<ul><li>(B) total outstanding dues of creditors other than micro enterprises and small enterprises</li></ul>		7,620.62	7,059.32
Other financial liabilities	23	2,815.47	591.23
Other current liabilities	24	1,777.15	1,598.93
Provisions	25	715.11	426.71
Total current liabilities		14,705.62	11,096.34
TOTAL EQUITY AND LIABILITIES		1,07,577.74	1,07,919.33
Significant accounting policies and other explanatory information	1-53		
The above Standalone Balance Sheet should be read with the accompanying notes			

This is the Standalone Balance Sheet referred to in our report of even date

For Walker Chandiok & Co LLP

Chartered Accountants ICAI Firm Registration No.: 001076N/N500013

For and on behalf of the Board of Directors of **Entertainment Network (India) Limited** 

#### Gautam Wadhera

Partner

Membership No. 508835 Place : Mumbai Dated : May 4, 2023

#### Vineet Jain

Chairman [DIN: 00003962]

Place : Delhi Dated : May 4, 2023

#### Yatish Mehrishi

Manager and Chief Executive Officer

Place : Mumbai Dated : May 4, 2023

#### N. Subramanian

Executive Director and Group CFO

[DIN: 03083775]

#### Mehul Shah

EVP Compliance and Company Secretary [Membership No. FCS: 5839]



## **STANDALONE** Statement of Profit & Loss

(₹ in lakhs)

			(X III (akiis)
	Notes	For the year ended March 31 2023	For the year ended March 31 2022
Revenue from operations	26	41,952.31	30,547.38
Other income	27	1,888.29	1,642.81
Total Income		43,840.60	32,190.19
Expenses			
Employee benefits expense	28	15,000.49	10,732.94
Finance costs	29	1,547.28	1,616.26
Depreciation and amortisation expenses	30	7,734.32	7,884.07
Operating and other expenses	31	20,200.75	15,592.51
Total Expenses		44,482.84	35,825.78
Loss before exceptional items and tax		(642.24)	(3,635.59)
Exceptional items	46	(1,778.48)	-
Loss before tax		(2,420.72)	(3,635.59)
Tax expense:	32		
Current tax		_	_
Deferred tax		(472.65)	(887.53)
Total tax expenses		(472.65)	(887.53)
Loss for the year		(1,948.07)	(2,748.06)
Other Comprehensive Income (OCI)			
Items that will not be reclassified to profit or loss			
- Remeasurement of post employment benefit obligations		(19.69)	(53.84)
- Income tax relating to items that will not be reclassified to profit or loss		3.84	13.14
Total other comprehensive income for the year, net of tax		(15.85)	(40.70)
Total comprehensive income for the year		(1,963.92)	(2,788.76)
Earnings per equity share [nominal value per share: ₹10 (March 31, 2022: ₹10)]			
- Basic	40	(4.09)	(5.76)
- Diluted		(4.09)	(5.76)
Significant accounting policies and other explanatory information	1-53		
The above Standalone Statement of Drofft and Loss should be read with the			

The above Standalone Statement of Profit and Loss should be read with the accompanying notes

This is the Standalone Statement of Profit and Loss referred to in our report of even date

#### For Walker Chandiok & Co LLP

**Chartered Accountants** 

ICAI Firm Registration No.: 001076N/N500013

#### **Gautam Wadhera**

Partner

Membership No. 508835 Place : Mumbai Dated : May 4, 2023

For and on behalf of the Board of Directors of **Entertainment Network (India) Limited** 

#### **Vineet Jain**

Chairman [DIN: 00003962]

Place : Delhi Dated : May 4, 2023

#### Yatish Mehrishi

Manager and Chief Executive Officer

Place : Mumbai Dated : May 4, 2023

#### N. Subramanian

Executive Director and Group CFO

[DIN: 03083775]

#### **Mehul Shah**

EVP Compliance and Company Secretary [Membership No. FCS: 5839]



# **STANDALONE** Statement of Changes in Equity

#### **Equity Share capital**

As at March 31, 2023 (₹ in lakhs)

Balance as at April 1, 2022	Changes in Equity Share Capital due to prior period errors	Restated balance as at April 1, 2022	Changes in equity share capital during year ended March 31, 2023	Balance as at March 31, 2023
4,767.04	_		_	4,767.04
As at March 31, 2022				
Balance as at April 1, 2021	Changes in Equity Share Capital due to prior period errors	Restated balance as at April 1, 2021	Changes in equity share capital during year ended March 31, 2022	Balance as at March 31, 2022
4,767.04		_	_	4,767.04

#### Other Equity

As at March 31, 2023 (₹ in lakhs)

Particulars	Reserves a	Total Other	
	Securities premium (Refer Note a below)	Retained earnings (Refer Note b below)	Equity
Balance as at April 1, 2022	18,852.16	53,554.69	72,406.85
Changes in accounting policy or prior period errors	_	_	_
Restated balance as at April 1, 2022	_	_	_
Total Comprehensive Income for the year ended March 31, 2023	_	(1,963.92)	(1,963.92)
Dividends	_	(476.70)	(476.70)
Transfer to retained earnings	_	_	_
Balance as at March 31, 2023	18,852.16	51,114.06	69,966.22

#### As at March 31, 2022

Particulars	Reserves a	Reserves and Surplus		
	Securities premium (Refer Note a below)	Retained earnings (Refer Note b below)	Equity	
Balance as at April 1, 2021	18,852.16	56,820.15	75,672.31	
Changes in accounting policy or prior period errors		_		
Restated balance as at April 1, 2021		_	_	
Total Comprehensive Income for the year ended March 31, 2022	_	(2,788.76)	(2,788.76)	
Dividends		(476.70)	(476.70)	
Transfer to retained earnings		_		
Balance as at March 31, 2022	18,852.16	53,554.69	72,406.85	

#### Nature and purpose of reserves

#### Securities premium

Securities premium is used to record the premium on issue of shares. The reserve will be utilised in accordance with the provisions of section 52 of the Companies Act, 2013.

#### **Retained earnings**

Retained earnings are the profits the Company earned till date, less any dividend paid to shareholders.

This is the Standalone Statement of Changes in Equity referred to in our report of even date

#### For Walker Chandiok & Co LLP

**Chartered Accountants** ICAI Firm Registration No.: 001076N/N500013

#### **Gautam Wadhera**

Partner

Membership No. 508835 Place: Mumbai Dated: May 4, 2023

#### For and on behalf of the Board of Directors of **Entertainment Network (India) Limited**

#### Vineet Jain

Chairman [DIN: 00003962] Place : Delhi Dated: May 4, 2023

#### Yatish Mehrishi

Manager and Chief Executive Officer

Place: Mumbai Dated: May 4, 2023

Executive Director and Group CFO

[DIN: 03083775]

#### **Mehul Shah**

**EVP Compliance and Company Secretary** [Membership No. FCS: 5839]



# **STANDALONE** Statement of Cash Flows

(₹ in lakhs)

		For the year ended March 31, 2023	For the year ended March 31, 2022
A)	CASH FLOW FROM OPERATING ACTIVITIES :		
	Loss before exceptional items and tax	(642.24)	(3,635.59)
	Adjustments for :		
	Depreciation and amortisation expenses	7,734.32	7,884.07
	Interest income on fair valuation of deposits	(10.82)	(12.99)
	Finance costs	1,547.28	1,616.26
	Provision no longer required written back	(111.43)	(146.70)
	Unclaimed credit written back	(29.56)	(7.55)
	Interest on corporate fixed deposits	(244.17)	(153.47)
	Rent waiver received and Gain on termination of lease- Ind AS 116	(54.03)	(390.58)
	Profit on fair value of investments	(715.51)	(570.47)
	Profit on sale of current investments	(239.69)	(95.53)
	Exchange (gain) / loss	(4.76)	(0.34)
	Interest income on income tax refund	(97.76)	(23.39)
	Loss/ (Gain) on sale of property, plant and equipment and investment properties	(5.41)	3.46
	Property, plant and equipment written off	4.19	146.46
	Interest income on others	(18.13)	-
	Provision/ (reversal) for doubtful debts (net)	(22.10)	(285.97)
	Bad debts written off	106.54	66.94
	Operating profit before working capital changes	7,196.72	4,394.61
	Adjustments for changes in working capital :		
	(Increase) in trade receivables	(378.80)	(1,081.12)
	(Increase) in other non current financial assets	(111.66)	(110.47)
	(Increase)/ Decrease in other bank balances	(0.37)	0.03
	Decrease in other current financial assets	67.46	134.35
	(Increase)/ Decrease in other non current assets	(8.47)	450.00
	(Increase) in other current non financial assets	(503.77)	(92.25)
	Increase in other current financial liabilities	2,249.74	335.13
	Increase/ (Decrease) in trade payables	662.39	(89.37)
	Increase in other current liabilities	178.22	423.41
	Increase/ (Decrease) in short term provisions	(31.72)	114.28
	Cash generated from operations	9,319.74	4,478.60
	Taxes paid (net)	(414.55)	(546.09)
	Net cash generated from Operating Activities (A)	8,905.19	3,932.51



# Statement of Cash Flows

(₹ in lakhs)

		For the year ended March 31, 2023	For the year ended March 31, 2022
B)	CASH FLOW FROM INVESTING ACTIVITIES :		
	Purchase of property plant and equipments, including capital work in progress and capital advances	(779.48)	(743.11)
	Proceeds from sale of property plant and equipments	27.24	39.81
	Purchase of Investment property	_	(4.45)
	Proceeds from sale of Investment properties	166.45	_
	Investment in Spardha Learnings Private Limited	(700.28)	_
	Investment in equity shares of subsidiary companies	(279.93)	(967.04)
	Interest received	281.52	126.61
	Investment in corporate fixed deposits	(8,460.00)	(3,000.00)
	Redemption of corporate fixed deposits	3,000.00	2,100.00
	Purchase of current investments	(48,233.69)	(37,004.15)
	Proceeds from sale of current investments	49,566.83	39,213.50
	Net cash used in Investing Activities (B)	(5,411.34)	(238.83)
C)	CASH FLOW FROM FINANCING ACTIVITIES:		
	Principal lease liability payment	(1,300.96)	(1,669.20)
	Interest paid on lease liabilities	(1,534.27)	(1,608.09)
	Dividend paid	(476.70)	(476.70)
	Net cash used in Financing Activities (C)	(3,311.93)	(3,753.99)
	Net Increase/ (Decrease) in Cash and Cash Equivalents (A)+(B)+(C)	181.92	(60.31)
	Cash and Cash Equivalents as at the beginning of the year	497.16	557.47
	Cash and Cash Equivalents as at the end of the year	679.08	497.16
Con	nponents of cash and cash equivalents:		
Bala	nces with banks in current accounts	679.08	497.16
		679.08	497.16

The Standalone Statement of Cash Flows has been prepared under the indirect method as set out in Indian Accounting Standards (Ind AS) 7, 'Statement of Cash flows'.

Significant accounting policies and other explanatory information

1-53

The above Standalone Statement of Cash Flows should be read with the accompanying notes

This is the Standalone Cash flow statement referred to in our report of even date

#### For Walker Chandiok & Co LLP

Chartered Accountants

ICAI Firm Registration No.: 001076N/N500013

#### **Gautam Wadhera**

Partner

Membership No. 508835 Place : Mumbai

Place : Mumbai Dated : May 4, 2023 For and on behalf of the Board of Directors of **Entertainment Network (India) Limited** 

#### **Vineet Jain**

Chairman [DIN: 00003962] Place : Delhi

Place : Delhi Dated : May 4, 2023

#### Yatish Mehrishi

Manager and Chief Executive Officer

Place : Mumbai Dated : May 4, 2023

#### N. Subramanian

Executive Director and Group CFO

[DIN: 03083775]

#### Mehul Shah

EVP Compliance and Company Secretary

[Membership No. FCS: 5839]



#### 1. CORPORATE INFORMATION

Entertainment Network (India) Limited (the 'Company') is a public limited company domiciled in India and is listed on the Bombay Stock Exchange ('BSE') and the National Stock Exchange ('NSE'). The Company was incorporated on June 24, 1999 and has its registered office at 4<sup>th</sup> Floor, A-Wing, Matulya Centre, Senapati Bapat Marg, Lower Parel (West), Mumbai- 400 013, Maharashtra, India. The Company operates FM radio broadcasting stations in 63 Indian cities under the brand names 'Mirchi', 'Mirchi Love', and 'Kool FM'.

The Company's principal revenue stream is advertising. Advertising revenues are generated through the sale of airtime in the Company's FM radio broadcasting stations, activations, concerts and monetization of Company's digital and other media properties.

These standalone financial statements were approved by the Company's Board of Directors on May 4, 2023.

#### 2. SIGNIFICANT ACCOUNTING POLICIES

#### i. Basis of preparation

#### a. Statement of compliance

These standalone financial statements have been prepared in accordance with the Indian Accounting Standards (hereinafter referred to as the 'Ind AS') as notified by Ministry of Corporate Affairs pursuant to section 133 of the Companies Act, 2013 read with Rule 3 of the Companies (Indian Accounting Standards) Rules, 2015 and relevant amendments issued thereafter. The standalone financial statements have been prepared on an accrual and going concern basis. The accounting policies are applied consistently to all the periods presented in the standalone financial statements except where a newly issued accounting standard has been adopted or a revision to an existing accounting standard requires a consequent change in the accounting policy hitherto in use.

#### b. Current versus non-current classification

All assets and liabilities have been classified as current or non-current as per the Company's normal operating cycle.

An asset is treated as current when it is:

- a) Expected to be realised or intended to be sold or consumed in the normal operating cycle.
- b) Held primarily for the purpose of trading.
- c) Expected to be realised within twelve months after the reporting period, or
- d) A cash or cash equivalent unless restricted from being exchanged or used to settle a liability for at least twelve months after the reporting period.

All other assets are classified as non-current.

A liability is current when:

- a) It is expected to be settled in the normal operating cycle.
- b) It is held primarily for the purpose of trading.
- c) It is due to be settled within twelve months after the reporting period, or
- d) There is no unconditional right to defer the settlement of the liability for at least twelve months after the reporting period.

Deferred tax assets and liabilities are classified as non-current assets and liabilities.

Based on the nature of services and the time between acquisition of assets for processing and their realisation in cash and cash equivalents, the Company has ascertained its operating cycle as 12 months for the purpose of current or non-current classification of assets and liabilities. The standalone financial statements have been prepared on a historical cost basis, except for certain financial assets and liabilities which are measured at fair value (refer note ix below)

#### c. Functional currency

The functional currency of the Company is the Indian Rupee ( $\mathfrak{F}$ ). These standalone financial statements are presented in Indian Rupees rounded off to lakhs.



#### d. Critical estimates and judgements

The preparation of standalone financial statements requires the use of accounting estimates, which will seldom equal the actual results. Management also needs to exercise judgement in applying the Company's accounting policies. This note provides an overview of the areas that involved more judgement or complexity, and of items which are more likely to be materially adjusted due to estimates and assumptions turning out to be different than those originally assessed. Detailed information about each of these estimates and judgements is included in relevant notes together with information about the basis of calculation for each affected line item in the standalone financial statements.

The areas involving critical estimates or judgements are:

- a. Useful life of Property, plant and equipment, investment properties and intangible assets Refer Note 3, Note 6, Note 7, Note 2 (iv), Note 2 (v) and Note 2(vi)
- b. Impairment of trade receivables Refer Note 12 and Note 2(ix)(d)
- c. Recognition and recoverability of deferred tax assets Refer Note 10A, Note 32 and Note 2(xiv)
- d. Recognition of Revenue from contracts with customers Refer Note 26 and Note 2(ii)
- e. Current tax expense and payable Refer Note 32, Note 42 (b) and Note 2(xiv)
- f. Measurement of lease liabilities and Right-of-use assets Refer Note 4, Note 34 and Note 2(xi)
- g. Measurement of defined benefit obligation Refer Note 37 and Note 2(x)
- h. Provisions and contingencies, including Royalty Refer Note 42 (a) and Note 2(xvii)

Estimates and judgements are continuously evaluated. They are based on historical experience and other factors, including expectations of future events that may have a financial impact on the Company. The estimates and judgments made by the management are believed to be reasonable under the prevailing circumstances.

#### ii. Revenue from operations

The core principle of Ind AS 115 - Revenue from Contracts with Customers is that an entity should recognise revenue to depict the transfer of promised goods or services to customers in an amount that reflects the consideration to which the entity expects to be entitled in exchange for those goods or services. Further the standard requires enhanced disclosures about the nature, amount, timing and uncertainty of revenue and cash flows arising from the entity's contract with customers.

Revenue from contracts with customers is recognised when control of services is transferred to the customer at an amount that reflects the consideration to which the Company expects to be entitled in exchange for those services. Revenue towards satisfaction of a performance obligation is measured at the amount of transaction price (net of variable consideration) allocated to that performance obligation. The transaction price of services rendered is net of variable consideration on account of discounts, volume rebate and any taxes or duties collected on behalf of the government which are levied on revenue such as Goods and Services tax (GST).

The Company provides radio advertising services and Media Solutions to clients. The Company classifies its media solutions as under:

- i. **Branded Solutions:** The Company provides various branded services which include Concerts, Award Shows, On-Air properties, Brand Licensing, Multimedia and Digital services.
- **ii. Managed Solutions:** The Company provides services to manage the intellectual properties, activities or events of Clients.

#### Revenue from Radio Broadcasting and other services

- a. Revenue from radio broadcasting is recognised on an accrual basis on the airing of client's commercials at a point in time.
- b. Revenue from solutions business is recognised, in the period in which the performance obligations are satisfied.

#### **Contract balances**

#### Contract assets

A contract asset is the right to consideration in exchange for services transferred to the customer. Contract assets



are recognised when there is excess of revenue earned over billings on contracts. Contract assets are classified as unbilled revenues (only act of invoicing is pending) when there is unconditional right to receive cash, and only passage of time is required, as per contractual terms.

#### Trade receivables

A receivable represents the Company's right to an amount of consideration that is unconditional (i.e., only the passage of time is required before payment of the consideration is due or payments are already due but yet to be realized).

#### Contract Liability

A contract liability is the obligation to transfer services to a customer for which the Company has received consideration (or an amount of consideration is due) from the customer. Contract liabilities are recognised as revenue when the Company satisfies its performance obligation under the contract. Unearned and deferred revenue is recognised when there are billings in excess of revenues.

The Company disaggregates revenue from contracts with customers by the nature of services it provides to the customers.

The billing schedules agreed with customers include periodic performance based payments. Invoices are payable within contractually agreed credit period.

#### Use of significant judgements in revenue recognition

- a. The Company's contracts with customers could include promises to transfer multiple services to a customer. The Company assesses the services promised in a contract and identifies distinct performance obligations in the contract. Identification of distinct performance obligation involves judgement to determine the deliverables and the ability of the customer to benefit independently from such deliverables.
- b. Judgement is also required to determine the transaction price for the contract. The transaction price could be either a fixed amount of customer consideration or variable consideration with elements such as volume rebates and discount. Any consideration payable to the customer is adjusted to the transaction price, unless it is a payment for a distinct service from the customer. The estimated amount of variable consideration is adjusted in the transaction price only to the extent that it is highly probable that a significant reversal in the amount of cumulative revenue recognised will not occur and is reassessed at the end of each reporting period. The Company allocates the elements of variable considerations to all the performance obligations of the contract unless there is observable evidence that they pertain to one or more distinct performance obligations.
- c. The Company uses judgement to determine an appropriate standalone selling price for a performance obligation. The Company allocates the transaction price to each performance obligation on the basis of the relative stand-alone selling price of each distinct service promised in the contract.
- d. The Company exercises judgement in determining whether the performance obligation is satisfied at a point in time or over a period of time. The Company considers indicators such as how customer consumes benefits as services are rendered or existence of enforceable right to payment for performance to date and alternate use of such service, transfer of significant risks and rewards to the customer, acceptance of delivery by the customer, etc.

#### iii. Other income

- a. Dividends, if any are recognised in statement of profit and loss only when:
  - i) the right to receive payment is established;
  - ii) it is probable that the economic benefits associated with the dividend will flow to the Company; and
  - iii) the amount of the dividend can be measured reliably.
- b. Interest income from financial assets is recognised using the effective interest rate method. The effective interest rate is the rate that discounts estimated future cash receipts through the expected life of the financial asset to the gross carrying amount of a financial asset. When calculating the effective interest rate, the Company estimates the expected cash flows by considering all the contractual terms of the financial instrument but does not consider the expected credit losses.



#### iv. Property, plant and equipment

Property, plant and equipment are stated at acquisition cost less accumulated depreciation and impairment losses, if any. Cost of Property, plant and equipment comprises purchase price, duties, levies (excluding input tax credit), and any directly attributable cost of bringing the asset to its working condition and location for the intended use.

Subsequent costs are included in the asset's carrying amount or recognised as a separate asset, as appropriate, only when it is probable that future economic benefits associated with the item will flow to the Company and the cost of the item can be measured reliably. All other repairs and maintenance are charged to statement of profit and loss during the reporting period in which they are incurred. The carrying amount of any component accounted for as a separate asset is derecognised when replaced. The present value of the expected cost for the decommissioning of an asset (after its use) is included in the cost of the respective asset if the recognition criteria for a provision are met.

Cost incurred on Property, plant and equipment not ready for their intended use is disclosed as Capital Work-in-Progress. Advances paid towards the acquisition of Property, Plant and Equipment outstanding at each balance sheet date are classified as capital advances under other non-current assets. Unpaid amounts towards acquisition of Property, Plant and Equipment outstanding at each balance sheet date are classified under other current financial liabilities if due within one year from the date of these standalone financial statements and under other non-current financial liabilities if due after a year from the date of these standalone financial statements.

Depreciation on Property, plant and equipment other than leasehold improvements, is provided on written down value (WDV) method as per the useful life and in the manner specified in Schedule II to the Act. Leasehold improvements are depreciated on straight line basis, over the lease period.

The estimated useful lives used by the Company to compute depreciation is as under:

Asset class	Depreciation Method	Useful lives estimated by the management (in years)
Building (including compensation paid for use of land)	WDV	60
Plant and equipments - Studio	WDV	15
Plant and equipments - Transmission	WDV	13
Furniture and fixtures	WDV	10
Office equipment	WDV	5
Motor vehicles	WDV	8
Computers	WDV	3
Computers - Servers	WDV	6
Leasehold improvements	Straight Line	Lease period

Depreciation methods, useful lives and residual values are reviewed periodically, including at each financial year end.

An item of Property, Plant & Equipment is derecognised upon disposal and any gain or loss arising on derecognition of the asset (calculated as the difference between the net disposal proceeds and the carrying amount of the asset) is included in the statement of profit and loss when the asset is derecognised. Assets to be disposed off are reported at the lower of the carrying value or the fair value less cost to sell.

#### v. Intangible assets

#### a. Frequency Module (FM) Radio Licenses

Non-Refundable One Time Migration Fee paid by the Company for existing FM Radio licenses upon migration to Phase III of the Licensing policy and Non-Refundable One Time Entry Fee paid by the Company for acquiring new FM radio licenses have been capitalised as an intangible asset. These assets are stated at cost less accumulated amortisation and impairment losses, if applicable.



A summary of amortisation policies applied to the licenses is tabulated below:

Asset class	Amortization Method	Useful lives estimated by the management (in years)
Non-Refundable One Time Migration Fee	Straight Line	15 years with effect from April 1, 2015
Non-Refundable One Time Entry Fee	Straight Line	15 years from the date of operationalisation of the respective stations

The amortisation period and the amortisation method for finite-life intangible assets is reviewed at each financial year end and adjusted prospectively, if appropriate.

#### b. Software

- a. Software acquired initially together with hardware is capitalised along with the cost of hardware and depreciated in the same manner as the hardware. All subsequent purchases of software licenses are treated as revenue expenditure and charged to the statement of profit and loss account in the year of purchase.
- b. Expenditure on Enterprise Software such as SAP, Sales CRM and Performance Appraisal Software etc. where the economic benefit is expected to be more than a year is recognised as an "Intangible Asset" and are amortised over a period of 45 to 60 months.

#### vi. Investment properties

Investment in buildings that is not intended to be occupied substantially for use by, or in the operations of the Company, have been classified as investment property. Investment properties are measured initially at cost, including transaction costs. Subsequent to initial recognition, investment properties are stated at cost less accumulated depreciation and accumulated impairment loss, if any. All repairs and maintenance costs incurred for the investment properties are charged to statement of profit and loss account when incurred.

Investment properties are depreciated using the written down value method over their estimated useful lives. Investment properties generally have a useful life of 60 years.

Though the Company measures investment property using cost based measurement, the fair value of investment property is disclosed in the notes (Refer note 6). Fair values are determined based on an annual evaluation performed by a registered valuer. If at the balance sheet date there is an indication that a previously assessed impairment loss no longer exists, the recoverable amount is reassessed and the asset is reflected at the recoverable amount subject to a maximum of depreciated historical carrying value.

Investment properties are derecognised either when they have been disposed of or when they are permanently withdrawn from use and no future economic benefit is expected from their disposal. The difference between the net disposal proceeds and the carrying amount of the asset is recognised in profit or loss in the period of derecognition.

#### vii. Borrowing cost

Borrowing cost directly attributable to qualifying assets, which take substantial period to get ready for its intended use, are capitalized to the extent they relate to the period until such assets are ready to be put to use. Other borrowing costs are recognised as an expense in the period in which they are incurred.

#### viii. Foreign currency transactions

Foreign currency transactions are recorded at the exchange rates prevailing on the date of the transaction. Gains and losses arising out of subsequent fluctuations are accounted for on actual payment or realisation. Monetary items denominated in foreign currency as at the balance sheet date are converted at the exchange rates prevailing on that day. Exchange differences are recognised in the statement of profit and loss.

Non-monetary items that are measured in terms of historical cost in a foreign currency are translated using the exchange rates at the dates of the initial transactions.



#### ix. Financial instruments

#### a. Recognition and initial measurement

The Company recognizes trade receivables and trade payables when they are originated at transaction price. All other financial assets and financial liabilities are recognised when the Company becomes a party to the contractual provisions of the instrument. All financial assets and liabilities are recognised at fair value. In case of financial assets and liabilities that are not measured at fair value through profit or loss, directly attributable transaction costs are added to the fair value on initial recognition.

#### b. Classification and subsequent measurement

#### i. Financial assets

The Company classifies its financial assets in the following measurement categories:

- those to be measured at fair value through profit or loss; and
- those measured at amortised cost.

The classification depends on the Company's business model for managing the financial assets and the contractual terms of the cash flows.

Investments that are intended to be held for not more than a year from the date of investment are classified as current investments. All other investments are termed as long term investments. The portion of long term investments which is expected to be realized within twelve months from the balance sheet date are classified as current investments.

Realised and unrealised gains/ losses arising from changes in the fair value of the "financial assets at fair value through profit or loss" investment category are included in the statement of profit and loss in the period in which they arise.

#### ii. Financial liabilities

Financial liabilities are subsequently carried at amortized cost using the effective interest rate method. For trade and other payables, the carrying amounts represents the fair value due to the short maturity of these instruments.

Realised and unrealised gains/ losses arising from changes in the fair value of the "financial liabilities at fair value through profit or loss" are included in the statement of profit and loss in the period in which they arise.

#### iii. Investment in subsidiaries

Investment in subsidiaries are carried at cost less impairment, if any.

#### c. Derecognition of financial instruments

The Company derecognizes a financial asset when the contractual rights to the cash flows from the financial asset expire or it transfers the financial asset and the transfer qualifies for derecognition under Ind AS 109-'Financial Instruments'. A financial liability (or part of a financial liability) is derecognised from the Company's Balance Sheet when the obligation specified in the contract is discharged or cancelled or expires.

#### d. Impairment of financial assets

The Company assesses on a forward-looking basis the expected credit losses associated with its assets carried at amortised cost. The impairment methodology applied depends on whether there has been a significant increase in the credit risk.

For trade receivables, the Company applies the simplified approach permitted by Ind AS 109- 'Financial Instruments', which requires expected lifetime losses to be recognised from initial recognition of the receivables. Lifetime losses are the expected credit losses resulting from all possible default events over the expected life of a trade receivables.

The Company uses a provision matrix to determine impairment loss allowance on portfolio of its trade receivables. The provision matrix is based on its historically observed default rates over the expected life of the trade receivables and is adjusted for forward-looking estimates. Every year, the historical observed default rates are updated and changes in the forward-looking estimates are analysed.



#### x. Employee benefits

#### a. Defined Contribution Plans:

The Company has defined contribution plans for post-employment benefits such as Provident Fund, National Pension Scheme, Employee's State Insurance and Employee's Pension Scheme, 1995. The Company contributes to a government administered Provident Fund, state plan namely Employee's Pension Scheme, 1995, Employee's State Insurance Scheme and National Pension Scheme on behalf of its employees and has no further obligation beyond making its contribution.

The Company's contributions to the above funds are recognised in the statement of profit and loss every year.

#### b. Defined Benefit Plans:

The Company provides for gratuity benefit, which is a defined benefit plan, covering all its eligible employees. Liability for defined benefit plans is provided based on valuations, as at the balance sheet date, carried out by an independent actuary. The actuarial valuation method used by the independent actuary for measuring the liability is the projected unit credit method.

Actuarial losses and gains are recognised in other comprehensive income and shall not be reclassified to the statement of profit and loss in a subsequent period.

Changes in the present value of the defined benefit obligation resulting from plan amendments or curtailments are recognised immediately in the statement of profit and loss as past service costs.

The Code on Social Security, 2020 ("the Code") relating to employee benefits during employment and post-employment benefits received Presidential assent in September 2020. The Code has been published in the Gazette of India. However, the date on which the Code will come into effect has not been notified and the final rules/ interpretation have not yet been issued. The Company will assess the impact of the Code when it comes into effect and will record any related impact in the period the Code becomes effective.

#### c. Other long term benefits

The Company has other long term benefits namely compensated absences for all its employees. The liabilities in respect of compensated absences which are expected to be encashed / utilised within twelve months from the balance sheet date are current. Other such liabilities are considered non-current.

d. Termination benefits are recognised as an expense as and when incurred.

#### xi. Leases

The Company assesses at contract inception whether a contract is, or contains, a lease. That is, if the contract conveys the right to control the use of an identified asset for a period of time in exchange for a consideration.

#### Company as a lessee

The Company applies a single recognition and measurement approach for all leases, except for short-term leases and leases of low-value assets. The Company recognises lease liabilities in respect of future lease payments and Right of Use assets representing the right to use the underlying assets.

#### i) Right of Use assets

The Company recognises Right of Use assets at the commencement date of the lease (i.e., the date the underlying asset is available for use). Right of Use assets are measured at cost, less any accumulated depreciation and impairment losses, and adjusted for any remeasurement of lease liabilities. The cost of Right of Use assets includes the amount of lease liabilities recognised, initial direct costs incurred, and lease payments made at or before the commencement date less any lease incentives received. Right of Use assets are depreciated on a straight-line basis over the lease term.

#### ii) Lease liabilities

The Company recognises lease liabilities measured at the present value of lease payments to be made over the lease term. The lease payments include fixed payments less any lease incentives receivable

In calculating the present value of lease payments, the Company uses its incremental borrowing rate at the lease commencement date or April 1, 2019 whichever is later. After the commencement date, the amount of lease liabilities is increased to reflect the accretion of interest and reduced for the lease payments made. In addition, the carrying amount of lease liabilities is remeasured if there is a modification or a change in the lease payments.



#### iii) Short-term leases and leases of low-value assets

The Company applies the short-term lease recognition exemption to its leases that have a lease term of 12 months or less and leases of low value assets. The Company recognises the lease payments associated with these leases as an expense in the statement of Profit and loss.

#### iv) Termination/Modification of lease

The gain or loss arising from termination shall be determined as the difference between the carrying value of lease liability, and the carrying amount of right to use asset. It shall be recognised in statement of profit and loss when the asset is derecognised.

For a lease modification that is not accounted for as a separate lease, the Company accounts for the remeasurement of the lease liability by:

- (a) decreasing the carrying amount of the right-of-use asset to reflect the partial or full termination of the lease for lease modifications that decrease the scope of the lease. The Company recognises in profit or loss any gain or loss relating to the partial or full termination of the lease.
- (b) making a corresponding adjustment to the right-of-use asset for all other lease modifications.

#### xii. Cash and cash equivalents

Cash and cash equivalents include cash in hand, demand deposits with banks and other short-term highly liquid investments with original maturities of three months or less. Bank overdrafts, if any are shown as borrowings under current financial liabilities in the balance sheet.

#### xiii. Earnings per share

Basic earnings per share is calculated by dividing the net profit or loss for the period attributable to equity shareholders by the weighted average number of equity shares outstanding during the period. The weighted average number of equity shares outstanding during the period and for all periods presented is adjusted for events (such as bonus shares), if any, other than the conversion of potential equity shares that have changed the number of equity shares outstanding without a corresponding change in resources. For calculating diluted earnings per share, the net profit or loss for the period attributable to equity shareholders and the weighted average number of shares outstanding during the period are adjusted for the effects of all dilutive potential equity shares.

#### xiv. Taxes

Tax expense comprises current and deferred tax. Current income tax and deferred tax are measured based on the amount expected to be paid to the tax authorities in accordance with the Income Tax Act, 1961.

#### Current Tax

Current tax in the Statement of Profit and Loss is provided as the amount of tax payable in respect of taxable income for the period using tax rates and tax laws that have been enacted or substantively enacted by the balance sheet date

#### Minimum Alternate Tax (MAT)

MAT paid in accordance with tax laws which give rise to future economic benefits in the form of adjustment to future income tax liability is considered as an asset, if there is convincing evidence that the Company will pay normal tax in future. Accordingly, MAT is recognised as a deferred tax asset in the balance sheet when it is probable that the future economic benefit associated with it will flow to the Company and the asset can be measured reliably. The Company reviews the 'Minimum Alternate Tax (MAT) Credit Entitlement' asset at each reporting date and writes down the asset to the extent the Company does not have convincing evidence that it will pay normal tax during the specified period i.e. the period for which MAT credit is allowed to be carried forward.

#### Deferred tax assets and liabilities

Deferred tax assets and liabilities are recognised for all temporary differences arising between the tax bases of assets and liabilities and their carrying amounts in the standalone financial statements. Deferred tax assets are recognised only to the extent that there is reasonable certainty that sufficient future taxable income will be available against which such deferred tax assets can be realised. Deferred tax assets and liabilities are measured using the tax rates that have been enacted or substantively enacted by the balance sheet date.

Tax assets and liabilities are offset when there is a legally enforceable right to set off the recognised amounts and there is an intention to settle the asset and the liability on a net basis.

The carrying amount of deferred tax assets is reviewed at each reporting date and reduced to the extent that it



is no longer probable that sufficient taxable profit will be available to allow all or part of the deferred tax asset to be utilised. Unrecognised deferred tax assets, if any are re-assessed at each reporting date and are recognised to the extent that it has become probable that future taxable profits will allow the deferred tax asset to be recovered.

Current and deferred tax is recognised in the statement of profit and loss, except to the extent that it relates to the items recognised in other comprehensive income or directly in equity. In such situations, the tax is also recognised in other comprehensive income or directly in equity, as the case may be.

#### xv. GST paid on acquisition of assets or on incurring expenses

Expenses and assets are recognised net of the amount of GST, except

- a. When the tax incurred on purchase of assets or services is not recoverable from the taxation authority, in which case, the tax paid is recognised as part of the cost of acquisition of the asset or as part of the expense item, as applicable.
- b. The net amount of tax receivable/ payable is included as part of receivables/payables, as the case may be, in the balance sheet.

#### xvi. Impairment of non-financial assets

The Company assesses at each balance sheet date whether there is any indication that a non-financial asset, other than goodwill, may be impaired. If any such indication exists, the Company estimates the recoverable amount of such asset. If recoverable amount of such asset or the recoverable amount of the cash generating unit to which the asset belongs is less than its carrying amount, the carrying amount is reduced to its recoverable amount. The reduction is treated as an impairment loss and is recognised in the statement of profit and loss. If at the balance sheet date there is an indication that a previously assessed impairment loss no longer exists, the recoverable amount is reassessed and the asset is reflected at the recoverable amount subject to a maximum of depreciated historical carrying value.

Goodwill if any, is not subject to amortisation and is tested for impairment at each reporting date. An impairment loss recognised for goodwill shall not be reversed in a subsequent period.

#### xvii. Provisions and contingent liabilities

The Company recognises a provision when there is a present obligation as a result of a past event that probably requires an outflow of resources and a reliable estimate can be made of the amount of the obligation. Provisions are determined based on best estimates of the amount required to settle the obligation at the balance sheet date. These are reviewed at each balance sheet date and adjusted to reflect the current best estimates. If the effect of time value of money is material, provisions are discounted. The discount rate used to determine the present value is a pre-tax rate that reflects current market assessments of the time value of money and the risks specific to the liability. The increase in the provision due to the passage of time is recognised as interest expense.

A disclosure for a contingent liability is made when there is a possible obligation or a present obligation that may, but probably will not, require an outflow of resources embodying economic benefit. Where there is a possible obligation or a present obligation that the likelihood of outflow of resources is remote, no provision or disclosure is made.

#### xviii. Dividends

Final dividend on shares is recorded as a liability on the date of approval by the shareholders and interim dividend is recorded as a liability on the date of approval by the Company's Board of Directors.

#### xix. License Fees

As per the applicable Frequency Module (FM) broadcasting policy, license fees is recognised in statement of profit and loss at the rate of 4% of gross revenue or minimum fixed fee for the concerned city, whichever is higher. Minimum fixed fee is 2.5% of the Non-Refundable One Time Entry Fee (NOTEF).

However, for the first three years of operations in the States of North East (i.e. Assam and Meghalaya) and Jammu & Kashmir the rate of License fee was 2% of Gross Revenue or 1.25% of NOTEF, whichever was higher.

Gross Revenue for this purpose shall mean revenue on the basis of billing rates inclusive of any taxes. Barter advertising contracts are also included in the gross revenue on the basis of relevant billing rates. NOTEF means the successful bid amount arrived at through an ascending e-auction process for private FM Radio Phase-III Channels conducted by the Ministry of Information & Broadcasting ('MIB').



# MIRCHINA

NOTE 3: PROPERTY, PLANT AND EQUIPMENT

Particulars		GROSS CARR	YING VALUE		AC	CUMULATE	ACCUMULATED DEPRECIATION	NOIL	NET CARRYING VALUE
	As at April 1, 2022	Additions	Disposals	As at March 31, 2023	As at April 1, 2022	For the year	Disposals	As at March 31, 2023	As at March 31, 2023
Building (including compensation paid for use of land)	58.83	1	1	58.83	31.65	1.32	ı	32.97	25.86
Leasehold improvements	3,229.69	78.44	119.96	3,188.17	1,413.75	257.25	116.91	1,554.09	1,634.08
Office equipments	336.19	45.51	101.69	280.01	160.09	72.17	97.61	134.65	145.36
Plant and equipments (Refer note A)	8,231.15	286.22	272.87	8,244.50	5,074.64	609.43	253.60	5,430.47	2,814.03
Computers	2,148.86	281.34	279.55	2,150.65	1,647.08	313.20	263.92	1,696.36	454.29
Furniture and fixtures	216.25	14.91	11.27	219.89	131.98	21.55	10.22	143.31	76.58
Motor vehicles	100.28	ı	7.41	92.87	67.92	66.6	7.04	70.87	22.00
Total	14,321.25	706.42	792.75	14,234.92	8,527.11	1,284.91	749.30	9,062.72	5,172.20

Particulars		GROSS CARF	RYING VALUE		AC	CUMULATE	ACCUMULATED DEPRECIATION	NOI	NET CARRYING VALUE
	As at April 1, 2021	Additions	Disposals	As at March 31, 2022	As at April 1, 2021	For the year	Disposals	As at March 31, 2022	As at March 31, 2022
Building (including compensation paid for use of land)	58.83	I	   1	58.83	30.27	1.38	   1	31.65	27.18
Leasehold improvements	3,723.92	192.86	687.09	3,229.69	1,694.86	264.93	546.04	1,413.75	1,815.94
Office equipments	485.77	98.19	247.77	336.19	321.66	76.98	238.55	160.09	176.09
Plant and equipments (Refer note A)	8,424.92	147.02	340.79	8,231.15	4,653.13	738.93	317.42	5,074.64	3,156.51
Computers	2,173.37	300.40	324.91	2,148.86	1,721.26	236.73	310.91	1,647.08	501.78
Furniture and fixtures	223.80	15.06	22.61	216.25	127.76	24.74	20.52	131.98	84.27
Motor vehicles	100.28	I	I	100.28	53.40	14.52	I	67.92	32.36
Total	15,190.89	753.53	1,623.17	14,321.25	8,602.34	1,358.21	1,433.44	8,527.11	5,794.13

# Note:

A. Net carrying value of Plant and equipments includes jointly held assets at Common Transmission Infrastructure (CTI) amounting to ₹712.59 lakhs (as at March 31,2022: ₹875.72 lakhs).

B. Refer note 33 for commitments to the extent not provided for.

(₹ in lakhs)

# Significant accounting policies and other explanatory information to the standalone financial statements

# NOTE 4: RIGHT-OF-USE ASSETS

			(VIIII (akils)
Particulars	Transmission facilities	Office Premises	Total
Carrying value as at 31 March 2021	9,279.26	5,923.16	15,202.41
Add: Additions for the year	   I	1,050.27	1,050.27
Add: Modification for the year	105.00	905.99	1,010.99
Less: Disposal for the year	   I	235.04	235.04
Less: Depreciation for the year	944.26	1,038.66	1,982.91
Carrying value as at March 31, 2022	8,440.00	6,605.72	15,045.72
Add: Additions for the year	267.28	97.85	365.13
Add: Modification for the year	9.52	(42.36)	(32.84)
Less: Disposal for the year	I	56.38	56.38
Less: Depreciation for the year	948.34	949.58	1,897.92
Carrying value as at March 31, 2023	7,768.46	5,655.25	13,423.71

Note: The Company has lease contracts for transmission facilities and office premises used in its operations. Leases of transmission facilities generally have a lease term of 15 years, while office premises generally have lease terms ranging from 5 to 10 years.

# NOTE 5: CAPITAL WORK-IN-PROGRESS (CWIP)

Particulars	Amount
Carrying value as at March 31, 2021	172.90
Add: Additions for the year	715.09
Less: Amount capitalized out of the same	828.07
Carrying value as at March 31, 2022	59.92
Add: Additions for the year	728.37
Less: Amount capitalized out of the same	728.14
Closing balance as on March 31, 2023	60.15



# MIRCHI

					(I in lakhs)
Particulars		Amount in CWIP for a period of	for a period of		Total
	Less than 1 year	1-2 years	2-3 years	2-3 years More than 3 years	
Projects in progress	54.15	00.9	ı	1	60.15
Projects temporarily suspended	I	I	I	I	ſ
Total	54.15	00.9	I	I	60.15

CWIP ageing schedule as at March 31, 2022					
Particulars		Amount in CWIP for a period of	r a period of		Total
	Less than 1 year	1-2 years	2-3 years	2-3 years More than 3 years	
Projects in progress	53.85	6.07	1	ı	59.95
Projects temporarily suspended	I	I	I	I	I
Total	53.85	6.07	   I	   I	59.92

S
ш
=
~
Ѿ.
Δ
0
œ
Δ.
Η.
z
ш
Σ
F
S
₩.
$\leq$
<b>=</b>
••
9
ш
⊨.
O
_

(I in lakhs)

Particulars	Amount
Carrying value as at March 31, 2021	225.14
Add: Additions for the year	4.45
Less: Depreciation for the year	11.64
Carrying value as at March 31, 2022	217.95
Add: Additions for the year	1
Less: Disposal	(148.50)
Less: Depreciation for the year	10.00
Less : Impairment	1
Carrying value as at March 31, 2023	59.45

Note: The Company's investment properties consists of commercial properties whose fair value is as tabulated below. These valuations are based on valuations performed by registered valuer as defined under rule 2 of Companies (Registered valuers and valuation) Rules, 2017.

CWIP ageing schedule as at March 31, 2023

	(₹ in lakhs)
Fair value	Amount
As at March 31, 2021	236.78
As at March 31, 2022	236.13
As at March 31, 2023	70.66

# NOTE 7: OTHER INTANGIBLE ASSETS

Particulars		GROSS CARRYING VALUE	ING VALUE			AMORI	AMORTISATION		NET CARRYING VALUE
	As at April 1, 2022	As at Additions April 1, 2022 (Refer note A)	Disposals	As at March 31, 2023	As at April 1, 2022	For the year	For the Disposals year	As at March 31, 2023	As at March 31, 2023
Computer software	419.60	21.72	ı	441.32	283.86	70.08	ı	353.94	87.38
Migration fees (Refer note B)	36,804.74	I	I	36,804.74	17,154.69	2,456.63	ı	19,611.32	17,193.42
One time entry fees (Refer note C)	41,866.34	I	I	41,866.34	22,198.68	2,014.78	I	24,213.46	17,652.88
Total	79,090.68	21.72	I	79,112.40	39,637.23 4,541.49	4,541.49	I	44,178.72	34,933.68

Particulars		GROSS CARRY	YING VALUE			AMOR	AMORTISATION		NET CARRYING VALUE
	As at April 1, 2021	Additions (Refer note A)	Disposals	As at March 31, 2022	As at April 1, 2021	For the year	Disposals	As at March 31, 2022	As at March 31, 2022
Computer software	345.06	74.54	I	419.60		29.90	I	283.86	135.74
Migration fees (Refer note B)	36,804.74	ı		36,804.74	14,698.06 2,456.63	2,456.63	ı	17,154.69	19,650.05
One time entry fees (Refer note C)	41,866.34	ı	1	41,866.34	20,183.90 2,014.78	2,014.78	1	22,198.68	19,667.66
Total	79,016.14	74.54	1	79,090.68	35,105.92	4,531.31	1	39,637.23	39,453.45

# Notes:

- Additions in Other intangible assets ₹ 21.72 lakhs includes assets acquired separately (March 31, 2022: 🤻 74.54 lakhs). 8
- As per the modified policy for expansion of FM Radio Broadcasting Services through Private Agencies (Phase III), effective April 1, 2015 the Company was given the option to migrate all its existing licenses from Phase II regime to Phase III regime on payment of Non Refundable One Time Migration Fee ("NOTMF"). NOTMF for each station was determined based on the prescribed formula by the MIB wide its order dated January 21, 2015. The Company had exercised the option to migrate 35 out of its 36 stations from Phase III for which the gross migration fee was ₹ 36,558.51 lakhs and the net migration fee after taking into account the residual value of the Phase II licenses was ₹ 34,082.48 lakhs . NOTMF has a remaining amortisation period of seven years.  $\widehat{\mathsf{B}}$
- The NOTEF was partially funded through borrowings. During the year 2016-17 the Company had won 21 new licenses in the Batch 2 of Phase III auctions. The Company paid Non-refundable One Time Entry Fee ("NOTEF") of ₹ 5,140.43 lakhs for these licenses. The NOTEF was funded through borrowings. All the Phase III licenses have a tenure of 15 years from the date of operationalization of In the financial year 2015-16, the Company had won 17 new licenses in the Phase III auctions. The Company paid ₹ 33,924.23 lakhs Non Refundable One Time Entry Fees ('NOTEF') for these stations. such licenses Û



#### **NOTE 8: INVESTMENTS**

(₹ in lakhs) NON-CURRENT INVESTMENTS As at March 31, 2023 As at March 31, 2022 No. of **Amount** No. of Amount **Shares** Shares UNQUOTED EQUITY INVESTMENTS IN SUBSIDIARY COMPANIES AT COST: Equity Shares of Alternate Brand Solutions (India) Limited of ₹ 10 each fully paid-16,00,000 16,00,000 702.50 702.50 up Equity Shares of Entertainment Network, Inc. of US\$ 1 each fully paid-up 1,560.70 15,56,904 829.62 13,44,783 Equity Shares of Global Entertainment Network Limited of QAR 1 each fully paid-399.75 96,530 96,530 399.75 Equity Shares of Mirchi Bahrain WLL of BHD 1 each fully paid-up (Refer Note 54.61 1,50,000 1,50,000 558.94 below) Investment in Spardha Learnings Private Limited (Refer Note 47) 700.28 2,686.76 3,221.89 Total

Note: The Company on March 17, 2022, had made an additional investment of ₹ 268.18 lakhs for 1,32,552 equity shares of BHD 1 each. As at March 31, 2023, Mirchi Bahrain W.L.L is in consultaion with Ministry of Industry Commerce & Tourism (MOIC), Kingdom of Bahrain, for increasing its paid up share capital to 2,82,552 shares of BHD 1 each. Post completion of the above process and approval of MOIC, the revised number of shares against the above investment will be restated to 2,82,552 shares of BHD 1 each.

CURRENT INVESTMENTS		s as at	(₹ in lakhs) Figures as at March 31, 2022	
	March 3 Nos. of Units	Amount	Nos. of Units	Amount
Investments carried at fair value through profit or loss	-			
Mutual fund units (unquoted)				
Aditya Birla Sun Life Saving Fund - Growth-Regular-Plan, of ₹100 each (March 31, 2022 - ₹100 each)	6,61,556	3,070.65	7,80,895	3,438.44
ICICI Prudential Money Market Fund- Direct Plan Growth, of ₹ 100 each (March 31, 2022 - ₹ 100 each)	9,41,866	3,054.56	9,41,866	2,890.53
Aditya Birla Sun Life overnight Fund -Growth-Direct Plan, of ₹ 100 each (March 31, 2022 - ₹ 100 each)	1,82,342	2,210.80	1,99,557	2,294.28
DSP Liquidity Fund - Direct Plan- Growth, of ₹ 1,000 each (March 31, 2022 - ₹ 1,000 each)	68,003	2,187.80	68,003	2,069.34
Axis Treasury Advantage Fund - Regular Growth, of ₹ 1,000 each (March 31, 2022 - ₹ 1,000 each)	82,172	2,155.75	82,172	2,051.94
Kotak Money Market Fund - Direct Plan - Growth, of ₹ 1,000 each (March 31, 2022 - ₹ 1,000 each)	39,320	1,505.32	39,320	1,423.68
Edelweiss India Liquid Fund -Direct Plan - Bonus, of ₹ 1,000 each (March 31, 2022- ₹ 1,000 each)	_	_	61,218	978.58
ICICI Prudential Banking & PSU Debt Fund - Growth, of ₹10 each	18,14,989	499.98	_	
ICICI Prudential Corporate Bond Fund - Growth, of ₹10 each	20,02,126	499.98	_	_
ICICI Prudential Fixed Maturity Plan - Series 88 - Plan U - Direct plan - Growth, of ₹10 each	39,99,800	400.72	_	_
Sundaram Banking and PSU Debt Fund -Direct Plan Bonus, of ₹ 10 each (March 31, 2022- ₹ 10 each)	51,05,654	_	51,05,654	902.73
Aditya Birla Sun Life Money Manager Fund- Growth- Regular Plan, of ₹ 100 each (March 31, 2022 - ₹ 100 each)	2,83,737	888.18	2,83,737	840.65
UTI Money Market Fund -Direct plan - Growth, of ₹ 1,000 each (March 31, 2022 - ₹ 1,000 each)	23,321	614.47	23,321	580.67
Aditya Birla Sun Life Saving Fund - Growth-Direct-Plan, of ₹ 100 each (March 31, 2022 - ₹ 1,000 each)	19,656	92.21	19,656	87.52
Investments carried at amortised cost				
Corporate fixed deposits				
LIC Housing Finance Limited		_		900.00
ICICI Home Finance Company Limited		1,000.00		_
Kotak Mahindra Investments Limited		5,000.00		
Housing Development Finance Corporation Limited		2,460.00		2,100.00
Total		25,640.42		20,558.36

		(₹ in lakhs)
Particulars	As at March 31, 2023	As at March 31, 2022
Aggregate value of quoted investments	_	_
Aggregate value of unquoted investments (net of impairment)	28,327.18	23,780.25
Aggregate market value of quoted investments	_	_
Aggregate value of impairment of investments	1,515.35	_
Employee Loans Security deposits	90.36	2,135.54
NOTE 9: OTHER FINANCIAL ASSETS (NON CURRENT)		
(Unsecured, considered good, unless otherwise stated)  Employee Loans	90.36	_
Security deposits	2,167.66	2,135.54
Total	2,258.02	2,135.54
NOTE 10A: DEFERRED TAX ASSETS (NET)  Deferred tax assets and liabilities are attributable to the following items:		
Assets:		
Provision for bad and doubtful debts	991.98	997.70
Provision for compensated absences	100.80	106.33
Provision for gratuity	332.21	334.66
Deferred rent	_	4.80

Provision for gratuity	332.21	334.66
Deferred rent	_	4.80
MAT credit entitlement	5,475.39	5,475.39
Business loss carried forward	2,086.46	2,630.51
Lease liabilities and Right-of-use assets - Ind AS 116	2,067.34	1,969.48
Others	492.06	431.94
	11,546.24	11,950.81
Liabilities:		
Depreciation	7,756.88	8,014.54

Deferred Tax Assets (Net)	3,585.72	3,109.44
	7,960.52	8,841.37
Others	1.79	10.16
Unrealised gain on securities carried at fair value through profit or loss	201.85	816.67
Depreciation	7,730.88	6,014.54

#### NOTE 10B: INCOME TAX ASSETS (NET)

3,195.06	2,780.51
	3,195.06

#### **NOTE 11: OTHER NON-CURRENT ASSETS**

Capital advances	68.54	53.12
Receivables from group companies (Refer note 39)	522.63	514.16
Other non current assets	0.80	0.80
Total	591.97	568.08



#### **NOTE 12: TRADE RECEIVABLES**

(₹ in lakhs)

Particulars	As at	As at
	March 31, 2023	March 31, 2022
Unsecured, considered good		
From related parties (Refer note 39)	930.80	2,184.23
From others (Refer notes below)	12,047.76	10,495.21
Total	12,978.56	12,679.44
Breakup of security details		_
Secured, considered good	-	_
Unsecured considered good	12,978.56	12,679.44
Trade receivables which have significant increase in credit risk	_	_
Trade receivables - Credit impaired	2,936.24	2,958.34
Total (A)	15,914.80	15,637.78
Less: Allowance for doubtful trade receivables		_
Unsecured considered good	-	_
Trade receivables which have significant increase in credit risk	-	_
Trade receivables - Credit impaired	(2,936.24)	(2,958.34)
Total (B)	(2,936.24)	(2,958.34)
Total receivables (net) (A+B)	12,978.56	12,679.44

#### Trade receivables ageing schedule as at March 31, 2023

(₹ in lakhs)

Par	ticulars	Outstandin	g for following	g periods fro	m due date	of payment	Total
		Less than 6 months	6 months - 1 year	1-2 years	2-3 years	More than 3 years	
(i)	Undisputed Trade receivables - considered good	11,446.31	1,147.10	313.19	37.59	34.37	12,978.56
(ii)	Undisputed Trade receivables - which have significant increase in credit risk	_	_	_	_	_	_
(iii)	Undisputed Trade receivables - credit impaired	66.18	85.62	413.69	257.61	2,113.14	2,936.24
(iv)	Disputed Trade receivables - considered good	_	_	_	-	_	
(v)	Disputed Trade receivables - which have significant increase in credit risk	_		_	-	_	-
(vi)	Disputed Trade receivables - credit impaired	_	_	_	-	_	_
	Total	11,512.49	1,232.72	726.88	295.20	2,147.51	15,914.80
Les	s: Allowance for doubtful trade receivables						(2,936.24)
Tot	al (net)						12,978.56

#### Trade receivables ageing schedule as at March 31, 2022

Pai	ticulars	Outstandin	g for following	g periods fro	m due date	of payment	Total
		Less than 6 months	6 months - 1 year	1-2 years	2-3 years	More than 3 years	
(i)	Undisputed Trade receivables - considered good	11,932.29	550.46	169.80	26.89		12,679.44
(ii)	Undisputed Trade receivables - which have significant increase in credit risk	_	_	_	_	_	_
(iii)	Undisputed Trade receivables - credit impaired	138.09	75.33	259.28	629.08	1,856.56	2,958.34
(iv)	Disputed Trade receivables - considered good			_	-		
(v)	Disputed Trade receivables - which have significant increase in credit risk	_		_	-	_	_
(vi)	Disputed Trade receivables - credit impaired			_	_		
	Total	12,070.38	625.79	429.08	655.97	1,856.56	15,637.78
Les	s: Allowance for doubtful trade receivables						(2,958.34)
Tot	al (net)						12,679.44



#### Notes:

- A) No trade or other receivables are due from directors or other officers of the Company either severally or jointly with any other person. Further, no trade or other receivables are due from firms or Private Companies respectively in which any director is a partner, a director or a member.
- B) Trade receivables are non-interest bearing and are normally settled within 60 to 90 days.
- C) Refer note 45 for information about credit risk of trade receivables.

#### Expected credit loss for trade receivables under simplified approach as at March 31, 2023

(₹ in lakhs)

Particulars	Less than 6 months	6 months - 1 year	1-2 years	2-3 years	More than 3 years	Total
Gross carrying amount - trade receivables	11,512.49	1,232.72	726.88	295.20	2,147.51	15,914.80
Gross carrying amount - contract assets	18.62	69.94	_	_	_	88.56
Expected loss rate	0.57%	6.95%	56.91%	87.28%	98.40%	18.45%
Expected credit losses (Loss allowance provision) - trade receivables	66.18	85.62	413.69	257.61	2,113.14	2,936.24
Expected credit losses (Loss allowance provision) - contract assets	-	_	_	_	_	_
Carrying amount of trade receivables	11,446.31	1,147.10	313.19	37.59	34.37	12,978.56
Carrying amount of contract assets (net of impairment)	18.62	69.94	_	-	_	88.56

#### Expected credit loss for trade receivables under simplified approach as at March 31, 2022

Particulars	Less than 6 months	6 months - 1 year	1-2 years	2-3 years	More than 3 years	Total
Gross carrying amount - trade receivables	12,070.38	625.79	429.08	655.97	1,856.56	15,637.78
Gross carrying amount - contract assets	148.73	3.22	_	_	_	151.95
Expected loss rate	1.14%	12.04%	60.43%	95.90%	100.00%	18.92%
Expected credit losses (Loss allowance provision) - trade receivables	138.09	75.33	259.28	629.08	1,856.56	2,958.33
Expected credit losses (Loss allowance provision) - contract assets	_	_	_	-	_	_
Carrying amount of trade receivables	11,932.29	550.46	169.80	26.89	_	12,679.45
Carrying amount of contract assets (net of impairment)	148.73	3.22	_	_	_	151.95

#### **NOTE 13: CASH AND CASH EQUIVALENTS**

(₹ in lakhs)

Particulars	As at	As at
	March 31, 2023	March 31, 2022
Deposits with banks with maturity of less than 3 months	150.00	_
Balances with banks :		
in current accounts	529.08	497.16
Total	679.08	497.16

Refer note 45 for information about credit risk of cash and cash equivalents.

#### NOTE 14: BANK BALANCES OTHER THAN CASH AND CASH EQUIVALENTS

Unpaid dividend account	1.65	1.28
Total	1.65	1.28

Refer note 45 for information about credit risk of bank balances other than cash and cash equivalents.



#### **NOTE 15: OTHER FINANCIAL ASSETS (CURRENT)**

(₹ in lakhs)

Particulars	As at	As at	
	March 31, 2023	March 31, 2022	
(Unsecured, considered good unless otherwise stated)			
Due from related parties (Refer note 39)	20.11	1.06	
Security Deposits	21.16	60.29	
Interest accrued on deposits	176.24	97.70	
Employee loans - Unamortised Interest cost	16.01	_	
Contract assets - unbilled receivables	88.56	151.95	
Total	322.08	311.00	

#### **NOTE 16: OTHER CURRENT ASSETS**

(Unsecured, considered good unless otherwise stated)		
Prepaid expenses	496.03	495.09
Advances recoverable in cash or in kind or for value to be received	1,118.20	515.37
Receivables from group companies (Refer Note 39)	350.00	450.00
Others	25.00	25.00
Total	1,989.23	1,485.46

#### **NOTE 17: EQUITY SHARE CAPITAL**

Authorised capital		
120,000,000 (Previous Year : 120,000,000) equity shares of ₹ 10 each	12,000.00	12,000.00
Issued, Subscribed and Paid-up		
47,670,415 (Previous Year: 47,670,415) equity Shares of ₹ 10 each fully paid-up share capital	4,767.04	4,767.04
	4,767.04	4,767.04

#### Notes:

#### (a) Terms attached to equity shares

The Company has only one class of equity shares. Each shareholder is eligible for one vote per share held. The par value per share is ₹ 10. The Company declares dividend in Indian Rupees. The dividend proposed by the Board of Directors is subject to approval of the shareholders in the ensuing annual general meeting. In the event of liquidation of the Company, the equity shareholders will be entitled to receive the remaining assets of the Company in proportion to the number of equity shares held by the shareholders.

(b)	Sha	ares held by Holding company	No. of Shares	No. of Shares
	i)	Equity Shares of ₹10 each held by Bennett, Coleman & Company Limited	3,39,18,400	3,39,18,400
		% of total shares	71.15%	71.15%
		% change during the year	-	_
(c)		tails of shares held by shareholders holding more than 5% of the aggregate ares in the Company	No. of Shares (in %)	No. of Shares (in %)
	i)	Bennett, Coleman & Company Limited, the Holding Company	3,39,18,400 (71.15%)	3,39,18,400 (71.15%)

#### (d) Reconciliation of number of shares

Particulars	As at Marcl	h 31, 2023	As at March 31, 2022	
	No. of shares	Amount	No. of shares	Amount
Balance as at beginning of the year	4,76,70,415	4,767.04	4,76,70,415	4,767.04
Add: Equity shares issued during the year	_	_	_	_
Balance as at the end of the year	4,76,70,415	4,767.04	4,76,70,415	4,767.04



#### **NOTE 18: OTHER EQUITY**

(₹	in	lakhs)
, ,		tarti 15)

Particulars	As at March 31, 2023	As at March 31, 2022
Securities Premium	18,852.16	18,852.16
Retained earnings	51,114.06	53,554.69
	69,966.22	72,406.85
Retained Earnings		
Balance as at beginning of the year	53,554.69	56,820.15
Add: Loss for the year	(1,948.07)	(2,748.06)
Add: Other comprehensive income for the year	(15.85)	(40.70)
Less: Dividend on equity shares (Refer Note 36) [per share ₹ 1.00 (Previous year: ₹ 1.00)]	(476.70)	(476.70)
Balance as at the end of the year	51,114.06	53,554.69

(Refer	N	ote	34)
--------	---	-----	-----

Office	6,451.80	7,236.24
Transmission facilities	10,883.14	11,551.95
Total	17,334.94	18,788.19

#### **NOTE 20: PROVISIONS (NON CURRENT)**

Provision for employee benefits obligations		
Provision for gratuity (Refer note 37)	803.92	860.91
Total	803.92	860.91

#### **NOTE 21: LEASE LIABILITIES (CURRENT)**

#### (Refer Note 34 and Note 45)

Office	790.66	610.81
Transmission facilities	919.49	767.52
Total	1,710.15	1,378.33

#### **NOTE 22: TRADE PAYABLES**

Tot	al	7,687.74	7,101.14
	Other Trade payables	7,151.58	6,891.75
	Payable to related parties (Refer note 39)	469.04	167.57
(B)	total outstanding dues of creditors other than micro enterprises and small enterprises		
(A)	total outstanding dues of micro enterprises and small enterprises (Refer note 35)	67.12	41.82

#### Trade payables ageing schedule as at March 31, 2023

Particulars	Outstanding for	Outstanding for following periods from due date of payment			
	Less than 1 year	1-2 years	2-3 years	More than 3 years	
(i) MSME	37.28	10.90	2.07	16.87	67.12
(ii) Others	4091.81	874.74	628.14	2025.93	7620.62
(iii) Disputed Dues - MSME	_	_	_	_	_
(iv) Disputed Dues - Others	_	_	_	_	_
Total	4,129.09	885.64	630.21	2,042.80	7,687.74



715.11

426.71

# Significant accounting policies and other explanatory information to the standalone financial statements

#### Trade payables ageing schedule as at March 31, 2022

(₹ in lakhs)

Particulars	Outstanding for	Outstanding for following periods from due date of payment			
	Less than 1 year	1-2 years	2-3 years	More than 3 years	
(i) MSME	23.23	8.81	7.18	2.60	41.82
(ii) Others	3,998.62	763.26	835.87	1,461.57	7059.32
(iii) Disputed Dues - MSME		_	_	_	_
(iv) Disputed Dues - Others		_	_	_	_
Total	4,021.85	772.07	843.05	1,464.17	7,101.14

Trade payables are non-interest bearing and are normally settled within 60 to 90 days.

#### **NOTE 23: OTHER FINANCIAL LIABILITIES (CURRENT)**

Particulars	As at March 31, 2023	As at March 31, 2022
Employee dues	2,734.42	474.61
Unpaid dividend	1.36	1.23
Payables for acquisition of property, plant and equipment	56.91	92.61
Security deposit	22.78	22.78
Total	2,815.47	591.23
NOTE 24 : OTHER CURRENT LIABILITIES	100711	
Contract liabilities	1,067.44	575.85
Statutory dues	664.66	959.30
Others	45.05	63.78
Total	1,777.15	1,598.93
NOTE 25: PROVISIONS (CURRENT)		
Provision for employee benefits obligations		
Provision for gratuity (Refer Note 37)	173.63	126.37
Provision for compensated absences	278.35	300.34
Provision for onerous contract	263.13	_

Total



#### **NOTE 26: REVENUE FROM OPERATIONS**

(₹ in lakhs)

Par	ticulars	For the year ended March 31, 2023	For the year ended March 31, 2022
A)	Revenue from contracts with customers		
	Revenue disaggregation by type of service		
	I) Radio Advertising Services (FCT)		
	a) Owned	28,321.03	21,406.39
	b) Traded	-	_
	Total (I)	28,321.03	21,406.39
	II) Solutions business		
	a) Branded Solutions	7,320.92	5,245.44
	b) Managed Solutions	6,196.30	3,747.25
	Total (II)	13,517.22	8,992.69
	Total (A) = (I)+(II)	41,838.25	30,399.08

While disclosing the aggregate amount of transaction price yet to be recognised as revenue towards unsatisfied (or partially satisfied) performance obligations, along with the broad time band for the expected time to recognise those revenues, the Company has applied the practical expedient in Ind AS 115 as unsatisfied (or partially satisfied) performance obligation are parts of contracts that have an original expected duration of one year or less. Accordingly, the Company has not disclosed the aggregate transaction price allocated to unsatisfied (or partially satisfied) performance obligations which pertain to contracts where revenue recognised corresponds to the value transferred to customer typically involving time and material outcome based and event based contracts.

Changes in contract assets are as follows:		
Balance at the beginning of the year	151.95	47.32
Less : Invoices raised during the year	(78.79)	(47.32)
Add: Revenue recognised during the year	15.40	151.95
Balance at the end of the year	88.56	151.95
Changes in contract liabilities are as follows:		
Balance at the beginning of the year	575.85	514.64
Less: Revenue recognised that was included in the contract liabilities balance at the beginning of the year	(548.38)	(507.09)
Less: Unclaimed credit write back	(29.56)	(7.55)
Add: Increase due to invoicing during the year, excluding amounts recognised as revenue during the year	1,069.53	575.85
Balance at the end of the year	1,067.44	575.85
B) Other operating income		
Provision no longer required written back	111.43	146.69
Other operating income	2.63	1.61
Total (B)	114.06	148.30
Total Revenue from operations (A+B)	41,952.31	30,547.38



#### **NOTE 27: OTHER INCOME**

Particulars	For the year ended March 31, 2023	For the year ended March 31, 2022
Interest income		
- On Income tax refund	97.76	23.39
<ul> <li>On fair valuation of deposits</li> </ul>	10.82	12.38
- On others	18.13	0.61
Profit on sale of current investments	239.69	95.53
Gain on fair value of investment	715.51	570.47
Profit on Sale of Property, plant and equipment	5.41	
Gain on foreign currency transaction	4.76	0.34
Management fees	370.72	294.39
Rent income	77.53	49.73
Interest on corporate fixed deposit and others	244.17	153.47
Unclaimed credit written back	29.56	7.55
Profit on rent waiver received - Ind As 116	1.49	22.47
Gain on termination and modification of lease -Ind AS 116	52.54	368.11
Insurance claims	20.03	44.32
Miscellaneous income	0.17	0.05
Total	1,888.29	1,642.81
Salaries, wages and bonus	13,991.37	9,823.90
Contributions to provident and other funds	461.78	393.51
Gratuity (Refer Note 37)	159.19	148.70
	388.15	
Staff welfare expenses		
		366.83
Total	15,000.49	366.83
NOTE 29: FINANCE COSTS		366.83
		366.83 <b>10,732.94</b>
NOTE 29: FINANCE COSTS	15,000.49	366.83 <b>10,732.94</b> 1,608.09
NOTE 29: FINANCE COSTS Interest on lease liabilities under Ind AS 116	<b>15,000.49</b> 1,534.27	366.83 10,732.94 1,608.09 8.17
NOTE 29: FINANCE COSTS  Interest on lease liabilities under Ind AS 116 Interest on others	15,000.49  1,534.27  13.01	366.83 10,732.94 1,608.09 8.17
NOTE 29: FINANCE COSTS  Interest on lease liabilities under Ind AS 116 Interest on others	15,000.49  1,534.27  13.01	366.83 10,732.94 1,608.09 8.17
NOTE 29: FINANCE COSTS  Interest on lease liabilities under Ind AS 116 Interest on others  Total	15,000.49  1,534.27  13.01	366.83 10,732.94 1,608.09 8.17 1,616.26
NOTE 29: FINANCE COSTS  Interest on lease liabilities under Ind AS 116  Interest on others  Total  NOTE 30: DEPRECIATION AND AMORTISATION EXPENSES	15,000.49  1,534.27  13.01  1,547.28	366.83 10,732.94 1,608.09 8.17 1,616.26
NOTE 29: FINANCE COSTS  Interest on lease liabilities under Ind AS 116 Interest on others  Total  NOTE 30: DEPRECIATION AND AMORTISATION EXPENSES  Depreciation on Property, plant and equipment	1,534.27 13.01 1,547.28	366.83 10,732.94 1,608.09 8.17 1,616.26 1,358.21 1,982.91
NOTE 29: FINANCE COSTS  Interest on lease liabilities under Ind AS 116  Interest on others  Total  NOTE 30: DEPRECIATION AND AMORTISATION EXPENSES  Depreciation on Property, plant and equipment  Depreciation on Right-of-use assets	1,534.27 13.01 1,547.28 1,284.91 1,897.92	366.83 <b>10,732.94</b> 1,608.09



#### **NOTE 31: OPERATING AND OTHER EXPENSES**

Particulars	For the year ended	-
	March 31, 2023	March 31, 2022
Royalty	1,217.91	1,176.80
Programming and production expenses	6,381.05	4,339.63
Technical costs	189.12	164.69
License fees	3,449.25	3,321.04
Rent	163.43	125.06
Rates and taxes	53.03	31.14
Power and fuel	1,296.70	1,172.30
Marketing	2,048.15	831.78
Travelling and Conveyance	523.01	242.93
Insurance	40.25	37.82
Communication	104.54	104.34
Repairs and maintenance on :		
- Buildings	20.62	21.89
- Plant and equipment	1,016.17	940.71
- Others	369.08	334.53
Legal and professional fees	1,383.28	1,321.33
Software expenses	779.56	474.13
Payments to auditors (Excluding GST)		
- Audit fee	42.00	42.00
- Other services	13.80	3.00
- Reimbursement of expenses	2.14	_
	57.94	45.00
Bad debts written off	106.54	66.94
Provision for doubtful debts	(22.10)	(285.34)
Provision for doubtful debts withdrawn	-	(0.63)
	(22.10)	(285.97)
Loss on sale of property, plant and equipment	_	3.46
Property, plant and equipment written off	4.19	146.46
Director's sitting fees and remuneration/ commission	90.20	66.20
Expenditure towards Corporate Social Responsibility Activities (Refer Note 41)	-	40.00
Miscellaneous expenses	928.83	870.30
Total	20,200.75	15,592.51



#### **32. INCOME TAX EXPENSE**

#### a. The major components of income tax expense are:

(₹ in lakhs)

Particulars	For the year ended March 31, 2023	For the year ended March 31, 2022
Income tax expense		
Current tax (i)	-	_
Deferred tax		
(Increase)/ Decrease in deferred tax assets	404.57	(1,024.14)
(Increase)/ Decrease in MAT Credit entitlement	-	31.05
Increase / (Decrease) in deferred tax liabilities	(881.06)	92.42
Total deferred tax credit (ii)	(476.49)	(900.67)
Income tax expense (i+ii)	(476.49)	(900.67)
Out of the above recognised in:		
Statement of profit and loss as total tax expenses	(472.65)	(887.53)
Other comprehensive income	(3.84)	(13.14)
Deferred tax expense of earlier years	_	_
Total tax expense in Statement of profit and loss	(476.49)	(900.67)

# b. Reconciliation of income tax expenses and the accounting profit/(loss) multiplied by tax rate for the year ended: (₹ in lakhs)

Particulars	For the year ended March 31, 2023	For the year ended March 31, 2022
Loss before taxation	(2,420.72)	(3,635.59)
Tax at the maximum tax rate of 34.944%	(845.90)	(1,270.42)
Reconciling items		
Tax saving due to capital gains	(186.53)	(25.94)
Expenses not deductible for tax purposes	0.27	19.20
Tax on other comprehensive income	(3.84)	(13.14)
Deferred tax (savings)/ charge as per concessional rate	(61.96)	367.42
MAT credit reversal	_	31.05
Deferred tax on exceptional items	621.47	_
Others	_	(8.84)
Tax expenses as per Statement of Profit and Loss	(476.49)	(900.67)
		24 449()

Consequent to reconciliation items shown above, the effective tax rate is 19.52% (March 31, 2022: 24.41%).

#### c. Deferred tax related to the following:

Particulars	As at March 31, 2023	Recognised through profit and loss and OCI	As at March 31, 2022	through	As at March 31, 2021
Deferred tax assets on account of:					
Provision for bad and doubtful debts	991.98	(5.72)	997.70	(71.81)	1,069.51
Provision for compensated absences	100.80	(5.53)	106.33	4.68	101.65
Provision for gratuity	332.21	(2.45)	334.66	26.97	307.69
Deferred rent	_	(4.80)	4.80	(2.94)	7.74
MAT credit entitlement	5,475.39	_	5,475.39	(31.05)	5,506.44
Business loss carried forward	2,086.46	(544.05)	2,630.51	982.42	1,648.09
Lease liabilities and Right-of-use assets - Ind AS 116	2,067.34	97.86	1,969.48	108.34	1,861.14
Others	492.06	60.12	431.94	(23.51)	456.62
Total deferred tax assets	11,546.24	(404.57)	11,950.81	993.10	10,958.88
Deferred tax liabilities on account of:					
Depreciation	7,756.88	(257.66)	8,014.54	(8.89)	8,023.43
Unrealised gain on securities carried at fair value	201.85	(614.82)	816.67	98.60	718.08
through profit or loss					
Others	1.79	(8.58)	10.16	2.72	7.44
Total deferred tax liabilities	7,960.52	(881.06)	8,841.37	92.43	8,748.95
Total deferred tax assets/(liabilities) (net)	3,585.72	476.49	3,109.44	900.67	2,209.93



#### 33. COMMITMENTS TO THE EXTENT NOT PROVIDED FOR

Estimated amount of capital expenditure contracted for at the end of the reporting period but not recognised as liabilities are as follows:

(₹ in lakhs)

Particulars	As at	As at
	March 31, 2023	March 31, 2022
Property, plant and equipment (net of advances)	222.48	272.31
Total	222.48	272.31

#### 34. DISCLOSURE AS PER IND AS 116

The Company, at the inception of a contract, assesses the contract as, or containing, a lease if the contract conveys the right to control the use of an identified asset for a period in exchange for consideration. To assess whether a contract conveys the right to control the use of an identified asset:

- the Company assesses whether the contract involves the use of an identified asset,
- the Company has the right to obtain substantially all of the economic benefits from use of the asset throughout the period of use; and
- the Company has the right to direct the use of the asset.

The Company has lease contracts for offices premises and transmission facilities used in its operations. Leases of transmission facilities generally have a lease term of 15 years, while offices generally have lease terms ranging from 5 to 10 years.

The Company has also applied the available practical expedients wherein it:

- 1. Used a single discounting rate to a portfolio of leases with reasonably same characteristics.
- 2. Applied short term leases exemptions to leases with lease term that ends within 12 months at the date on initial application.
- 3. Excluded the initial direct cost from the measurement of the Right of use of asset at the date of initial application.

#### Lease Liabilities

The Company recognises a lease liability measured at the present value of all the remaining lease payments, discounted using the Company's incremental borrowing rate.

The Company's non-current lease liabilities are included in Non-current financial liabilities (Refer note 19) and current lease liabilities are included in current financial liabilities (Refer note 21). The maturity analysis of lease liabilities is disclosed in note 45 – Financial Risk Management

Movement in lease liability during the year are follows:

Particulars	Offices premises	Transmission facilities	Total
As on April 1, 2022	7,847.05	12,319.47	20,166.52
Additions	97.85	267.28	365.13
Modification	(44.30)	(4.24)	(48.54)
Deletions	(88.66)	_	(88.66)
Accretion of interest	527.05	1,007.22	1,534.27
Payments	(1,051.89)	(1,783.34)	(2,835.23)
Provision	(44.64)	(3.76)	(48.40)
As on March 31, 2023	7,242.46	11,802.63	19,045.09
Current	790.66	919.49	1,710.15
Non-current	6,451.80	10,883.14	17,334.94



(₹ in lakhs)

Particulars	Offices premises	Transmission facilities	Total
As on April 1, 2021	7,233.52	12,961.54	20,195.06
Additions	1,020.91	_	1,020.91
Modification	894.22	(17.27)	876.95
Deletions	(308.53)	_	(308.53)
Accretion of interest	545.64	1,062.45	1,608.09
Payments	(1,538.71)	(1,687.25)	(3,225.96)
As on March 31, 2022	7,847.05	12,319.47	20,166.52
Current	610.81	767.52	1,378.33
Non-current	7,236.24	11,551.95	18,788.19

#### **Right of Use Asset**

For new lease contracts, the Company recognises a Right of Use asset and a corresponding lease liability with respect to all lease agreements in which it is the lessee. The lease liability and the Right of Use assets is initially measured at the present value of remaining lease payments, discounted using the incremental borrowing rate at the date of recognition. Depreciation is computed using straight-line method over the lease term. The Company's Right of Use assets were recognised and shown separately in the Balance Sheet (Refer Note 4).

#### Short-term leases and leases of low-value assets

The Company has elected not to recognise Right of Use assets and lease liabilities for short term leases that have a lease term of 12 months or less and leases of low value assets. The Company recognises the lease payments associated with these leases as an expense on a straight-line basis over the lease term.

#### For the year:

- a. Depreciation expense increased by ₹1,897.92 lakhs (previous year: ₹1,982.91 lakhs) on account of depreciation on Right of Use assets recognised.
- b. Rent expense included in 'Operating and other expenses', decreased by ₹ 2,988.64 lakhs (previous year: ₹ 2,917.04 lakhs) on account of operating leases recognised previously.
- c. Finance costs increased by ₹ 1,534.27 lakhs (previous year: ₹ 1,608.09 lakhs) on account of interest expense on lease liabilities recognised.
- d. Cash outflow from operating activities decreased by ₹ 2,988.64 lakhs (previous year: ₹ 2,917.04 lakhs) on account of decrease in operating lease payments.
- e. Cash outflow from financing activities increased by ₹ 2,835.23 lakhs (previous year: ₹ 3,277.29 lakhs) on account of increase in principal and interest payments of lease liabilities.

#### **35. TRADE PAYABLES**

#### **Details of Micro, Small and Medium Enterprises**

Information, as per the requirement of Section 22 of The Micro, Small and Medium Enterprises Development Act, 2006, has been determined to the extent such parties have been identified on the basis of information available with the Company and are relied upon by the Statutory auditors.

The details are as follows:

Pai	rticulars	As at March 31, 2023	As at March 31, 2022
a.	The principal amount remaining unpaid to any supplier at the end of accounting year included in		
i.	Trade payables	60.11	34.76
ii.	The interest due on above	7.01	7.06
The	e total of (i) and (ii)	67.12	41.82
b.	The amount of the payment made to the supplier beyond the appointed day during the accounting year	_	_
C.	The amount of the payment made to the supplier beyond the appointed day during the accounting year	_	_
d.	The amounts of interest accrued and remaining unpaid at the end of financial year	7.01	7.06
e.	The amount of interest due and payable for the period of delay in making payment (which have been paid but beyond the due date during the year) but without adding the interest specified under this Act	-	_



#### 36. DIVIDEND PAID AND PROPOSED

(₹ in lakhs)

Particulars	As at March 31, 2023	As at March 31, 2022
Dividends declared and paid on equity shares:		
Dividend for the year ended on March 31, 2022 - ₹1 per share (March 31, 2021 -	476.70	476.70
₹1 per share)		
Proposed Dividend on equity shares: (Refer Note below)		
Dividend for the year ended on March 31, 2023 - ₹1 per share (March 31, 2022 -	476.70	476.70
₹1 per share)		

#### Note:

#### 37. THE COMPANY HAS CLASSIFIED THE VARIOUS EMPLOYEE BENEFITS PROVIDED TO EMPLOYEES AS UNDER:

#### I) Defined Contribution Plans

- a) Provident Fund
- b) Employee's Pension Scheme
- c) Employee State Insurance Scheme
- d) National Pension Scheme

During the year, the Company has recognised the following amounts in the standalone statement of profit and loss:

(₹ in lakhs)

Pa	ticulars	For the year ended March 31, 2023	For the year ended March 31, 2022
_	Employers' Contribution to Provident Fund*	297.55	235.99
_	Employers' Contribution to Employee's Pension Scheme 1995*	144.18	138.31
_	Employers' Contribution to Employee State Insurance Scheme*	0.38	1.34
_	Employers' Contribution to National Pension Scheme*	20.05	19.21
_	Employers' Contribution to Labour welfare fund*	0.47	0.41

<sup>\*</sup> Included in Contributions to Provident and Other Funds (Refer note 28)

#### II) Defined Benefit Plans

#### Post-employment obligations

Plan is governed by the Payment of Gratuity Act, 1972. Under the Gratuity Act. Employees who are in continuous service for a period of 5 years or death while in employment are eligible for gratuity. The amount of gratuity payable on retirement/ termination is the employees last drawn basic salary per month computed proportionately for 15 days' salary multiplied for the number of years of service. The liability in respect of gratuity is uncapped and is not restricted to ₹ 20 lakhs.

These plans typically expose the Company to actuarial risks such as interest risk and salary inflation risk.

- a) Interest risk A decrease in the discount rate will increase the plan liability.
- b) Salary inflation risk The present value of the defined plan liability is calculated by reference to the future salaries of plan participants. As such, an increase in the salary of the plan participants will increase the plan's liability.

In accordance with Ind AS 19, actuarial valuation was done in respect of the aforesaid Defined Benefit Plan of gratuity (unfunded) based on the following assumptions:-

Particulars	As at March 31, 2023	As at March 31, 2022	
Discount Rate (per annum)	7.31%	6.09%	
Rate of increase in Compensation levels	8.00%	10.00% p.a. for the next 1 year, 8.00% p.a. thereafter	
Rate of employee turnover	27.50% p.a.; For service 3 years to	For service 2 years and below 27.50% p.a.; For service 3 years to 4 years 22.50% p.a.; For service 5 years and above 15.00% p.a.	
Mortality rate during employment	Indian Assured Lives Mortality 2012-14 (Urban)	Indian Assured Lives Mortality 2012-14 (Urban)	

a. Proposed dividend on equity shares is subject to approval at the ensuing annual general meeting and is not recognised as a liability as at March 31, 2023.



#### A) Changes in the Present value of obligation

(₹ in lakhs)

		(111111111)		
Particulars	As at March 31, 2023	As at March 31, 2022		
Present value of obligation at the beginning of the year	987.28	891.58		
Interest cost	60.13	54.03		
Past service cost	_	_		
Current service cost	99.07	94.67		
Benefits paid	(188.61)	(106.84)		
Actuarial (Gain) / Loss on obligations	19.69	53.84		
Present value of obligation as at the year end	977.56	987.28		

#### B) Reconciliation of Present Value of defined benefit obligation and the fair value of assets

(₹ in lakhs)

		( ,
Particulars	As at	As at
	March 31, 2023	March 31, 2022
Present value of funded obligation as at the year end	_	_
Fair value of plan assets as at the year end	_	_
Funded status	_	_
Present value of unfunded obligation as at the year end	977.56	987.28
Unrecognised actuarial (Gains) / Losses	_	_
Unfunded (Liability) recognised in Balance Sheet	977.56	987.28
Amount recognised in the Balance Sheet		
Present value of defined benefit obligation at the end of the year	977.56	987.28
Fair value of plan assets as at the end of the year		
Liability recognised in the Balance Sheet	977.56	987.28
Recognised under:		
Employee benefit obligations – non current	803.92	860.91

#### D) Expenses recognised in the Statement of Profit and Loss

Employee benefit obligations - current

(₹ in lakhs)

126.37

Particulars	For the year ended March 31, 2023	For the year ended March 31, 2022
Current service cost	99.06	94.67
Past service cost	_	_
Interest cost	60.13	54.03
Total amount recognised in profit or loss	159.19	148.70
Loss from change in demographic assumptions	_	0.15
Loss from change in financial assumptions	(55.32)	18.28
Experience losses	75.01	35.41
Total expenses recognised in the statement of profit and loss	178.88	202.54

#### E) Experience adjustment

(₹ in lakhs)

		( ,
Particulars	As at March 31, 2023	As at March 31, 2022
Defined benefit obligation	977.56	987.28
Plan Assets	_	_
Deficit / (Surplus)	977.56	987.28
Experience adjustment on plan liabilities (Gain) / Loss	19.69	53.84

The estimates of future salary increase, considered in actuarial valuation, take into account inflation, seniority, promotion and other relevant factors such as supply and demand in the employment market.



#### F) Sensitivity analysis

Significant actuarial assumptions for the determination of the defined obligation are discount rate, expected salary increase and attrition rate. The sensitivity analysis below have been determined based on reasonably possible changes of the respective assumptions occurring at the end of the reporting period, while holding all other assumptions constant.

The sensitivity of the defined benefit obligation to changes in the principal assumptions:

Particulars	As at	As at
	March 31, 2023	March 31, 2022
Projected Benefit Obligation on Current Assumptions	977.56	987.28
Increase of 1% in rate of discounting	(40.63)	(41.58)
Decrease of 1% in rate of discounting	44.84	46.01
Increase of 1% in rate of Salary increase	44.11	44.57
Decrease of 1% in rate of Salary increase	(40.74)	(41.10)
Increase of 1% in rate of employee turnover	(5.15)	(7.78)
Decrease of 1% in rate of employee turnover	5.41	8.33

G)	Maturity analysis of Projected Benefit Obligation from the employer		(₹ in lakhs)
	1 <sup>st</sup> following year	173.64	126.37
	2 <sup>nd</sup> following year	142.70	197.23
	3 <sup>rd</sup> following year	150.07	154.97
	4 <sup>th</sup> following year	103.87	119.71
	5 <sup>th</sup> following year	90.08	90.57
	Sum of years 6 to 10	371.41	313.19
	Above 10 years	422.68	365.35

#### H) Other details

Weighted average duration of the projected benefit obligation as on March 31, 2023 is 6 years (March 31, 2022-6 years).

#### **38. SEGMENT INFORMATION**

In accordance with Accounting Standard Ind AS 108 'Operating Segment' segment information has been disclosed in the consolidated financial statements of Entertainment Network (India) Limited, and therefore, no separate disclosure on segment information is required in these standalone financial statements.

#### 39. RELATED PARTY DISCLOSURES

#### i. Parties where control exists

Bennett, Coleman & Company Limited (BCCL) – Holding Company

#### ii. Subsidiary Companies

Alternate Brand Solutions (India) Limited (ABSL)

Entertainment Network, Inc. - (EN Inc)

Entertainment Network, LLC - Subsidiary of EN INC (EN LLC)

Global Entertainment Network Limited W.L.L. (GENL) (w.e.f. March 21, 2021)

Mirchi Bahrain W.L.L. (w.e.f. April 14, 2021)

#### iii. Fellow Subsidiary Companies

Times Innovative Media Limited (TIM)

Grade Stack Learning Private Limited (GSLPL)

Times Internet Limited (TIL)

Optical Media Solutions Limited (OMSL)

Gamma Gaana Limited (GGL)

Metropolitan Media Company Limited (formerly Times VPL Limited) (MMCL)

Vardhaman Publishers Limited (VPL)

BCCL Media International FZ- LLC (BCCL MI)

Junglee Picture Limited (JPL)



Worldwide Media Private Limited (WWM)

MX Media and Entertainment Pte Ltd (MX Media)

Magic Bricks Realty Services Limited (MBRSL)

Brand Equity Treaties Limited (BETL) (Merged with BCCL w.e.f. September 10, 2020)\*

Times Global Broadcasting Company Limited (TGBCL)\*

Zoom Entertainment Network Limited (ZENL)\*

#### iv. Related Party of Holding Company

OML Entertainment Private Limited (OMLEPL)

MX Media India Limited (MX India)

#### v. Key Management Personnel

#### **Managing Director and Chief Executive Officer**

Mr. Prashant Panday (till January 31, 2023)

#### **Executive Director and Group Chief Financial Officer**

Mr. N Subramanian

#### Manager and Chief Executive Officer

Mr. Yatish Mehrishi (W.e.f November 1, 2022)

#### **Non-Executive Directors**

Mr. Vineet Jain

Mr. N. Kumar

Mr. Richard Saldanha

Mr. Ravindra Kulkarni

Ms. Sukanya Kripalu

<sup>\*</sup>There are no transactions with the entities during the year.

# vi. Transactions with Related Parties

Particulars									205	2022-23												
	Holding Company		Subsic	Subsidiary Companies							-	Fellow subsidiary Companies	bsidiary	Companie	S					Relate	Related Party of Holding Company	1
	BCCL	ABSL	EN Inc (Refer Note B)	EN LLC (Refer Note B)	MBW	GENL	MIT	GSLPL	≓ .	OMSL	GGL	MMCL	VPL	BCCL	JPL	WWW	WWM MBRSL	L GRL	MX Media	MX India	OMLEPL	lotal
Transactions with Related Parties:																						
Revenue from contract with customers	3,430.09	1	1	46.08	16.27	38.08	1.16		150.85		60.66	9 43.90		212.68	6.50	61.04	14.81	1	8.79			4,129.34
Rendering of services	300.83	1	1	1			134.68		12.60					'			ľ	- 0.14				448.25
Receiving of services	423.52	1	1	19.79	26.33	20.97	53.90		- 599.16		161.42	4.26	1.58			46.12	·		8.50	13.91		1,379.46
Reimbursement of expenses	2.19	1	1	8.00							3.03	1										13.22
Investment in subsidiary	1	1	279.93	1		1								'						1		279.93
Loan given	1	1	1	1		150.00	1		ľ			1	1		1	1			1	1		150.00
Repayment of loan	1	1		1		150.00						T	1	'	'					1		150.00
Interest on loan	1	1	1	1	1	8.91	ı					1	1			1			I	I	ı	8.91
Dividend Paid	339.18	1	1	1										'								339.18
Balances as at March 31, 2023																						
Trade receivables	689.20	1		7.84	1.75	11.57			14.24			9.72		139.68		9.40	13.58	8	33.82			930.80
Other current assets (Refer Note A)	350.00	1	1	1		1							1		'				-	1		350.00
Other non-current assets (Refer Note A)	522.63	1																				522.63
Contract assets	1	1	1	4.12	1.03	1.83	T			1		1	1		'	1			-	1	1	6.98
Other Current financial assets	1	1		1		1	18.88			1.23												20.11
Pavables	1	1	1	1	1	1			28151		16788	-				1				1965		469.04

Particulars									20	2021-22												
	Holding Company		Subsir	Subsidiary Companies								Fellow su	ıbsidiary	Fellow subsidiary Companies	es					Relate	Related Party of Holding Company	
	BCCL	ABSL	EN Inc (Refer Note B)	EN LLC (Refer Note B)	MBW	GENL	MIT	GSLPL	1	OMSL	L GGL	MMCL	VPL	BCCL	JPL	WWM	MBRSL	L GRL	MX Media	MX India	OMLEPL	lotal
Transactions with Related Parties:																						
Revenue from contract with customers	3,826.27	'		39.01	14.79	18.22	1.74	0.11	1 395.15	5	- 118.39	9 22.25	5	- 25.61	1 6.48	34.03			106.20		'	4,608.25
Rendering of services	146.80 44.56	44.56	-	1			124.20		- 7.73	18	- 20.83	3		'		'			'	'	'	344.12
Receiving of services	507.23	51.25		1.51	23.18	20.29	3.73	'	- 172.27	7	- 231.83	3 7.40	0 1.58	,		24.81			'	11.83	2.90	1,059.81
Reimbursement of expenses	'	'	3.06	5.07		'	ļ '	'		ļ .	- 1.31			'		ļ '			'	'	'	9.44
Investment in subsidiary		'	698.86		558.94			'								'				'	'	1,257.80
Dividend Paid	339.18																	1				339.18
Balances as at March 31, 2022																						
Trade receivables	2,050.55	'		5.58	2.95	3.12		'		- 45.83	3	- 5.92	1	- 26.10		9.68			34.50		'	2,184.23
Other current assets (Refer Note A)	450.00	'			'	'	'	'					' 	'   .		'				'		450.00
Other non-current assets (Refer Note A)	514.16	'				'		'			'		'	ļ '		ļ '			'			514.16
Contract assets	'	44.56		3.42	1.25	1.59	ļ '	'		ļ .		ļ .		'		ļ '			'	'	'	50.82
Other Current financial assets	1									- 1.06	9											1.06
Pavables	1	51.25	1	1		1	1		- 15.91		- 96.72					1		1		3.69	1	167.57

A) Balances pertains to unutlised print inventory from the holding Company

B) The Company has provided continuing and necessary level of financial and operational support to EN Inc and EN LLC to enable them to settle its obligations as and when they fall due, in the foreseeable future.



#### vii. Details relating to Persons referred to in 39 (v) above

#### I. A. Mr. Prashant Panday

- 1	₹	In	$\sim$	1/	n	0	١

Particulars	For the year ended March 31, 2023	For the year ended March 31, 2022
Short-term employee benefits	292.32	321.59
Post-Employment Benefit Obligation	3.26	12.77
Total Compensation	295.58	334.36
Mr. N Subramanian		
Short-term employee benefits	427.86	387.73
Post-Employment Benefit Obligation	7.56	11.23
Total Compensation	435.42	398.96
Mr. Yatish Mehrishi		
Short-term employee benefits	93.84	
Post-Employment Benefit Obligation	_	
Total Compensation	93.84	

#### II. Non-executive directors

(₹ in lakhs)

Particulars	For the year ended March 31, 2023	For the year ended March 31, 2022
Directors' sitting fees and remuneration/ commission	90.20	66.70
Total	90.20	66.70

#### Terms and conditions of transactions with related parties

The sales to and purchases from related parties are made on terms equivalent to those that prevail in arm's length transactions.

There have been no guarantees provided or received for any related party receivables and payables for the year ended March 31, 2023 and for the year ended March 31, 2022.

#### 40. EARNINGS / (LOSS) PER SHARE (BASIC AND DILUTED)

The number of shares used in computing basic Earnings Per Share (EPS) is the weighted average number of shares outstanding during the year.

Particulars	For the year ended March 31, 2023	For the year ended March 31, 2022
Loss for the year (₹ in lakhs)	(1,948.07)	(2,748.06)
Weighted average number of Equity shares (Nos.)	47,670,415	47,670,415
Earnings per share – basic and diluted (₹)	(4.09)	(5.76)
Nominal value of an equity share (₹)	10.00	10.00



**41.** Gross amount required to be spent by the Company during the year for Corporate Social Responsibility (CSR) activities was Nil (March 31, 2022 - ₹ 40.00 lakhs). Amount spent during the year by the Company is as follows:

(₹ in lakhs)

Particulars	For the year ended March 31, 2023	For the year ended March 31, 2022
Amount required to be spent as per section 135 of the Companies Act, 2013	-	40.00
Amount spent during the year on:		
(i) Construction/acquisition of an asset	_	_
(ii) On purposes other than (i) above	_	40.00

Nature of activities include promotion of education including special education and employment enhancing vocational skills.

#### 42. PENDING LITIGATIONS, CLAIMS AND CONTINGENT LIABILITY:

#### a. Pending litigations and claims

The Company is involved in various litigations, the outcome of which are considered probable and in respect of which the Company has aggregate provisions of  $\ref{2}$ ,058.08 lakhs as at March 31, 2023 (March 31, 2022 -  $\ref{1}$ ,970.04 lakhs).

#### b. Contingent liability - taxation

The Company is contesting certain disallowances to the taxable income and demands raised by the Income tax authorities, the estimated tax liability of which is ₹ 19.00 lakhs as at March 31, 2023 (March 31, 2022 - ₹ 19.00 lakhs). The management does not expect the liability from these claims to crystallize and accordingly, no provision has been recognised in the financial statements for the same.

#### c. Other Litigation

Subsequent to the year ended March 31, 2023, in the matter of the Company vs Phonographic Performance Limited ('PPL'), the Hon'ble Madras High Court partly allowed the appeal of PPL. The management is in the process of filing a special leave petition before the Hon'ble Supreme Court of India for an immediate stay of the said order. The management, based on legal advice, believes that the chances of a cash outflow on account of the aforesaid matter is remote.

#### 43. CAPITAL MANAGEMENT

For the purpose of the Company's capital management, capital includes issued equity capital and other equity reserves attributable to the equity holders of the Company. The Company's objective is to maintain a strong capital base to ensure a sustainable future growth, maintain a strong credit rating, and to provide adequate returns to the shareholders. The funding requirements of the Company are not large and are generally met through internal accruals.

The net debt of the Company as at March 31, 2023 is Nil (March 31, 2022 - Nil).

Refer Note 48 for information on ratios.

#### 44. FAIR VALUE

The fair values of financial assets and liabilities are included at the amount at which the instrument can be exchanged in a current transaction between willing parties, other than in a forced or liquidation sale.

The following methods and assumptions were used to estimate the fair values:

- a. Fair value of cash and cash equivalents, other bank balances, trade and other current financial assets, trade and other payables approximate their carrying amounts due to the short maturities of these instruments. The fair value of the financial assets and liabilities is included at the amount at which the instrument could be exchanged in a current transaction between willing parties, other than in a forced or liquidation sale.
- b. The Company uses the following hierarchy for determining and disclosing the fair value of financial instruments by valuation technique:
  - Level 1: Quoted (unadjusted) prices in active markets for identical assets or liabilities Investment in Mutual funds
  - Level 2: Other techniques for which all inputs which have a significant effect on the recorded fair value are observable, either directly or indirectly.
  - Level 3: Techniques which use inputs that have a significant effect on the recorded fair value that are not based on observable market data.



Fair Value measurement

Financial instruments by category

Particulars		As at March	31, 2023	
	Carrying	I	Fair Values	
	amount	Level 1	Level 2	Level 3
Financial assets measured at amortised cost				
Investments in Subsidiary	1,986.48	_	_	_
Trade receivables	12,978.56	_	_	_
Cash and cash equivalents	679.08	_	_	_
Bank balances other than cash and cash equivalents	1.65	_	_	_
Security deposits - current	21.16	_	_	_
Investment in corporate fixed deposits	8,460.00	_	_	_
Other current financial assets	300.92		_	_
Security deposits - non current	2,167.66	_	_	_
Employee Loans - non current	90.36		_	_
Total	26,685.87	_	_	_
Financial assets at fair value through Profit or Loss				
Current investments in mutual funds	17,180.38	17,180.38	_	_
Investment in Spardha Learnings Private Limited	700.28	_	700.28	_
Total	17,880.66	17,180.38	700.28	_
Total financial assets	44,566.53	17,180.38	700.28	_
Financial liabilities at amortised cost				
Lease liabilities	19,045.09		_	_
Trade payables	7,687.74	_	_	_
Payables for acquisition of property, plant and equipment	56.91		_	_
Unpaid dividend	1.36	_	_	_
Employee dues	2,734.42	_	_	_
Security deposits - current	22.78	_	_	_
Total financial liabilities	29,548.30		_	_

Particulars		As at March	31, 2022	
	Carrying	I	Fair Values	
	amount	Level 1	Level 2	Level 3
Financial assets at amortised cost				
Investments in Subsidiary	3,221.89			
Trade receivables	12,679.44	_	_	_
Cash and cash equivalents	497.16			_
Bank balances other than cash and cash equivalents	1.28	_	_	_
Security deposits - current	60.29			_
Investment in corporate fixed deposit	3,000.00	_	_	_
Other current financial assets	250.71	_		_
Security deposits - non current	2,135.54	_		_
Total	21,846.31			_
Financial assets at fair value through Profit or Loss				
Current investments in mutual funds	17,558.35	17,558.35		_
Total	17,558.35	17,558.35		_
Total financial assets	39,404.66	17,558.35		_
Financial liabilities at amortised cost				
Lease liabilities	20,166.52	_	_	_
Trade payables	7,101.14	_		_
Payables for acquisition of property, plant and equipment	92.61	_	_	_
Unpaid dividend	1.23	_		_
Employee dues	474.61	_	_	_
Security deposits - current	22.78	_		_
Total financial liabilities	27,858.89			_



#### Assets for which fair values are disclosed

(₹ in lakhs)

Particulars		As at March	n 31, 2023	
	Carrying		Fair Values	
	amount	Level 1	Level 2	Level 3
Investment properties (Note 6)*	59.45	-	70.66	-
Total	59.45	_	70.66	_

Particulars	-	As at March	31, 2022	
	Carrying		Fair Values	
	amount	Level 1	Level 2	Level 3
Investment properties (Note 6)*	217.95	_	236.13	_
Total	217.95	_	236.13	_

<sup>\*</sup>The value is determined based on rate prescribed by Government authorities for commercial properties.

During the year ended March 31, 2023 and year ended March 31, 2022, there were no transfers between Level 1, Level 2 and Level 3 fair value instruments.

#### Reconciliation of level 3 fair value measurements of financial assets is given below:

(₹ in lakhs)

Particulars	For the year ended March 31, 2023	For the year ended March 31, 2022
Opening balance	_	
Addition during the year	_	_
Redemption during the year	_	_
Closing balance	_	_

#### 45. FINANCIAL RISK MANAGEMENT

The Company's principal financial liabilities comprise lease liabilities, trade and other payables. The main purpose of these financial liabilities is to finance and support the Company's operations. The Company's principal financial assets include security deposits, investment in mutual funds, trade and other receivables, and cash and cash equivalents that derive directly from its operations.

The Company's senior management oversees the management of these risks through appropriate policies and procedures in accordance with Company's policies and risk objectives. The Company's activities expose it to a variety of credit risks, market risks and liquidity risks. This note explains the sources of risk which the entity is exposed to and how the entity manages the risk in the financial statements.

#### a. Credit risk

Credit risk refers to the risk of default on its obligation by the counterparty resulting in a financial loss. The Company is exposed to credit risk from its operating activities (primarily trade receivables) and from its financing activities, including investments in debt mutual funds, investment in Corporate fixed deposits, balances with banks and foreign exchange transactions.

#### **Trade Receivables**

Customer credit risk is managed by each business unit subject to the Company's established policy, procedures and control relating to customer credit risk management. The Company undertakes a detailed review of the credit worthiness of clients before extending credit. Outstanding customer receivables are regularly monitored.

Trade receivables consists of a large number of customers. The Company has a credit evaluation policy for each customer and based on the evaluation, credit limit of each customer is defined.

Total Trade receivables (net of provisions) as on March 31, 2023, is ₹ 12,978.56 lakhs (March 31, 2022: ₹ 12,679.44 lakhs). The Company believes the concentration of risk with respect to trade receivables is low, as its customers are located in several jurisdictions and industries and operate in largely independent markets.

The Company uses the expected credit loss model as per Ind AS 109 – 'Financial Instruments' to assess the impairment loss. The Company uses a provision matrix to compute the expected credit loss allowance for trade receivables. The provision matrix considers available external and internal credit risk factors and the Company's historical experience in respect of customers. The maximum exposure to credit risk at the reporting date is the carrying value of each class of financial assets disclosed in Note 12.



Movement in allowance for doubtful debts are as follows: -

(₹ in lakhs)

Particulars	As at March 31, 2023	As at March 31, 2022
Opening provision	2,958.34	3,243.68
Add: (Withdrawn) / Additional provision made	(22.10)	(285.34)
Closing provision	2,936.24	2,958.34

#### Investments in debt mutual funds, Corporate fixed deposit, and balances with banks

Credit risk from balances with banks and investments in debt mutual funds is managed by the Company's treasury department in accordance with the Company's policy. The Company believes the concentration of risk with respect to Investment in debt mutual funds, balances with banks and investment in Corporate fixed deposits is low, as the investments of surplus funds are made only with approved counterparties.

#### b. Liquidity Risk

Liquidity risk is defined as a risk that the Company will not be able to settle or meet its obligations on time. The Company's treasury department is responsible for liquidity, funding as well as settlement management. Management monitors the Company's net liquidity position through rolling forecasts based on expected cash flows. In addition, processes and policies related to such risks are overseen by the Senior Management.

The Company's principal sources of liquidity are cash and cash equivalents, Investments in mutual funds and the cash flow generated from operations. The Company believes that the working capital is sufficient to meet its current requirements. Accordingly, no liquidity risk is perceived.

At the end of the reporting period, the Company held Mutual fund investments of  $\ref{17,180.42}$  lakhs (March 31,2022  $\ref{17,558.36}$  lakhs) that are expected to readily generate cash inflows for managing liquidity risk.

#### Maturities of financial liabilities

The tables below represent the Company's entire non-derivative financial liabilities. The amounts disclosed in the table are the contractual undiscounted cash flows.

(₹ in lakhs)

Contractual maturities of financial liabilities	As at March 31, 2023		As at Marcl	As at March 31, 2022		
	Less than	More than	Less than	More than		
	1 year	1 year	1 year	1 year		
Trade payables	7,687.74	-	7,101.14	_		
Lease liabilities	3,179.69	22,580.67	2,891.60	25,347.88		
Other financial liabilities	2,815.47	_	591.23	_		

#### c. Market Risk

Market risk is the risk that the fair value of future cash flows of a financial instrument will fluctuate because of changes in market prices. Market risk comprises three types of risk viz. Currency risk, Interest rate risk and other Price risk such as equity Price risk and commodity risk.

The Financial instruments affected by market risk include investments in mutual fund. The analysis excludes the impact of movements in market variables on: the carrying values of gratuity and other post retirement obligations, provisions.

#### Foreign Currency risk

Foreign currency risk arises due to the fluctuations in foreign currency exchange rates. The Company does not have any material transactions in foreign currencies.

Accordingly, its exposure to the foreign currency risk is limited.

(₹ in lakhs)

Particulars	As at March 31, 2023				
	USD	AED	EUR	QAR	BHD
Trade receivables	1.75	6.25	0.17	0.52	0.01
Trade payables	0.16	_			_

Particulars	As at March 31, 2022					
	USD	AED	EUR	QAR	BHD	
Trade receivables	1.36	1.26	0.42	0.15	0.01	
Trade payables	0.01	_	_	_	_	

The Company does not have derivatives contract outstanding as at March 31, 2023 (March 31, 2022: Nil).



#### Foreign currency risk sensitivity analysis:

A reasonably possible change in foreign exchange rates by 5% (March 31, 2022: 5%) would have increased/ (decreased) profit or loss by the amounts shown below. This analysis assumes that all other variables remain constant.

(₹ in lakhs)

Particulars	For the year March 3:		For the year ended March 31, 2022		
	5% increase	5% decrease	5% increase	5% decrease	
USD – INR	5.85	(5.85)	5.12	(5.12)	
AED – INR	6.98	(6.98)	1.30	(1.30)	
EUR – INR	1.07	(1.07)	1.78	(1.78)	
QAR – INR	0.58	(0.58)	0.16	(0.16)	
BHD – INR	0.09	(0.09)	0.15	(0.15)	
Increase/(decrease) in profit or loss	14.57	(14.57)	8.51	(8.51)	

#### Interest rate risk

Interest rate risk is the risk that the fair value or future cash flows of a financial instrument will fluctuate because of changes in market interest rates. The Company does not have any financial instruments other than investment in mutual funds that are subject to fluctuation on account of change in market interest rates.

#### Price risk

The Company is mainly exposed to the price risk due to its investment in mutual funds. The price risk arises due to uncertainties about the future market values of these investments. As at March 31, 2023, the investments in mutual funds amounts to ₹ 17,180.38 lakhs (March 31, 2022: ₹ 17,558.35 lakhs). These are exposed to price risk. To manage its price risk arising from investments in Mutual funds, the Company diversifies its portfolio. Diversification of the portfolio is in accordance with the framework and policies set by the Board of Directors. A 1% increase/ (decrease) in prices would increase/(decrease) the profit or loss by the amounts shown below.

(₹ in lakhs)

Particulars	For the year ended March 31, 2023	For the year ended March 31, 2022
Impact on profit/ loss		
Increase by 1%	171.80	175.58
Decrease by 1%	(171.80)	(175.58)

#### 46. Exceptional items consist of the following:

#### a. Impairment of investment in EN Inc amounting to ₹1,011.02 lakhs.

EN Inc, a wholly owned subsidiary of the Company, operated FM radio broadcasting and media solutions business through EN LLC (step down subsidiary of the Company) in certain areas of The United States of America, namely, New Jersey, San Francisco and Dallas.

During the year ended March 31, 2023, Considering the business environment and other relevant economic and market indicators, the Company identified indicators of impairment related to the operations in San Francisco. The Company's evaluation involved comparing the carrying value of its investment with the recoverable amount which was determined basis the cash flows expected to be generated by the operations in New Jersey and Dallas.

The future cash flows considered key assumptions such as volume growth, margins, etc. with due consideration for potential risks given the current economic environment. The discount rates used were pre tax rates based on Weighted average cost of capital and reflects markets assessment of the risk specific to the asset as well as time value of money. The recoverable amount estimates were based on judgements, estimates, assumptions and market data as on the reporting date and ignore subsequent changes in the economic and market conditions.

The future cash flows were discounted using the post-tax nominal discount rate of 15.15% derived from the post-tax weighted average cost of capital. Accordingly, the Company determined the recoverable amounts for its investment to be ₹ 829.62 lakhs and recorded a provision for impairment of ₹ 1,011.03 lakhs for the year ended March 31, 2023.

#### b. Impairment of investment in Mirchi Bahrain W.L.L amounting to ₹ 504.33 lakhs.

The Company through its wholly owned subsidiary, Mirchi Bahrain W.L.L launched radio broadcasting operations in the Kingdom of Bahrain on May 21, 2021. However, considering the adverse impact of COVID 19 since the launch of



operations and huge quantum of license fees payables to the Ministry of Information Affairs (MOIA), the operations of the Company had become unsustainable in the current year ended March 31, 2023.

Considering the above, the Company served a notice of termination to the Ministry of Information Affairs (MOIA), Government of Bahrain expressing its inability to continue services in the region due to continued losses and high license fees. This resulted in an impairment trigger for the investment of the Company in the subsidiary.

The accumulated losses of Mirchi Bahrain W.L.L were compared with the investment value and accordingly, the Company made a provision of impairment amounting to ₹ 504.33 lakhs for the year ended March 31, 2023.

c. Provision for onerous contract amounting to ₹ 263.13 lakhs

As a part of the above, the Company had made a provision of ₹ 263.13 lakhs for onerous contracts.

- **47.** On October 31, 2022, the Company entered into a Share Subscription and Shareholders Agreement (SSHA) with Spardha Learnings Private Limited. As a part of the SSHA, the Company has subscribed to the below:
  - a. 9,238 Pre-Series A2 CCPS of face value of ₹ 10 and 5 equity shares of face value of ₹ 10, for a total consideration of ₹ 500.32 lakhs on November 11, 2022 as tranche 1.
  - b. 3,694 Pre-Series A2 CCPS of face value of ₹ 10 for a total consideration of ₹199.96 lakhs on January 30, 2023 as tranche 2.

The total investment constitutes 11.50% of the share capital of Spardha Learnings Private Limited on a fully diluted basis. The Company has classified the above investments as non-current investment in its financial information.

48. Financial Ratios as required to be disclosed as per amendment to schedule III to Companies Act, 2013

Ratio	Numerator	Denominator	For the ye	ear ended	Variance	Remarks
			March 31, 2023	March 31, 2022	%	
Current ratio (in times)	Total current assets	Total current liabilities	2.83	3.20	(11.64%)	
Debt-Equity ratio (in times)	Debt consists of lease liabilities	Total equity	0.25	0.26	(2.48%)	
Debt service coverage ratio (in times)	Earnings after Tax before Interest, non-cash operating expenses and other no cash adjustments	Interest and Lease liabilities	0.36	0.31	17.54%	
Return on equity ratio (in %)	Profit / (Loss) for the year	Average total equity	(2.56%)	(3.49%)	(26.45%)	Refer note a
Trade receivables turnover ratio (in times)	Revenue from operations	Average trade receivables	3.27	2.54	28.77%	Refer note b
Trade payables turnover ratio (in times)	Operating expenses	Average trade payables	2.09	1.52	37.63%	Refer note c
Net capital turnover ratio (in times)	Revenue from operations	Average working capital (i.e. Total current assets less Total current liabilities)	1.63	1.23	33.13%	Refer note d
Net profit ratio (in %)	Profit for the year	Revenue from operations	(4.64%)	(9.00%)	(48.38%)	Refer note e
Return on capital employed (in %)	Profit before tax and finance costs	Capital employed = Net worth + Lease liabilities - Deferred tax assets	1.00%	(2.14%)	(146.83%)	Refer note f
Return on investment (in %)	Income generated from invested funds	Average invested funds in treasury investments	5.19%	3.92%	32.30%	Refer note g

#### Notes:

- Improvement in return on equity ratio for the current year as compared to previous year is on account of reduction in loss in current year.
- b. Trade receivables turnover ratio improved due to increase in sales in the current year.
- c. Trade payables turnover ratio improved due to lower trade payables in the current year.
- d. The improvement in net capital turnover ratio is on account of increase in revenue from operations in in current year.



- The improvement in net profit ratio is on account of reduction in loss in current year.
- Improvement in return on capital employed is on account of reduction in loss in current year as compared to the previous year. f.
- Return on investment is higher on account of higher yield from investments during the current year as compared to the previous year.
- 49. During the year ended March 31, 2023 and previous year ended March 31, 2022, no funds have been advanced or loaned or invested (either from borrowed funds or share premium or any other sources or kind of funds) by the Company to or in any other person(s) or entity(ies), including foreign entities ("Intermediaries") with the understanding, whether recorded in writing or otherwise, that the Intermediary shall lend or invest in party identified by or on behalf of the Company (Ultimate Beneficiaries).

The Company has not received any fund from any party(s) (Funding Party) with the understanding that the Company shall whether, directly or indirectly lend or invest in other persons or entities identified by or on behalf of the Company ("Ultimate Beneficiaries") or provide any guarantee, security or the like on behalf of the Ultimate Beneficiaries.

#### 50. DISCLOSURE OF TRANSACTIONS WITH STRUCK OFF COMPANIES.

The Company did not have any material transactions with companies struck off under Section 248 of the Companies Act, 2013 or Section 560 of Companies Act, 1956 during the year ended March 31, 2023 and previous year ended March 31, 2022

- 51. The Company did not have any transactions to report against the following disclosure requirements as notified by MCA pursuant to amended Schedule III:
  - (a) Crypto currency or virtual currency
  - (b) Benami Property held under Prohibition of Benami Property Transactions Act, 1988 and rules made thereunder
  - (c) Registration of charges or satisfaction with Registrar of Companies
  - (d) Relating to borrowed funds:
    - Willful defaulter
    - ii. Utilisation of borrowed funds & share premium
    - iii. Borrowings obtained on the basis of security of current assets
    - iv. Discrepancy in Utilisation of borrowings

#### 52. DISCLOSURE IN RELATION TO UNDISCLOSED INCOME

During the year ended March 31, 2023 and previous year ended March 31, 2022, the Company has not surrendered or disclosed any income in the tax assessments under the Income Tax Act, 1961 (such as, search or survey or any other relevant provisions of the Income Tax Act, 1961). Accordingly, there are no transaction which are not recorded in the books of

53. The previous year figures have been reclassified/ regrouped to conform to this year's classification.

Signatures to notes "1" to "53" forming part of the standalone financial statements.

#### For Walker Chandiok & Co LLP

Chartered Accountants ICAI Firm Registration No.: 001076N/N500013

#### **Gautam Wadhera** Partner

Membership No. 508835 Place: Mumbai Dated: May 4, 2023

For and on behalf of the Board of Directors of **Entertainment Network (India) Limited** 

#### Vineet Jain

Chairman [DIN: 00003962] Place: Delhi Dated: May 4, 2023

#### Yatish Mehrishi

Manager and Chief Executive Officer

Place: Mumbai Dated: May 4, 2023

#### N. Subramanian

Executive Director and Group CFO [DIN: 03083775]

**Mehul Shah** EVP Compliance and Company Secretary [Membership No. FCS: 5839]



### FORM AOC-1

#### **FORM AOC-1**

[Pursuant to the first proviso to sub-section [3] of Section 129 read with rule 5 of the Companies [Accounts] Rules, 2014]

#### STATEMENT CONTAINING SALIENT FEATURES OF THE FINANCIAL STATEMENTS OF SUBSIDIARY

(₹ in lakhs)

Sr. No.	Name of the Subsidiary Company	Alternate Brand Solutions (India) Limited (ABSL)	Entertainment Network, INC. (Consolidated)	Global Entertainment Network Limited W.L.L (GENL)	Mirchi Bahrain W.L.L (MBW)
	Particulars				
1	Reporting Period	March 31, 2023	March 31, 2023	March 31, 2023	March 31, 2023
2	Share Capital	160.00	1,149.12	39.33	421.42
3	Reserves & Surplus	1,056.73	(915.43)	528.14	(550.92)
4	Total Assets	1,218.43	1,006.86	720.28	193.53
5	Total Liabilities	1.70	773.19	152.81	323.02
6	Investments	_	_	_	_
7	Turnover (Total Income)	46.25	1,515.38	970.66	462.94
8	Profit/ (Loss) before taxation	44.09	(359.91)	93.74	(374.53)
9	Provision for taxation	11.52	_	11.03	_
10	Profit / (Loss) after taxation	32.57	(359.91)	82.71	(374.53)
11	Other comprehensive income before tax	_	24.45	39.15	5.58
12	Tax on other comprehensive income	_	_	_	_
13	Other comprehensive income	_	24.45	39.15	5.58
14	Proposed Dividend	Nil	Nil	Nil	Nil
15	% of shareholding	100%	100%	49%	100%

The Company does not have any associate company or joint venture.

For and on behalf of the Board of Directors of **Entertainment Network (India) Limited** 

Vineet Jain

Chairman [DIN: 00003962] Place : Delhi

Dated: May 4, 2023

Yatish Mehrishi

Manager and Chief Executive Officer

Place : Mumbai Dated : May 4, 2023 N. Subramanian

Executive Director and Group CFO

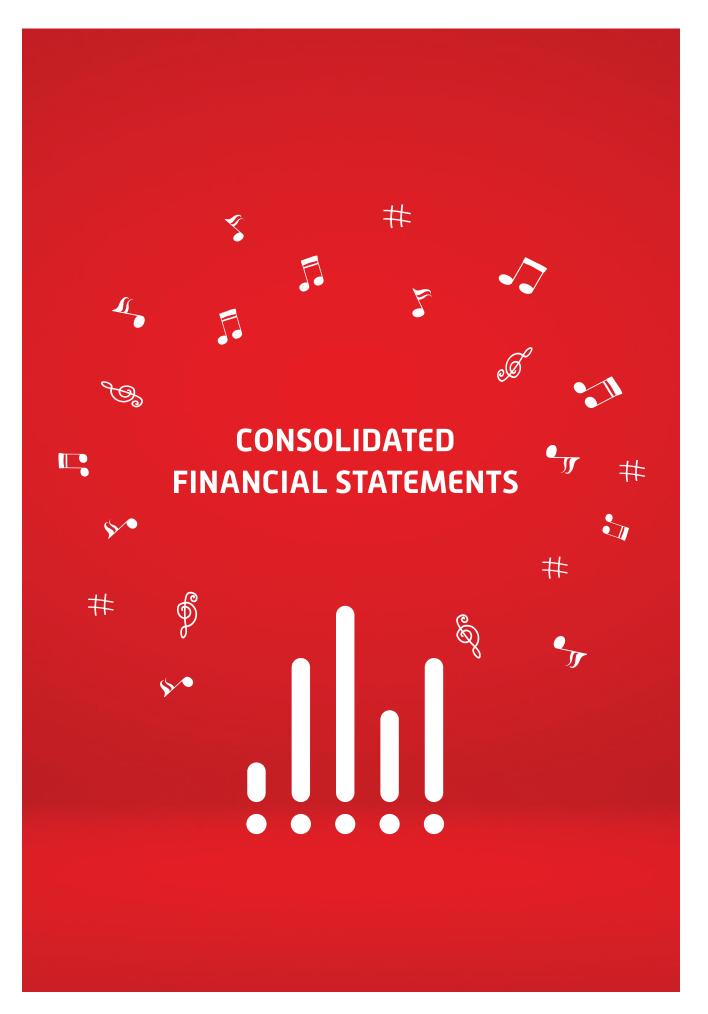
[DIN: 03083775]

**Mehul Shah** 

EVP Compliance and Company Secretary

[Membership No. FCS: 5839]









To the Members of Entertainment Network (India) Limited

Report on the Audit of the Consolidated Financial Statements

#### **Opinion**

- 1. We have audited the accompanying consolidated financial statements of **Entertainment Network (India) Limited** ('the Holding Company') and its subsidiaries (the Holding Company and its subsidiaries together referred to as 'the Group'), as listed in Annexure I, which comprise the Consolidated Balance Sheet as at **31 March 2023**, the Consolidated Statement of Profit and Loss (including Other Comprehensive Income), the Consolidated Cash Flow Statement and the Consolidated Statement of Changes in Equity for the year then ended, and notes to the consolidated financial statements, including a summary of the significant accounting policies and other explanatory information.
- 2. In our opinion and to the best of our information and according to the explanations given to us and based on the consideration of the reports of the other auditors on separate financial statements and on the other financial information of the subsidiaries, the aforesaid consolidated financial statements give the information required by the Companies Act, 2013 ('the Act') in the manner so required and give a true and fair view in conformity with the Indian Accounting Standards ('Ind AS') specified under Section 133 of the Act, read with the Companies (Indian Accounting Standards) Rules, 2015, and other accounting principles generally accepted in India of the consolidated state of affairs of the Group as at 31 March 2023, and their consolidated loss including other comprehensive income, consolidated cash flows and the consolidated changes in equity for the year ended on that date.

#### **Basis for Opinion**

3. We conducted our audit in accordance with the Standards on Auditing specified under section 143(10) of the Act. Our responsibilities under those standards are further described in the Auditor's Responsibilities for the Audit of the Consolidated Financial Statements section of our report. We are independent of the Group, in accordance with the Code of Ethics issued by the Institute of Chartered Accountants of India ('ICAI') together with the ethical requirements that are relevant to our audit of the consolidated financial statements under the provisions of the Act and the rules thereunder, and we have fulfilled our other ethical responsibilities in accordance with these requirements and the Code of Ethics. We believe that the audit evidence we have obtained together with the audit evidence obtained by the other auditors in terms of their reports referred to in paragraph 15 of the Other Matters section below, is sufficient and appropriate to provide a basis for our opinion.

#### **Key Audit Matters**

- 4. Key audit matters are those matters that, in our professional judgment, were of most significance in our audit of the consolidated financial statements of the current period. These matters were addressed in the context of our audit of the consolidated financial statements as a whole, and in forming our opinion thereon, and we do not provide a separate opinion on these matters.
- 5. We have determined the matters described below to be the key audit matters to be communicated in our report.

#### **Key audit matters**

**Impairment Assessment of Property, plant and** Our audit pro **equipment, Right-to-use of assets and Intangible assets** the following:

Impairment Assessment of Property, plant and equipment, Right-to-use of assets and Intangible assets

The Group has non-financial assets in the form of Property, Plant and Equipment, Right-to-use of assets and Intangible assets ('specified non- financial assets') which are carried at cost less accumulated depreciation/amortization and impairment (if any) amounting to ₹ 5,272.31 lakhs, ₹ 14,016.08 lakhs and ₹ 35,195.44 lakhs respectively as at 31 March 2023.

#### How our audit addressed the key audit matter

**plant** and Our audit procedures included, but were not limited to, **gible assets** the following:

- Obtained an understanding of and evaluated the process and controls designed and implemented by the management to assess the potential impairment of non-financial assets. Further, tested the operating effectiveness of such controls during the year.
- Evaluated the Group accounting policy in respect of impairment assessment, and the methods and models used to determine the recoverable amounts of property, plant and equipment, right-to-use of assets and intangible assets, in accordance with the requirements of Ind AS 36.



#### **Key audit matters**

As at 31 March 2023, in view of recent business losses which was determined to be an impairment indicator under the requirements of Ind AS 36, Impairment of Assets ('Ind AS 36'), the Group has performed an impairment assessment of all the specified non-financial assets using discounted cash flow method to assess the value-in-use of such assets, which requires judgement in respect of certain key inputs such as future cash flows, determining an appropriate discount rate, etc.

Based on the aforesaid assessment the Group has not recorded further impairment charge against the non-financial assets during the year ended 31 March 2023 including for the assets related to 'Mirchi Love' and 'Kool FM', as the recoverable amount is higher than the carrying value.

We considered impairment assessment of property, plant and equipment, right-to-use of assets and intangible assets as a key audit matter in the current year audit because of the significant judgement and management estimates involved around impairment assessment.

# Recognition of revenue and related contract costs for branded and managed solutions business

The Group earns revenue from providing branded and managed solutions business that involves providing various services which includes managing and organising Concerts, Award shows, on air properties, brand licensing, multimedia and digital services and managing intellectual properties and activities or events of clients. Revenue from these contracts is recognized over a period of time in accordance with the requirements of Ind AS 115, Revenue from Contracts with Customers ('Ind AS 115').

Refer Note 26 A II for the revenue recorded for the year pertaining to aforesaid business and Note 2(ii) for the related accounting policy adopted by the management in this respect.

These services involve multiple performance obligations and transaction price is allocated to such identified separate performance obligations as per standalone selling prices determined by the management for such performance obligations.

#### How our audit addressed the key audit matter

- Reviewed the process of determination of the level at which the impairment assessment was performed by the Group and assessed that the same is in line with the requirements of Ind AS 36 considering the nature of the Group operations.
- Involved our internal valuation experts and reviewed the appropriateness of the key valuation assumptions including the discount rates used within the discounted cash flow model.
- Evaluated the reasonableness of the key inputs and assumptions such as growth rates, etc. used by the management in cash flow projections basis our understanding of the business and by comparing it with readily available market information and underlying macro-economic factors.
- Performed sensitivity analysis on the assumptions used in projections to ensure significant headroom.
- Compared the carrying value of the net assets with the estimated discounted future cash flows determined by the management and ensured arithmetical accuracy of management impairment assessment workings as above.

Evaluated the adequacy of the disclosures made in the consolidated financial statements, in respect of impairment assessment of specified non-financial assets as required by applicable financial reporting framework.

Our audit procedures included, but were not limited to, the following:

- Obtained Group's accounting policies pertaining to revenue recognition and assessed compliance with the requirements of Ind AS 115.
- Obtained an understanding of the management's process and evaluated the design and tested the operating effectiveness of controls around revenue recognition from branded and managed solutions business including for identification of performance obligations and allocation of transaction price towards such performance obligations.
- On a sample basis, read the contracts and inspected other supporting documents/evidence to evaluate appropriateness of management's evaluation of identification of contractual obligations/ deliverables to the customers, determination of progress of completion of these deliverables and recording of related revenues and costs incurred along with the estimation of balance performance obligations and related revenues and costs to complete the remaining contractual obligations, pertaining to such contracts.



#### **Key audit matters**

Further, given the nature of these contracts, revenue recognition involves estimation to determine the extent of performance obligations satisfied and the proportion of contract costs incurred to date and costs that are to be recognized as 'contract assets' under the requirements of Ind AS 115, which involves significant management judgments.

Given the significant estimation involved for branded and solutions business, we have identified this as a key audit matter

#### Recoverability assessment of deferred tax assets

As detailed in note 10A to the consolidated financial statements, the Group has deferred tax assets ('DTA') (net) amounting to ₹ 3,650.64 lakhs outstanding as at 31 March 2023 which includes ₹ 5,540.25 lakhs of DTA recognised on Minimum Alternate Tax ('MAT') credit and ₹ 2,086.46 lakhs DTA recognised on brought forward business losses.

Refer Note 2(xv) for the related accounting policy adopted by the Group on deferred tax.

The Group's ability to utilise the deferred tax assets is assessed by the management at the close of each reporting period and it depends upon the forecasts of future results that the Group expects to achieve within the period by which such MAT credit and brought forward business losses may be adjusted as governed by the provisions of the Income Tax Act, 1961.

As per the management's assessment, the financial projections show a significant increase in profitability over the coming years, which will result in increase in income tax liability against which the available MAT credit and brought forward business losses can be utilised as mentioned above

Such financial projections about the growth in business operations and activities involves significant management judgement and estimates.

We have identified recoverability assessment of deferred tax assets based on expected utilisation of MAT credit and brought forward business losses, as a key audit matter in the current year audit considering the materiality of the amounts and significant judgment involved in estimation of future taxable profits and the probability of utilising the MAT credit and tax losses.

#### How our audit addressed the key audit matter

 Evaluated the adequacy for disclosure made by the management in the accompanying consolidated financial statements in respect of revenue recognition from the specified business in accordance with the requirements of applicable financial reporting framework.

Our audit procedures included, but were not limited to, the following:

- Obtained understanding and evaluation of the process and controls designed and implemented by the management over recognition and recoverability assessment of DTA based on the evaluation of Group's ability to generate sufficient taxable profits in foreseeable future allowing the use of deferred tax assets on MAT credit and Business losses within the time prescribed by income tax laws. Further, tested the operating effectiveness of such controls.
- Obtained the financial projections prepared by the management and verified the cash flow forecasts used in the recoverability assessment of DTA to the approved business plans.
- Reviewed the historical accuracy of the cash flow projections prepared by the management in prior periods. Obtained understanding from the management about the predicted business growth and viability of achieving those projections.
- Evaluated management's assessment of time period available for adjustment of such deferred tax assets on MAT credit and Business losses as per provisions of the Income Tax Act, 1961 and appropriateness of the accounting treatment with respect to the recognition of deferred tax assets on MAT credit and business losses as per the requirements of Ind AS 12, Income
- Assessed the adequacy of the disclosures made in the consolidated financial statements in respect of aforesaid DTA balances in accordance with the requirements of applicable financial reporting framework.



#### **Key audit matters**

#### Expected credit losses ('ECL') on trade receivables

The Group assesses impairment provision for doubtful receivables, based on Expected Credit Loss (ECL) model, as per Ind AS 109, Financial Instruments to state the entity's trade receivables to their carrying amount, which approximates their fair value. Management evaluates and calculates the expected credit losses using a provision matrix based on historical credit loss experience, specific reviews of customer accounts, experience with such customers, current economic and business conditions and industry assessment. In calculating expected credit loss, the Group has considered related credit information for its customers to estimate the probability of default in future. The Group has trade receivables (net of provision) of ₹ 13,265.07 lakhs and provision of ₹ 3,006.76 lakhs as on balance sheet date.

The appropriateness of the provision for expected credit loss is subjective due to the high degree of judgment applied by management in determining the provisioning matrix. Due to the significance of trade receivables and the related estimation uncertainty this is considered as a key audit matter in the current year.

#### How our audit addressed the key audit matter

Our audit procedures included, but were not limited to, the following:

- Obtained understanding of management's process over credit origination, credit monitoring and credit remediation by evaluating the Group's impairment policy and methodology;
- Evaluated management's continuous assessment of the assumptions used in the impairment provision matrix. These considerations include whether there are regular receipts from the customers, the Group's past collection history as well as an assessment of the customers' credit ability to make payments.
- Obtained the ageing analysis of trade receivables and tested on a sample basis, the ageing of trade receivables at year end and discussed with management the reasons of any long outstanding amounts where no provisions were recorded and also evaluated management's assumptions used in determining the impairment provision, through detailed analyses of ageing of receivables, assessment of material overdue individual trade receivables and past trends of bad debts charged to the statement of profit and loss.
- Verified mathematical accuracy of provision computation based on model considered by the management.
- Assessed the adequacy for disclosure made by the management in the accompanying consolidated financial statements in respect of ECL in accordance with the requirements of applicable financial reporting framework.

#### Information other than the Consolidated Financial Statements and Auditor's Report thereon

6. The Holding Company's Board of Directors are responsible for the other information. The other information comprises the information included in the Annual Report, but does not include the consolidated financial statements and our auditor's report thereon. The Annual Report is expected to be made available to us after the date of this auditor's report.

Our opinion on the consolidated financial statements does not cover the other information and we do not express any form of assurance conclusion thereon.

In connection with our audit of the consolidated financial statements, our responsibility is to read the other information identified above when it becomes available and, in doing so, consider whether the other information is materially inconsistent with the consolidated financial statements or our knowledge obtained in the audit or otherwise appears to be materially misstated.

When we read the Annual Report, if we conclude that there is a material misstatement therein, we are required to communicate the matter to those charged with governance.



#### Responsibilities of Management and Those Charged with Governance for the Consolidated Financial Statements

- The accompanying consolidated financial statements have been approved by the Holding Company's Board of Directors. The Holding Company's Board of Directors are responsible for the matters stated in section 134(5) of the Act with respect to the preparation and presentation of these consolidated financial statements that give a true and fair view of the consolidated financial position, consolidated financial performance including other comprehensive income, consolidated changes in equity and consolidated cash flows of the Group in accordance with the Ind AS specified under section 133 of the Act read with the Companies (Indian Accounting Standards) Rules, 2015, and other accounting principles generally accepted in India. The Holding Company's Board of Directors are also responsible for ensuring accuracy of records including financial information considered necessary for the preparation of consolidated Ind AS financial statements. Further, in terms of the provisions of the Act the respective Board of Directors of the companies included in the Group, covered under the Act are responsible for maintenance of adequate accounting records in accordance with the provisions of the Act for safeguarding the assets of the Group and for preventing and detecting frauds and other irregularities; selection and application of appropriate accounting policies; making judgments and estimates that are reasonable and prudent; and design, implementation and maintenance of adequate internal financial controls, that were operating effectively for ensuring the accuracy and completeness of the accounting records, relevant to the preparation and presentation of the financial statements that give a true and fair view and are free from material misstatement, whether due to fraud or error. These financial statements have been used for the purpose of preparation of the consolidated financial statements by the Board of Directors of the Holding Company, as aforesaid.
- 8. In preparing the consolidated financial statements, the respective Board of Directors of the companies included in the Group are responsible for assessing the ability of the Group to continue as a going concern, disclosing, as applicable, matters related to going concern and using the going concern basis of accounting unless the Board of Directors either intend to liquidate the Group or to cease operations, or has no realistic alternative but to do so.
- 9. Those respective Board of Directors are also responsible for overseeing the financial reporting process of the companies included in the Group.

#### Auditor's Responsibilities for the Audit of the Consolidated Financial Statements

- 10. Our objectives are to obtain reasonable assurance about whether the consolidated financial statements as a whole are free from material misstatement, whether due to fraud or error, and to issue an auditor's report that includes our opinion. Reasonable assurance is a high level of assurance but is not a guarantee that an audit conducted in accordance with Standards on Auditing will always detect a material misstatement when it exists. Misstatements can arise from fraud or error and are considered material if, individually or in the aggregate, they could reasonably be expected to influence the economic decisions of users taken on the basis of these consolidated financial statements.
- 11. As part of an audit in accordance with Standards on Auditing specified under section 143(10) of the Act we exercise professional judgment and maintain professional skepticism throughout the audit. We also:
  - Identify and assess the risks of material misstatement of the consolidated financial statements, whether due to fraud or error, design and perform audit procedures responsive to those risks, and obtain audit evidence that is sufficient and appropriate to provide a basis for our opinion. The risk of not detecting a material misstatement resulting from fraud is higher than for one resulting from error, as fraud may involve collusion, forgery, intentional omissions, misrepresentations, or the override of internal control;
  - Obtain an understanding of internal control relevant to the audit in order to design audit procedures that are appropriate in the circumstances. Under section 143(3)(i) of the Act we are also responsible for expressing our opinion on whether the Holding Company has adequate internal financial controls with reference to financial statements in place and the operating effectiveness of such controls;
  - Evaluate the appropriateness of accounting policies used and the reasonableness of accounting estimates and related disclosures made by management;



- Conclude on the appropriateness of management's use of the going concern basis of accounting and, based on the audit evidence obtained, whether a material uncertainty exists related to events or conditions that may cast significant doubt on the ability of the Group to continue as a going concern. If we conclude that a material uncertainty exists, we are required to draw attention in our auditor's report to the related disclosures in the consolidated financial statements or, if such disclosures are inadequate, to modify our opinion. Our conclusions are based on the audit evidence obtained up to the date of our auditor's report. However, future events or conditions may cause the Group to cease to continue as a going concern;
- Evaluate the overall presentation, structure and content of the consolidated financial statements, including the disclosures, and whether the consolidated financial statements represent the underlying transactions and events in a manner that achieves fair presentation; and
- Obtain sufficient appropriate audit evidence regarding the financial statements of the entities or business activities within the Group, to express an opinion on the consolidated financial statements. We are responsible for the direction, supervision and performance of the audit of financial statements of such entities included in the financial statements, of which we are the independent auditors. For the other entities included in the financial statements, which have been audited by the other auditors, such other auditors remain responsible for the direction, supervision and performance of the audits carried out by them. We remain solely responsible for our audit opinion.
- 12. We communicate with those charged with governance regarding, among other matters, the planned scope and timing of the audit and significant audit findings, including any significant deficiencies in internal control that we identify during our audit.
- 13. We also provide those charged with governance with a statement that we have complied with relevant ethical requirements regarding independence, and to communicate with them all relationships and other matters that may reasonably be thought to bear on our independence, and where applicable, related safeguards.
- 14. From the matters communicated with those charged with governance, we determine those matters that were of most significance in the audit of the consolidated financial statements of the current period and are therefore the key audit matters. We describe these matters in our auditor's report unless law or regulation precludes public disclosure about the matter or when, in extremely rare circumstances, we determine that a matter should not be communicated in our report because the adverse consequences of doing so would reasonably be expected to outweigh the public interest benefits of such communication.

#### Other Matter

15. We did not audit the financial statements of two subsidiaries, whose financial statements reflect total assets of ₹ 913.82 lakhs and net assets of ₹ 437.98 lakhs as at 31 March 2023, total revenues of ₹ 1,385.19 lakhs and net cash inflows amounting to ₹ 3.65 lakhs for the year ended on that date, as considered in the consolidated financial statements. These financial statements have been audited by other auditors whose report has been furnished to us by the management and our opinion on the consolidated financial statements, in so far as it relates to the amounts and disclosures included in respect of these subsidiaries, and our report in terms of sub-section (3) of section 143 of the Act in so far as it relates to the aforesaid subsidiaries, are based solely on the reports of the other auditors.

Further, the above two mentioned subsidiaries, are located outside India whose financial statements and other financial information have been prepared in accordance with accounting principles generally accepted in their respective countries and which have been audited by other auditors under generally accepted auditing standards applicable in their respective countries. The Holding Company's management has converted the financial statements of such subsidiaries located outside India from accounting principles generally accepted in their respective countries to accounting principles generally accepted in India. The other auditors have audited these conversion adjustments made by the Holding Company's management. Our opinion on the consolidated financial statements, in so far as it relates to the amounts and disclosures included in respect of such subsidiaries located outside India, is based on the report of other auditors and the conversion adjustments prepared by the management of the Holding Company and audited by the other auditors.



Our opinion above on the consolidated financial statements, and our report on other legal and regulatory requirements below, are not modified in respect of the above matters with respect to our reliance on the work done by and the reports of the other auditors.

#### **Report on Other Legal and Regulatory Requirements**

- 16. As required by section 197(16) of the Act based on our audit, we report that the Holding Company incorporated in India whose financial statements have been audited under the Act have paid remuneration to their respective directors during the year in accordance with the provisions of and limits laid down under section 197 read with Schedule V to the Act. Further, we report that one subsidiary company, incorporated in India whose financial statements have been audited under the Act has not paid or provided for any managerial remuneration during the year. Accordingly, reporting under section 197(16) of the Act is not applicable in respect of such subsidiary company.
- 17. As required by clause (xxi) of paragraph 3 of Companies (Auditor's Report) Order, 2020 ('the Order') issued by the Central Government of India in terms of section 143(11) of the Act based on the consideration of the Order reports issued by us, of companies included in the consolidated financial statements and covered under the Act we report that there are no qualifications or adverse remarks reported in the respective Order reports of such companies.
- 18. As required by section 143(3) of the Act, based on our audit and we report, to the extent applicable, that:
  - a) We have sought and obtained all the information and explanations which to the best of our knowledge and belief were necessary for the purpose of our audit of the aforesaid consolidated financial statements;
  - In our opinion, proper books of account as required by law relating to preparation of the aforesaid consolidated financial statements have been kept so far as it appears from our examination of those books and the reports of the other auditors;
  - c) The consolidated financial statements dealt with by this report are in agreement with the relevant books of account maintained for the purpose of preparation of the consolidated financial statements;
  - d) In our opinion, the aforesaid consolidated financial statements comply with Ind AS specified under section 133 of the Act read with the Companies (Indian Accounting Standards) Rules, 2015;
  - e) On the basis of the written representations received from the directors of the Holding Company and its subsidiary companies and taken on record by the Board of Directors of the Holding Company and its subsidiary companies, covered under the Act, none of the directors of the Group companies, are disqualified as on 31 March 2023 from being appointed as a director in terms of section 164(2) of the Act.
  - f) With respect to the adequacy of the internal financial controls with reference to financial statements of the Holding Company, and its subsidiary companies, covered under the Act, and the operating effectiveness of such controls, refer to our separate report in 'Annexure II' wherein we have expressed an unmodified opinion; and
  - g) With respect to the other matters to be included in the Auditor's Report in accordance with rule 11 of the Companies (Audit and Auditors) Rules, 2014 (as amended), in our opinion and to the best of our information and according to the explanations given to us:
    - i. The consolidated financial statements disclose the impact of pending litigations on the consolidated financial position of the Group as detailed in Note 42 to the consolidated financial statements;
    - ii. The Group did not have any long-term contracts including derivative contracts for which there were any material foreseeable losses as at 31 March 2023;
    - iii. There has been no delay in transferring amounts, required to be transferred, to the Investor Education and Protection Fund by the Holding Company during the year ended 31 March 2023. There were no amounts which were required to be transferred to the Investor Education and Protection Fund by its subsidiary companies covered under the act, during the year ended 31 March 2023;
    - iv. a. The respective managements of the Holding Company and its subsidiary companies, incorporated in India whose financial statements have been audited under the Act have represented to us that, to the best of their knowledge and belief as disclosed in note 49 to the consolidated financial statements, no funds have been advanced or loaned or invested (either from borrowed funds or securities premium or



# Independent Auditor's Report

any other sources or kind of funds) by the Holding Company or its subsidiary companies, to or in any person(s) or entity(ies), including foreign entities ('the intermediaries'), with the understanding, whether recorded in writing or otherwise, that the intermediary shall, whether, directly or indirectly lend or invest in other persons or entities identified in any manner whatsoever by or on behalf of the Holding Company, or any such subsidiary companies, ('the Ultimate Beneficiaries') or provide any guarantee, security or the like on behalf the Ultimate Beneficiaries;

- b. The respective managements of the Holding Company and its subsidiary companies, incorporated in India whose financial statements have been audited under the Act have represented to us that, to the best of their knowledge and belief, as disclosed in the note 49 to the accompanying consolidated financial statements, no funds have been received by the Holding Company or its subsidiary companies, or its from any person(s) or entity(ies), including foreign entities ('the Funding Parties'), with the understanding, whether recorded in writing or otherwise, that the Holding Company, or any such subsidiary companies, shall, whether directly or indirectly, lend or invest in other persons or entities identified in any manner whatsoever by or on behalf of the Funding Party ('Ultimate Beneficiaries') or provide any guarantee, security or the like on behalf of the Ultimate Beneficiaries; and
- c. Based on such audit procedures performed by us, as considered reasonable and appropriate in the circumstances, nothing has come to our notice that has caused us to believe that the management representations under sub-clauses (a) and (b) above contain any material misstatement.
- v. The final dividend paid by the Holding Company during the year ended 31 March 2023 in respect of such dividend declared for the previous year is in accordance with section 123 of the Act to the extent it applies to payment of dividend and as stated in note 36 to the accompanying consolidated financial statements, the Board of Directors of the Holding Company have proposed final dividend for the year ended 31 March 2023 which is subject to the approval of the members at the ensuing Annual General Meeting. The dividend declared is in accordance with section 123 of the Act to the extent it applies to declaration of dividend.
- vi. Proviso to Rule 3(1) of the Companies (Accounts) Rules, 2014 requires all companies which use accounting software for maintaining their books of account, to use such an accounting software which has a feature of audit trail, with effect from the financial year beginning on 1 April 2023 and accordingly, reporting under Rule 11(g) of Companies (Audit and Auditors) Rules, 2014 (as amended) is not applicable for the current financial year.

For Walker Chandiok & Co LLP

Chartered Accountants

ICAI Firm Registration Number: 001076N/N500013

**Gautam Wadhera** 

Partner

Membership Number: 508835 UDIN: 23508835BGXHXD6400

Place: Mumbai Date: 04 May 2023



# **Annexure**

### to the Independent Auditor's Report

### Annexure I

### List of entities included in the Consolidated Financial Statements

- 1. Entertainment Network (India) Limited (Holding Company)
- 2. Alternate Brand Solutions (India) Limited (Subsidiary Company)
- 3. Entertainment Network, Inc. (Subsidiary Company)
- 4. Entertainment Network, LLC. (Step-down subsidiary Company)
- 5. Global Entertainment Network Limited W.L.L. (Subsidiary Company)
- 6. Mirchi Bahrain W.L.L. (Subsidiary Company) (w.e.f. 14 April 2021)



## **Annexure**

### to the Independent Auditor's Report

Annexure II to the Independent Auditor's Report of even date to the members of Entertainment Network (India) Limited on the consolidated financial statements for the year ended 31 March 2023

# Independent Auditor's Report on the internal financial controls with reference to financial statements under Clause (i) of Sub-section 3 of Section 143 of the Companies Act, 2013 ('the Act')

In conjunction with our audit of the consolidated financial statements of Entertainment Network (India) Limited ('the Holding Company') and its subsidiaries (the Holding Company and its subsidiaries together referred to as 'the Group'), as at and for the year ended 31 March 2023, we have audited the internal financial controls with reference to financial statements of the Holding Company and its subsidiary companies which are companies covered under the Act, as at that date.

### Responsibilities of Management and Those Charged with Governance for Internal Financial Controls

2. The respective Board of Directors of the Holding Company and its subsidiary companies which are companies covered under the Act, are responsible for establishing and maintaining internal financial controls based on the internal financial controls with reference to financial statements criteria established by the Holding Company considering the essential components of internal control stated in the Guidance Note on Audit of Internal Financial Controls over Financial Reporting ('the Guidance Note') issued by the Institute of Chartered Accountants of India ('ICAI'). These responsibilities include the design, implementation and maintenance of adequate internal financial controls that were operating effectively for ensuring the orderly and efficient conduct of the Company's business, including adherence to the Company's policies, the safeguarding of its assets, the prevention and detection of frauds and errors, the accuracy and completeness of the accounting records, and the timely preparation of reliable financial information, as required under the Act.

# Auditor's Responsibility for the Audit of the Internal Financial Controls with Reference to Consolidated Financial Statements

- 3. Our responsibility is to express an opinion on the internal financial controls with reference to financial statements of the Holding Company and its subsidiary companies, as aforesaid, based on our audit. We conducted our audit in accordance with the Standards on Auditing issued by the ICAI prescribed under Section 143(10) of the Act, to the extent applicable to an audit of internal financial controls with reference to financial statements, and the Guidance Note issued by the ICAI. Those Standards and the Guidance Note require that we comply with ethical requirements and plan and perform the audit to obtain reasonable assurance about whether adequate internal financial controls with reference to financial statements were established and maintained and if such controls operated effectively in all material respects.
- 4. Our audit involves performing procedures to obtain audit evidence about the adequacy of the internal financial controls with reference to consolidated financial statements and their operating effectiveness. Our audit of internal financial controls with reference to consolidated financial statements includes obtaining an understanding of such internal financial controls, assessing the risk that a material weakness exists, and testing and evaluating the design and operating effectiveness of internal control based on the assessed risk. The procedures selected depend on the auditor's judgement, including the assessment of the risks of material misstatement of the consolidated financial statements, whether due to fraud or error.
- 5. We believe that the audit evidence we have obtained is sufficient and appropriate to provide a basis for our audit opinion on the internal financial controls with reference to financial statements of the Holding Company and its subsidiary companies as aforesaid.

### Meaning of Internal Financial Controls with Reference to Consolidated Financial Statements

6. A company's internal financial controls with reference to financial statements is a process designed to provide reasonable assurance regarding the reliability of financial reporting and the preparation of financial statements for external purposes in accordance with generally accepted accounting principles. A company's internal financial controls with reference to financial statements include those policies and procedures that (1) pertain to the maintenance of records that, in reasonable detail, accurately and fairly reflect the transactions and dispositions of the assets of the



## **Annexure**

### to the Independent Auditor's Report

company; (2) provide reasonable assurance that transactions are recorded as necessary to permit preparation of financial statements in accordance with generally accepted accounting principles, and that receipts and expenditures of the company are being made only in accordance with authorisations of management and directors of the company; and (3) provide reasonable assurance regarding prevention or timely detection of unauthorised acquisition, use, or disposition of the company's assets that could have a material effect on the financial statements.

### Inherent Limitations of Internal Financial Controls with Reference to Consolidated Financial Statements

7. Because of the inherent limitations of internal financial controls with reference to consolidated financial statements, including the possibility of collusion or improper management override of controls, material misstatements due to error or fraud may occur and not be detected. Also, projections of any evaluation of the internal financial controls with reference to consolidated financial statements to future periods are subject to the risk that the internal financial controls with reference to financial statements may become inadequate because of changes in conditions, or that the degree of compliance with the policies or procedures may deteriorate.

### **Opinion**

8. In our opinion, the Holding Company and its subsidiary companies, which are companies covered under the Act, have in all material respects, adequate internal financial controls with reference to financial statements and such controls were operating effectively as at 31 March 2023, based on the internal financial controls with reference to financial statements criteria established by the Holding Company considering the essential components of internal control stated in the Guidance Note issued by the ICAI.

### For Walker Chandiok & Co LLP

Chartered Accountants ICAI Firm Registration Number: 001076N/N500013

### **Gautam Wadhera**

Partner

Place: Mumbai Membership Number: 508835
Date: 04 May 2023 UDIN: 23508835BGXHXD6400



# CONSOLIDATED Balance Sheet

(₹ in lakhs)

Non-current assets   Non-current   Non-cur				(K in lakns)
ASSETS Non-current assets Properly, plant and equipment		Notes		As at
Non-current assets	ASSETS		March 31, 2023	March 31, 2022
Right-of-use-assets				
Right-of-use-assets		3	5.272.31	5.933.50
Capital work-in-progress   5   60.15   61.89   61.89   70.25   77   75.51.51.44   77.27.53   77.2				
Investment properties   6   59.45   217.94     Financial assets   7   55.195.44   39.727.95     Financial assets   7   55.195.44   39.727.95     Financial assets   7   55.195.44   39.727.95     Financial assets   9   2.295.63   2.203.91     Deferred tax assets (net)   108   3.650.64   3.179.01     Income tax assets (net)   108   3.650.64   3.179.01     Contain corner assets   11   591.97   5681.81     Contain corner assets   55.030.46   72.867.63     Current assets   57.000.46   72.867.63     Current assets   57.000.46   72.867.63     Investments   8   25.640.42   21.657.53     Investments   8   25.640.42   21.657.53     Investments   8   25.640.42   21.657.53     Investments   12   13.247.00   15.114.28     Cash and cash equivalents   13   2.015.21   1.199.99     Bank balances other than cash and cash equivalents   14   201.65   1.28     Cash and cash equivalents   15   3.244.2   260.66     Chter current assets   16   2.038.43   1.520.80     Chter current assets   16   2.038.43   1.520.80     Chter current assets   16   2.038.43   1.520.80     Chter current assets   48.451.3   37.752.74     Assets held for sale   46   193.54   1.0,620.37     Equity And Liabilitities   18   69.801.67   71.310.49     Equity share capital   17   4.767.04   4.767.04     Chter equity   74,568.71   76,107.55     Chter equity   74,568.71   76,107.55     Chter equity   74,568.71   76,107.07     Chter equity attributable to shareholders   74,568.71   76,107.07     Chter equity   74,681.47   76,107.07     Labilities   2   1.994.07   2.312.72     Total equity attributable of micro enterprises and small enterprises   2   2.000.80     Chter current liabilities   2   2.000.80     Chter			,	<u>.</u>
Other intangible assets         7         35,195,44         39,727,935           Financial assets         8         700,28         70,28         70,28         70,28         70,28         20,395,35         2,039,39         2,295,35         2,203,91         3,180,10         3,188,51         2,703,34         3,190,11         1,190,19         3,188,51         2,703,34         3,190,11         1,190,19         568,18         2,700,34         7,2867,63         3,201,51         1,211,42         2,206,63         3,201,51         1,211,42         2,206,63         3,201,51         1,211,42         2,206,63         3,201,51         1,211,42         2,206,63         3,201,51         1,201,51         1,201,51         1,201,51         1,201,51         1,201,51         1,201,51         1,201,51         1				
Financial assets	<u> </u>			
Investments			00,230.11	03,7 2,7.30
Other financial assets         9         2,295.63         2,203.91           Deferred tax assets (net)         10A         3,550.64         3,179.01           Income tax assets (net)         10B         3,188.51         2,780.73           Other non-current assets         11         591.97         568.18           Corrent assets         65,030.46         72,867.63           Current assets         65,030.46         22,867.63           Financial assets         65,030.46         22,665.73           Investments         8         25,640.42         21,665.73           Trade receivables         12         13,247.00         13,114.28           Cash and cash equivalents         13         2,015.21         1,189.99           Bank balances other than cash and cash equivalents         14         20.165         1.28           Other mancial assets         16         2,038.43         1,520.80           Other assets from a cash and cash equivalents         14         20.165         1.28           Other courrent assets         16         2,038.43         1,520.80           Other courrent assets         16         2,038.43         1,520.80           Equity State for sale         46         193.54		8	700.28	_
Deferred tax assets (net)         10A         3,650.64         5,179.01           Income tax assets (net)         10B         3,185.51         2,780.34           Other non-current assets         11         591.97         568.18           Total non-current assets         65,030.46         72,867.63           Current assets         65,030.46         72,867.63           Current assets         5         12         13,247.00         15,114.28           Investments         8         25,640.42         2,665.73           Trade receivables         12         13,247.00         15,114.28           Cash and cash equivalents         13         2,015.21         1,189.99           Bank balances other than cash and cash equivalents         14         20.65         1.28           Other financial assets         15         324.42         260.66           Other current assets         16         2,038.43         1,520.80           Other current assets         43,467.13         37,752.74           Total Carrent assets         16         18,038.13         110,620.37           Total Carrent Liabilities         108,691.13         110,620.37           Equity         17         4,767.04         4,767.04				2 203 91
Income tax assets (net)   108			·	
Other non-current assets         65,03.46         72,867.63           Current assets         65,03.04         72,867.63           Current assets         Financial assets           Investments         8         25,640.42         21,665.73           Trade receivables         12         13,247.00         13,114.28           Cash and cash equivalents         13         2,015.21         1,189.99           Bank balances other than cash and cash equivalents         14         201.65         1,28           Other financial assets         15         324.42         20.06           Other current assets         16         2,038.43         1,520.80           Total current assets         45,467.13         37,752.74           Assets held for sale         46         193.54         4           TOTAL ASSETS         108,691.13         110,620.37           Equity         1         4,767.04         4,767.04           Courrent assets         18         69,801.67         71,310.49           Equity share capital         17         4,760.04         4,767.04           Other equity         18         69,801.67         71,310.49           Total equity attributable to shareholders         74,568.71         76,077.53			·	
Total non-current assets         65,030.46         72,867.63           Current assets         Current assets         Financial assets           Investments         8         25,640.42         21,665.73           Trade receivables         12         13,247.00         15,114.28           Cash and cash equivalents         13         2.015.21         1.189.99           Bank balances other than cash and cash equivalents         14         2016.5         1.28           Other financial assets         16         2.038.43         1.520.80           Other current assets         16         2.038.43         1.520.80           Other current assets         46         193.54         —           Assets held for sale         46         193.54         —           TOTAL ASSETS         108.691.13         110,620.37           Equity Surprent Surp				
Current assets         Financial assets           Financial assets         8         25,640.42         21,665.73           Trade receivables         12         13,247.00         13,114.28           Cash and cash equivalents         13         2,015.21         1,189.99           Bank balances other than cash and cash equivalents         14         201.65         1.28           Other financial assets         15         324.42         260.66           Other current assets         16         2,038.45         1,520.80           Total Current assets         43,467.13         37,752.74           Assets held for sale         46         193.54         —           TOTAL ASSETS         108,691.13         110,620.37           Equity         7         4,767.04         4,767.04           Cuth asset pathal         17         4,767.04         4,767.04           Other equity         18         6,901.67         73,10.49           Total equity attributable to shareholders         74,568.71         76,077.53           Non-controlling interests         6.2.76         29,54           Total equity attributable to shareholders         74,61.47         76,107.07           Non-current liabilities         19         17,698.19 </td <td></td> <td></td> <td></td> <td></td>				
Financial assets			00,000.10	72,007.00
Investments				
Trade receivables		8	25 640 42	21 665 73
Cash and cash equivalents         13         2,015.21         1,189.99           Bank balances other than cash and cash equivalents         14         201.65         1.28           Other financial asets         15         324.42         260.66           Other current assets         16         2,038.43         1,520.80           Othal current assets         46         193.54         -2.752.74           Assets held for sale         46         193.54            TOTAL ASSETS         108.691.13         110,620.37           Equity         8         69.13         110,620.37           Equity share capital         17         4,767.04         4,767.04           Other equity         18         69.801.67         71,310.49           Total equity attributable to shareholders         74,568.17         76,077.53           Non-controlling interests         6.27.6         29.54           Total equity attributable to shareholders         74,631.47         76,107.07           Labilities         19         17,698.19         21,222.54           Non-current liabilities         19         17,698.19         21,222.54           Provisions         20         80.59.2         860.91           Total non-current				· · · · · · · · · · · · · · · · · · ·
Bank balances other than cash and cash equivalents   14   20165   1.28			·	
Other financial assets         15         324.42         260.66           Other current assets         16         2,038.43         1,520.80           Otatal current assets         43,467.13         37,752.74           Assets held for sale         46         193.54            TOTAL ASSETS         108,691.3         110,620.37           EQUITY AND LIABILITIES         108,691.3         110,620.37           Equity share capital         17         4,767.04         4,767.04           Cherry clipty         18         69,801.67         71,310.49           Total equity attributable to shareholders         74,568.71         76,077.53           Non-controlling interests         62,76         29.54           Total equity         74,631.47         76,107.07           Liabilities         74,631.47         76,077.53           Non-current liabilities         9         17,698.19         21,222.54           Provisions         20         803.92         860.91           Total non-current Liabilities         18,502.11         22,083.45           Current liabilities         21         1,954.07         2,312.72           Trade payables         22         67.12         41.82           (A)	<u>'</u>			1.28
Other current assets         16         2,038.43         1,520.80           Total current assets         43,467.13         37,752.74           Assets held for sale         46         193.54         —           TOTAL ASSETS         108,691.13         110,620.37           Equity AND LIABILITIES         Equity stream of the policy of the	•	15		260.66
Total current assets	Other current assets	16		
Assets held for sale       46       193.54       —         TOTAL ASSETS       108.691.13       110,620.37         EQUITY AND LIABILITIES       108.691.13       110,620.37         Equity       17       4,767.04       4,767.04         Cher equity       18       69.801.67       71,310.49         Total equity attributable to shareholders       74,568.71       76,077.33         Non-controlling interests       62.76       29.54         Total equity       74,631.47       76,107.07         Labilities       74,631.47       76,107.07         Isabilities       9       17,698.19       21,222.54         Provisions       20       803.92       860.91         Total non-current Liabilities       19       1,698.19       21,222.54         Provisions       20       803.92       860.91         Total non-current Liabilities       21       1,954.07       2,312.72         Financial liabilities       21       1,954.07       2,312.72         Trade payables       22       67.12       41.82         (A) total outstanding dues of micro enterprises and small enterprises       67.12       41.82         (B) total outstanding dues of creditors other than micro enterprises and small enterprise	Total current assets			
EQUITY AND LIABILITIES           Equity         Fequity share capital         17         4,767.04         4,767.04         4,767.04         0,760.04         0,760.04         0,760.04         0,760.04         0,760.04         0,760.04         0,760.07         0,730.04         0,760.07         0,730.04         0,760.07         0,750.07         <	Assets held for sale	46		
Equity         Equity share capital         17         4,767.04         4,767.04           Other equity         18         69,801.67         71,310.49           Total equity attributable to shareholders         74,568.71         76,077.53           Non-controlling interests         62.76         29.54           Total equity         74,631.47         76,107.07           Liabilities         74,631.47         76,107.07           Non-current liabilities         8         8           Financial liabilities         19         17,698.19         21,222.54           Provisions         20         80.39.2         860.91           Total non-current Liabilities         18,502.11         22,083.45           Current liabilities         21         1,954.07         2,312.72           Trade payables         21         1,954.07         2,312.72           (A) total outstanding dues of micro enterprises and small enterprises         67.12         41.82           (B) total outstanding dues of creditors other than micro enterprises and small enterprises         7,866.25         7,424.70           (B) total financial liabilities         23         2,815.92         605.09           Other financial liabilities         24         1,818.81         1,611.59	TOTAL ASSETS		108,691.13	110,620.37
Equity share capital         17         4,767.04         4,767.04           Other equity         18         69,801.67         71,310.49           Total equity attributable to shareholders         74,568.71         76,077.53           Non-controlling interests         62.76         29.54           Total equity         74,631.47         76,107.07           Liabilities         Non-current liabilities         Financial liabilities           Lease liabilities         19         17,698.19         21,222.54           Provisions         20         803.92         860.91           Total non-current Liabilities         18,502.11         22,083.45           Current liabilities         21         1,954.07         2,312.72           Trade payables         22         2         41.82           (A) total outstanding dues of micro enterprises and small enterprises         67.12         41.82           (B) total outstanding dues of creditors other than micro enterprises and small enterprises         67.12         41.82           Other financial liabilities         23         2,815.92         605.09           Other current liabilities         24         1,818.81         1,611.59           Provisions         25         715.12         433.93<	EQUITY AND LIABILITIES			
Other equity         18         69,801.67         71,310.49           Total equity attributable to shareholders         74,568.71         76,077.53           Non-controlling interests         62.76         29,54           Total equity         74,631.47         76,107.07           Labilities         74,631.47         76,107.07           Lease liabilities         9         17,698.19         21,222.54           Provisions         20         803.92         860.91           Total non-current Liabilities         18,502.11         22,083.45           Current liabilities         21         1,954.07         2,312.72           Trade payables         21         1,954.07         2,312.72           (A) total outstanding dues of micro enterprises and small enterprises         67.12         41.82           (B) total outstanding dues of creditors other than micro enterprises and small enterprises         67.12         41.82           (B) total outstanding dues of creditors other than micro enterprises and small enterprises         67.12         41.82           (B) total outstanding dues of creditors other than micro enterprises and small enterprises         67.12         41.82           (B) total outstanding dues of reditors other than micro enterprises and small enterprises         67.12         41.82	Equity			
Other equity         18         69,801.67         71,310.49           Total equity attributable to shareholders         74,568.71         76,077.53           Non-controlling interests         62.76         29.54           Total equity         74,631.47         76,107.07           Liabilities         74,631.47         76,107.07           Non-current liabilities         8         8           Financial liabilities         19         17,698.19         21,222.54           Provisions         20         803.92         860.93         860.93           Total non-current Liabilities         18,502.11         22,083.45         22         22         22         23         28.50.21         23.12.72	Equity share capital	17	4,767.04	4,767.04
Total equity attributable to shareholders         74,568.71         76,077.53           Non-controlling interests         62.76         29.54           Total equity         74,631.47         76,107.07           Labilities         8         74,631.47         76,107.07           Iabilities         8         8         8         8         8         8         8         8         9         80.39.2         80.99.2         860.91         96.99.91         96.99.4 <td></td> <td>18</td> <td>·</td> <td>·</td>		18	·	·
Non-controlling interests   62.76   29.54				
Total equity         74,631.47         76,107.07           Liabilities         Concurrent liabilities         Concurrent liabilities         Concurrent liabilities         19         17,698.19         21,222.54         22,225.54         20         803.92         860.91         360.91	· · ·		<u> </u>	· .
Liabilities         Non-current liabilities       19       17,698.19       21,222.54         Provisions       20       803.92       860.91         Total non-current Liabilities       18,502.11       22,083.45         Current liabilities       21       1,954.07       2,312.72         Trade payables       22       2         (A) total outstanding dues of micro enterprises and small enterprises       67.12       41.82         (B) total outstanding dues of creditors other than micro enterprises and small enterprises       7,866.25       7,424.70         Other financial liabilities       23       2,815.92       605.09         Other current liabilities       24       1,818.81       1,611.59         Provisions       25       715.12       433.93         Total current liabilities       15,237.29       12,429.85         Liabilities associated towards assets held for sale       46       320.26       -         TOTAL EQUITY AND LIABILITIES       108,691.13       110,620.37         Significant accounting policies and other explanatory information       1-53				
Non-current liabilities         Interview of the provision of th			7 1,7002117	7 0,207.07
Financial liabilities				
Lease liabilities       19       17,698.19       21,222.54         Provisions       20       803.92       860.91         Total non-current Liabilities       18,502.11       22,083.45         Current liabilities       21       1,954.07       2,312.72         Financial liabilities       21       1,954.07       2,312.72         Trade payables       22       41.82         (A) total outstanding dues of micro enterprises and small enterprises       67.12       41.82         (B) total outstanding dues of creditors other than micro enterprises and small enterprises       7,866.25       7,424.70         Other financial liabilities       23       2,815.92       605.09         Other current liabilities       24       1,818.81       1,611.59         Provisions       25       715.12       433.93         Total current liabilities       15,237.29       12,429.85         Liabilities associated towards assets held for sale       46       320.26       -         TOTAL EQUITY AND LIABILITIES       10,620.37         Significant accounting policies and other explanatory information       1-53				
Provisions         20         803.92         860.91           Total non-current Liabilities         18,502.11         22,083.45           Current liabilities         5         1,954.07         2,312.72           Financial liabilities         21         1,954.07         2,312.72           Trade payables         22         41.82           (A) total outstanding dues of micro enterprises and small enterprises         67.12         41.82           (B) total outstanding dues of creditors other than micro enterprises and small enterprises         7,866.25         7,424.70           Other financial liabilities         23         2,815.92         605.09           Other current liabilities         24         1,818.81         1,611.59           Provisions         25         715.12         433.93           Total current liabilities         15,237.29         12,429.85           Liabilities associated towards assets held for sale         46         320.26         -           TOTAL EQUITY AND LIABILITIES         108,691.13         110,620.37           Significant accounting policies and other explanatory information         1-53		19	17.698.19	21,222.54
Total non-current Liabilities  Current liabilities  Financial liabilities  Lease liabilities  Lease liabilities  (A) total outstanding dues of micro enterprises and small enterprises  (B) total outstanding dues of creditors other than micro enterprises and small enterprises  Other financial liabilities  23 2,815.92 605.09  Other current liabilities  24 1,818.81 1,611.59  Provisions  Total current liabilities  25 715.12 433.93  Total current liabilities  15,237.29 12,429.85  Liabilities associated towards assets held for sale  TOTAL EQUITY AND LIABILITIES  Significant accounting policies and other explanatory information  1-53	Provisions			·
Current liabilities Financial liabilities Lease liabilities  Lease liabilities  21 1,954.07 2,312.72  Trade payables 22 67.12 41.82  (A) total outstanding dues of micro enterprises and small enterprises (B) total outstanding dues of creditors other than micro enterprises and small enterprises  Other financial liabilities 23 2,815.92 605.09  Other current liabilities 24 1,818.81 1,611.59  Provisions 25 715.12 433.93  Total current liabilities 26 320.26  Total current liabilities 27 707AL EQUITY AND LIABILITIES 28 108,691.13 110,620.37				
Lease liabilities       21       1,954.07       2,312.72         Trade payables       22				
Lease liabilities       21       1,954.07       2,312.72         Trade payables       22	Financial liabilities			
(A) total outstanding dues of micro enterprises and small enterprises  (B) total outstanding dues of creditors other than micro enterprises and small enterprises  Other financial liabilities  Other current liabilities  Provisions  Total current liabilities  Liabilities associated towards assets held for sale  TOTAL EQUITY AND LIABILITIES  Significant accounting policies and other explanatory information  67.12 41.82 41.82 605.09 7,424.70 22 43.818.81 1,611.59 24 1,818.81 1,611.59 25 715.12 433.93 15,237.29 12,429.85 15,237.29 12,429.85 108,691.13 110,620.37		21	1,954.07	2,312.72
(A) total outstanding dues of micro enterprises and small enterprises  (B) total outstanding dues of creditors other than micro enterprises and small enterprises  Other financial liabilities  Other current liabilities  Provisions  Total current liabilities  15,237.29  Liabilities associated towards assets held for sale  TOTAL EQUITY AND LIABILITIES  Significant accounting policies and other explanatory information  67.12 41.82 41.82 41.82 57,866.25 7,424.70 605.09 7,424.70 24 41.818.81 41,611.59 25 715.12 433.93 433.93 75000000000000000000000000000000000000	Trade payables	22		
(B) total outstanding dues of creditors other than micro enterprises and small enterprises  Other financial liabilities  Other current liabilities  23 2,815.92 605.09  Other current liabilities  24 1,818.81 1,611.59  Provisions  25 715.12 433.93  Total current liabilities  15,237.29 12,429.85  Liabilities associated towards assets held for sale  TOTAL EQUITY AND LIABILITIES  Significant accounting policies and other explanatory information  7,866.25  7,424.70  105.09			67.12	41.82
Other financial liabilities         23         2,815.92         605.09           Other current liabilities         24         1,818.81         1,611.59           Provisions         25         715.12         433.93           Total current liabilities         15,237.29         12,429.85           Liabilities associated towards assets held for sale         46         320.26            TOTAL EQUITY AND LIABILITIES         108,691.13         110,620.37           Significant accounting policies and other explanatory information         1-53				7,424.70
Other current liabilities         24         1,818.81         1,611.59           Provisions         25         715.12         433.93           Total current liabilities         15,237.29         12,429.85           Liabilities associated towards assets held for sale         46         320.26         -           TOTAL EQUITY AND LIABILITIES         108,691.13         110,620.37           Significant accounting policies and other explanatory information         1-53	enterprises			
Provisions         25         715.12         433.93           Total current liabilities         15,237.29         12,429.85           Liabilities associated towards assets held for sale         46         320.26         -           TOTAL EQUITY AND LIABILITIES         108,691.13         110,620.37           Significant accounting policies and other explanatory information         1-53	Other financial liabilities	23	2,815.92	605.09
Total current liabilities15,237.2912,429.85Liabilities associated towards assets held for sale46320.26-TOTAL EQUITY AND LIABILITIES108,691.13110,620.37Significant accounting policies and other explanatory information1-53	Other current liabilities	24	1,818.81	1,611.59
Liabilities associated towards assets held for sale46320.26-TOTAL EQUITY AND LIABILITIES108,691.13110,620.37Significant accounting policies and other explanatory information1-53	Provisions	25	715.12	433.93
TOTAL EQUITY AND LIABILITIES  Significant accounting policies and other explanatory information  1-53  108,691.13  110,620.37	Total current liabilities		15,237.29	12,429.85
Significant accounting policies and other explanatory information 1-53		46	320.26	
			108,691.13	110,620.37
The above Consolidated Balance Sheet should be read with the accompanying notes	Significant accounting policies and other explanatory information	1-53		
	The above Consolidated Balance Sheet should be read with the accompanying notes			

This is the Consolidated Balance Sheet referred to in our report of even date

For Walker Chandiok & Co LLP

Chartered Accountants ICAI Firm Registration No.: 001076N/N500013

**Gautam Wadhera** 

Partner Membership No. 508835 Place : Mumbai Dated : May 4, 2023 For and on behalf of the Board of Directors of **Entertainment Network (India) Limited** 

Vineet Jain

Chairman [DIN: 00003962] Place : Delhi Dated : May 4, 2023

### Yatish Mehrishi

Manager and Chief Executive Officer

Place : Mumbai Dated : May 4, 2023

### N. Subramanian

Executive Director and Group CFO [DIN: 03083775]

### Mehul Shah

EVP Compliance and Company Secretary [Membership No. FCS: 5839]



# **CONSOLIDATED** Statement of Profit & Loss

		Notes	For the year ended	For the year ended
			March 31, 2023	March 31, 2022
Α.	Continuing operations			
	Revenue from operations	26	43,997.22	31,902.77
	Other income	27	2,224.97	1,681.98
	Total Income		46,222.19	33,584.75
	Expenses			
	Employee benefits expense	28	15,526.75	11,016.26
	Finance costs	29	1,665.62	1,733.13
	Depreciation and amortisation expenses	30	8,504.78	8,654.91
	Operating and other expenses	31	21,382.09	16,368.02
	Total Expenses		47,079.24	37,772.32
	Loss before exceptional items and tax from continuing operations		(857.05)	(4,187.57)
	Exceptional items	46	(263.13)	_
	Loss before tax from continuing operations		(1,120.18)	(4,187.57)
	Tax expense:	32		
	Current tax		17.91	7.57
	Deferred tax		(468.01)	(884.80)
	Total tax expenses		(450.10)	(877.23)
	Net Loss for the year from continuing operations - I		(670.08)	(3,310.34)
B.	Discontinuing operations	46		
	Loss before tax from discontinuing operations		(382.15)	(310.69)
	Tax expense from discontinuing operations			
	Net Loss from discontinuing operations - II		(382.15)	(310.69)
	Loss for the year (I+II) - III		(1,052.23)	(3,621.03)
	Other Comprehensive Income (OCI)			
	In respect of continuing operations			
	Items that will not be reclassified to profit or loss			
	Remeasurement of post employment benefit obligations		(19.69)	(53.84)
	- Income tax relating to items that will not be reclassified to profit or loss		3.84	13.14
	Items that will be reclassified to profit or loss			
	Exchange differences on translation of foreign operations		63.59	9.14
	- Income tax relating to items that will be reclassified to profit or loss		_	_
	al other comprehensive income for the year, net of tax from continuing		47.74	(31.56)
	In respect of discontinuing operations			
	Items that will be reclassified to profit or loss			
	Exchange differences on translation of foreign operations		5.58	9.95
	<ul> <li>Income tax relating to items that will be reclassified to profit or loss</li> </ul>		_	
	Total other comprehensive income for the year, net of tax from discontinuing operations - V		5.58	9.95
Tot	al Comprehensive Income for the year (III + IV+ V) - VI		(998.91)	(3,642.64)



## **CONSOLIDATED** Statement of Profit & Loss

(₹ in lakhs)

	Notes	For the year ended March 31, 2023	For the year ended March 31, 2022
Loss for the year from continuing operations			
Attributable to:			
Owners of the Company		(693.50)	(3,319.52)
Non-controlling interests		23.42	9.18
		(670.08)	(3,310.34)
Other Comprehensive income for the year from continuing operations			
Attributable to:			
Owners of the Company		37.95	(31.89)
Non-controlling interests		9.79	0.33
		47.74	(31.56)
Loss for the year from discontinuing operations			
Attributable to:			
Owners of the Company		(382.15)	(310.69)
Non-controlling interests		_	_
		(382.15)	(310.69)
Other Comprehensive income for the year from discontinuing operations			
Attributable to:			
Owners of the Company		5.58	9.95
Non-controlling interests		_	
		5.58	9.95
Total loss for the year			
Attributable to:			
Owners of the Company		(1,075.65)	(3,630.21)
Non-controlling interests		23.42	9.18
		(1,052.23)	(3,621.03)
Total comprehensive income for the year			
Attributable to:			
Owners of the Company		(1,032.12)	(3,652.15)
Non-controlling interests		33.21	9.51
		(998.91)	(3,642.64)
Earnings per equity share [nominal value per share: ₹ 10 (March 31, 2022: ₹ 10)]	40		
Attributable to:			
A. From continuing operations			
- Basic		(1.41)	(6.94)
- Diluted		(1.41)	(6.94)
B. From discontinuing operations		(=: :=/	(5.5.7)
- Basic		(0.80)	(0.66)
- Diluted		(0.80)	(0.66)
C. From total operations		(3.30)	(3.00)
- Basic		(2.21)	(7.60)
- Diluted		(2.21)	(7.60)
Significant accounting policies and other explanatory information	1-53	(2.21)	(7.00)
The above Consolidated Statement of Profit and Loss should be read with the	1-33		

The above Consolidated Statemement of Profit and Loss should be read with the accompanying notes

This is the Consolidated Statement of Profit and Loss referred to in our report of even date

### For Walker Chandiok & Co LLP

Chartered Accountants

ICAI Firm Registration No.: 001076N/N500013

### **Gautam Wadhera**

Membership No. 508835 Place : Mumbai Dated: May 4, 2023

For and on behalf of the Board of Directors of **Entertainment Network (India) Limited** 

### Vineet Jain

Chairman [DIN: 00003962] Place : Delhi Dated : May 4, 2023

### Yatish Mehrishi

Manager and Chief Executive Officer

Place : Mumbai Dated : May 4, 2023

Executive Director and Group CFO

[DIN: 03083775]

### Mehul Shah

EVP Compliance and Company Secretary [Membership No. FCS: 5839]



4,767.04

# **CONSOLIDATED** Statement of Changes in Equity

### **Equity Share capital**

As at March 31, 2023 (₹ in lakhs)

Balance as at April 1, 2022	Changes in Equity Share Capital due to prior period errors	Restated balance as at April 1, 2022	Changes in equity share capital during year ended March 31, 2023	Balance as at March 31, 2023
4,767.04	-	_	_	4,767.04
As at March 31, 2022				
Balance as at April 1, 2021	Changes in Equity Share Capital due to prior period	Restated balance as at April 1, 2021	Changes in equity share capital during year ended	Balance as at Marc 31, 2022

### B. Other Equity

4,767.04

(₹ in lakhs) As at March 31, 2023

Particulars		Reserves and S	urplus		Non-	Total
	Securities premium	Foreign curreny translation reserve	Retained earnings	Legal Reserve	controlling interests	Other Equity
	Refer Note (a) below	Refer Note (b) below	Refer Note (c) below	Refer Note (d) below		
Balance as at April 1, 2022	18,850.70	12.27	52,443.61	3.92	29.54	71,340.04
Changes in accounting policy or prior period errors	-	-	_	_	_	_
Restated balance as at April 1, 2022	-	_	_	_	_	_
Total Comprehensive Income for the year ended March 31, 2023	-	59.38	(1,091.50)	_	33.22	(998.91)
Dividends	_	_	(476.70)	_	_	(476.70)
Transfer to Legal Reserve	_	_	(13.29)	13.29	_	_
Balance as at March 31, 2023	18,850.70	71.65	50,862.11	17.21	62.76	69,864.43

### As at March 31, 2022

Particulars	,	Reserves and S	urplus		Non-	Total
	Securities premium	Foreign curreny translation reserve	Retained earnings	Legal Reserve	controlling interests	Other Equity
	Refer Note (a) below	Refer Note (b) below	Refer Note (c) below	Refer Note (d) below		
Balance as at April 1, 2021	18,850.70	(6.49)	56,595.14	_	20.03	75,459.38
Changes in accounting policy or prior period errors	_	-	-	-	_	-
Restated balance as at April 1, 2021		_		_	_	_
Total Comprehensive Income for the year ended March 31, 2022	_	18.76	(3,670.91)	_	9.51	(3,642.64)
Dividends	_		(476.70)	_	_	(476.70)
Transfer to retained earnings	_	_	(3.92)	3.92	_	_
Balance as at March 31, 2022	18,850.70	12.27	52,443.61	3.92	29.54	71,340.04



# Statement of Changes in Equity

### Nature and purpose of reserves

### a) Securities premium

Securities premium is used to record the premium on issue of shares. The reserve will be utilised in accordance with the provisions of section 52 of the Companies Act, 2013.

### b) Foreign curreny translation reserve

Exchange differences arising on translation of the foreign operations are recognised in other comprehensive income as described in accounting policy and accumulated in a separate reserve within equity. The cumulative amount will be reclassified to profit or loss when the net investment is disposed-off.

### c) Retained earnings

Retained earnings are the profits of the Group earned till date, less any dividend paid to shareholders.

### d) Legal Reserve

In accordance with the provisions of Qatar Commercial Companies Law No. 11 of 2015, 10% of the net profit for the year is required to be transferred to the legal reserve until the balance in the reserve equals to 50% of the paid up capital. This reserve is not normally available for distribution except in circumstances specified in the said law.

This is the Consolidated Statement of Changes in Equity referred to in our report of even date

### For Walker Chandiok & Co LLP

Chartered Accountants ICAI Firm Registration No.: 001076N/N500013

Gautam Wadhera

Partner

Membership No. 508835

Place : Mumbai Dated : May 4, 2023 For and on behalf of the Board of Directors of **Entertainment Network (India) Limited** 

### Vineet Jain

Chairman [DIN: 00003962] Place: Delhi Dated: May 4, 2023

### Yatish Mehrishi

Manager and Chief Executive Officer

Place : Mumbai Dated : May 4, 2023

### N. Subramanian

Executive Director and Group CFO

[DIN: 03083775]

### **Mehul Shah**

EVP Compliance and Company Secretary

[Membership No. FCS: 5839]



# **CONSOLIDATED** Statement of Cash Flows

		For the year ended	(₹ in lakhs)  For the year ended
		March 31, 2023	March 31, 2022
١)	CASH FLOW FROM OPERATING ACTIVITIES:		
	Loss before exceptional items and taxation from continuing operations	(857.05)	(4,187.57)
	Loss before exceptional items and taxation from discontinuing operations	(382.15)	(310.69)
	Adjustments for :		
	Depreciation and amortisation expenses	8,983.33	9,093.31
	Interest income on fair valuation of deposits	(13.36)	(16.24)
	Finance Cost	1,748.75	1,824.15
	Provision no longer required written back	(179.18)	(146.47)
	Unclaimed credit written back	(29.56)	(7.55)
	Interest on corporate fixed deposit	(284.64)	(153.47)
	Rent waiver received and Gain on termination of lease- Ind AS 116	(399.59)	(390.58)
	Profit on fair value of investments	(715.09)	(570.89)
	Profit on sale of current investments	(245.29)	(132.70)
	Exchange gain	(4.76)	(10.39)
	Interest income on Income tax refund	(97.76)	(23.39)
	Loss/ (Gain) on sale of property, plant and equipment and investment properties	(5.41)	3.46
	Property, plant and equipment written off	7.91	146.46
	Income from Paycheck protection programme	_	(42.26)
	Interest income on others	(9.45)	_
	Provision/ (reversal) for doubtful debts (net)	23.39	(284.33)
	Bad debts written off	106.54	73.94
	Operating profit before working capital changes	7,646.63	4,864.79
	Adjustments for changes in working capital:		
	(Increase) in trade receivables	(275.95)	(1,486.08)
	(Increase) in other non current financial assets	(82.58)	(145.52)
	(Increase)/ Decrease in other bank balances	(200.37)	0.03
	Decrease in other current financial assets	23.42	86.13
	(Increase)/ Decrease in other non current assets	(8.37)	450.00
	(Increase) in other current assets	(521.88)	(112.56)
	Increase in other current financial liabilities	2,249.85	359.15
	Increase in trade payables	642.43	31.04
	Increase in other current liabilities	219.73	435.52
	Increase/ (Decrease) in short term provisions	(26.71)	114.28
	Cash generated from operations	9,666.20	4,596.78
	Taxes paid (net)	(408.16)	(551.96)
	Net cash generated from Operating Activities (A)	9,258.04	4,044.82



# CONSOLIDATED Statement of Cash Flows

(₹ in lakhs)

		For the year ended	For the year ended
		March 31, 2023	March 31, 2022
B)	CASH FLOW FROM INVESTING ACTIVITIES:		
	Purchase of property plant and equipments, including capital work in progress and capital advances	(834.11)	(859.42)
	Purchase of intangible assets, including capital work in progress and capital advances	-	(7.26)
	Investment in Spardha Learnings Private Limited	(700.28)	_
	Proceeds from sale of property plant and equipments	22.77	39.81
	Purchase of investment property	_	(4.45)
	Proceeds from sale of Investment property	166.45	_
	Interest received	304.69	126.61
	Investment in corporate fixed deposits	(9,260.00)	(3,000.00)
	Redemption of corporate fixed deposits	3,800.00	2,100.00
	Purchase of current investments	(48,233.69)	(35,897.21)
	Proceeds from sale of current investments	50,679.36	38,118.23
	Net cash generated from / (used in) Investing Activities (B)	(4,054.81)	616.31
C)	CASH FLOW FROM FINANCING ACTIVITIES:		
	Principal lease liability payment	(2,087.19)	(2,505.51)
	Interest paid on lease liabilities	(1,735.54)	(1,815.96)
	Proceeds from issue of share capital (Equity contribution by ENIL in Mirchi Bahrain W.L.L)	-	290.76
	Dividend paid	(476.70)	(476.70)
	Net cash used in Financing Activities (C)	(4,299.43)	(4,507.41)
	Net Increase in Cash and Cash Equivalents (A)+(B)+(C)	903.80	153.72
	Cash and Cash Equivalents as at the beginning of the year	1,189.99	1,046.09
	Effect of foreign exchange on cash and cash equivalents	75.66	(9.82)
	Cash and Cash Equivalents as at the end of the year	2,169.45	1,189.99
Cor	nponents of cash and cash equivalents:		
Dep	posits with banks with maturity of less than 3 months	250.00	
Bala	ances with banks in current accounts	1,919.45	1,189.99
		2,169.45	1,189.99

The Consolidated Statement of Cash Flow has been prepared under the indirect method as set out in Indian Accounting Standards (Ind AS) 7, 'Statement of Cash flows'.

For and on behalf of the Board of Directors of

**Entertainment Network (India) Limited** 

Significant accounting policies and other explanatory information

.

1-53

The above Consolidated Statement of Cash Flows should be read with the accompanying notes

This is the Cash flow statement referred to in our report of even date

### For Walker Chandiok & Co LLP

Chartered Accountants ICAI Firm Registration No.: 001076N/N500013

Gautam Wadhera

Partner Membership No. 508835 Place : Mumbai

Dated: May 4, 2023

Vineet Jain Chairman

[DIN: 00003962] Place : Delhi Dated : May 4, 2023

### Yatish Mehrishi

Manager and Chief Executive Officer

Place : Mumbai Dated : May 4, 2023

### N. Subramanian

Executive Director and Group CFO

[DIN: 03083775]

### Mehul Shah

EVP Compliance and Company Secretary [Membership No. FCS: 5839]



### 1. CORPORATE INFORMATION

Entertainment Network (India) Limited (the 'Company') is a public limited company domiciled in India and is listed on the Bombay Stock Exchange ('BSE') and the National Stock Exchange ('NSE'). The Company was incorporated on June 24, 1999 and has its registered office at 4<sup>th</sup> Floor, A-Wing, Matulya Centre, Senapati Bapat Marg, Lower Parel (West), Mumbai – 400 013, Maharashtra, India. The Company operates FM radio broadcasting stations in 63 Indian cities under the brand names 'Mirchi', 'Mirchi Love', and 'Kool FM'.

The Company's principal revenue stream is advertising. Advertising revenues are generated through the sale of airtime in the Company's FM radio broadcasting stations, activations, concerts and monetization of Company's digital and other media properties.

The Company has the following subsidiaries:

- Alternate Brand Solutions (India) Limited (ABSIL), a wholly owned subsidiary based in India. ABSIL was incorporated on October 31, 2007.
- b. Entertainment Network, Inc (EN, Inc) and a step-down subsidiary, Entertainment Network, LLC. (EN, LLC) based in the United States of America. EN, INC is a wholly owned subsidiary of the Company. EN, LLC is the wholly owned subsidiary of EN, Inc. EN, Inc. and EN, LLC were incorporated on January 9, 2019, in the State of Delaware in United States.
- c. Global Entertainment Network Limited W.L.L (GENL) (A company incorporated under the laws of the State of Qatar having its registered office in Doha, Qatar). On March 21, 2021, the Company acquired 49% equity of GENL. The remaining 51% of equity stake is owned by another Company (Marhaba FM). Basis the shareholding agreement executed by the Company with Marhaba FM, the Company has management and operational control over GENL and is entitled to 75% of the distributable profits. Since the Company has control over GENL, investment made in GENL is treated as an investment in subsidiary as per Ind AS 110- Consolidated Financial Statements.
- d. Mirchi Bahrain W.L.L (MBW) (A limited liability Company registered in the Kingdom of Bahrain). MBW was incorporated on November 26, 2020. MBW became a wholly owned subsidiary of the Company with effect from April 14, 2021.

The Company, ABSIL, EN, Inc, EN, LLC, GENL and MBW are collectively referred to as 'the Group'.

These consolidated financial statements were approved by the Company's Board of Directors on May 4, 2023.

### 2. SIGNIFICANT ACCOUNTING POLICIES

### i. Basis of preparation

### a. Statement of Compliance

These consolidated financial statements of the Group have been prepared in accordance with the Indian Accounting Standards (hereinafter referred to as the 'Ind AS') as notified by Ministry of Corporate Affairs pursuant to section 133 of the Companies Act, 2013 read with Rule 3 of the Companies (Indian Accounting Standards) Rules, 2015 and relevant amendments issued thereafter. The consolidated financial statements have been prepared on an accrual and going concern basis. The accounting policies are applied consistently to all the periods presented in the consolidated financial statements except where a newly issued accounting standard has been adopted or a revision to an existing accounting standard requires a consequent change in the accounting policy hitherto in use.

### b. Current versus non-current classification

All assets and liabilities have been classified as current or non-current as per the Group's normal operating cycle. An asset is treated as current when it is:

- a) Expected to be realised or intended to be sold or consumed in the normal operating cycle
- b) Held primarily for the purpose of trading
- c) Expected to be realised within twelve months after the reporting period, or
- d) Cash or cash equivalent unless restricted from being exchanged or used to settle a liability for at least twelve months after the reporting period

All other assets are classified as non-current.

A liability is current when:

- a) It is expected to be settled in the normal operating cycle
- b) It is held primarily for the purpose of trading
- c) It is due to be settled within twelve months after the reporting period, or
- d) There is no unconditional right to defer the settlement of the liability for at least twelve months after the reporting period



Deferred tax assets and liabilities are classified as non-current assets and liabilities.

Based on the nature of services and the time between acquisition of assets for processing and their realisation in cash and cash equivalents, the Group has ascertained its operating cycle as 12 months for the purpose of current or non-current classification of assets and liabilities. The consolidated financial statements have been prepared on a historical cost basis, except for certain financial assets and liabilities which are measured at fair value (refer note x below)

### c. Functional currency

The Functional Currency of the Group is the Indian Rupee  $(\mathfrak{F})$ . These consolidated financial statements are presented in Indian Rupees rounded off to lakhs.

### d. Critical estimates and / or judgements

The preparation of consolidated financial statements requires the use of accounting estimates, which will seldom equal the actual results. Management also needs to exercise judgement in applying the Group's accounting policies. This note provides an overview of the areas that involved more judgement or complexity, and of items which are more likely to be materially adjusted due to estimates and assumptions turning out to be different than those originally assessed. Detailed information about each of these estimates and judgements is included in relevant notes together with information about the basis of calculation for each affected line item in the consolidated financial statements.

The areas involving critical estimates or judgements are:

- a) Useful life of Property, plant and equipment, investment properties and intangible assets Refer Note 3, Note 6, Note 7, Note 2(vi) and Note 2(vii)
- b) Impairment of trade receivables Refer Note 12 and Note 2(x)(d)
- c) Recognition and recoverability of deferred tax assets Refer Note 10, Note 32 and Note 2(xv)
- d) Recognition of revenue from contracts with customers Refer Note 26 and Note 2(ii)
- e) Current tax expense and payable Refer Note 32, Note 42 (b) and Note 2(xv)
- f) Measurement of lease liabilities and Right-of-use asset Refer Note 4, Note 34 and Note 2(xii)
- g) Measurement defined benefit obligation Refer Note 37 and Note 2(xi)
- h) Provisions and contingencies, including Royalty Refer Note 42 (a) and Note 2(xviii)

Estimates and judgements are continuously evaluated. They are based on historical experience and other factors, including expectations of future events that may have a financial impact on the Group. The estimates and judgments made by the management are believed to be reasonable under the prevailing circumstances.

### ii. Revenue from operations

The core principle of Ind AS 115 - Revenue from Contracts with Customers is that an entity should recognise revenue to depict the transfer of promised goods or services to customers in an amount that reflects the consideration to which the entity expects to be entitled in exchange for those goods or services. Further the standard requires enhanced disclosures about the nature, amount, timing and uncertainty of revenue and cash flows arising from the entity's contract with customers

Revenue from contracts with customers is recognised when control of services is transferred to the customer at an amount that reflects the consideration to which the Group expects to be entitled in exchange for those services Revenue towards satisfaction of a performance obligation is measured at the amount of transaction price (net of variable consideration) allocated to that performance obligation. The transaction price of services rendered is net of variable consideration on account of discounts, volume rebate and any taxes or duties collected on behalf of the government which are levied on revenue such as Goods and Services tax (GST).

The Group provides radio advertising services and Media Solutions to the clients.

The Group classifies its media solutions as under:

- i. Branded Solutions: The Group provides various branded services which include Concerts, Award Shows, On-Air properties, Brand Licensing, Multimedia and Digital services.
- ii. Managed Solutions: The Group provides services to manage the intellectual properties, activities or events of

### Revenue from Radio Broadcasting and other services

- a. Revenue from radio broadcasting is recognised on an accrual basis on the airing of client's commercials at a point in time.
- b. Revenue from solutions business is recognised, in the period in which the performance obligations are satisfied.



### Contract balances

### Contract assets

A contract asset is the right to consideration in exchange for services transferred to the customer. Contract assets are recognised when there is excess of revenue earned over billings on contracts. Contract assets are classified as unbilled revenues (only act of invoicing is pending) when there is unconditional right to receive cash, and only passage of time is required, as per contractual terms.

### Trade receivables

A receivable represents the Groups's right to an amount of consideration that is unconditional (i.e., only the passage of time is required before payment of the consideration is due or payments are already due but yet to be realized).

### **Contract Liability**

A contract liability is the obligation to transfer services to a customer for which the Group has received consideration (or an amount of consideration is due) from the customer. Contract liabilities are recognised as revenue when the Group satisfies its performance obligation under the contract. Unearned and deferred revenue is recognised when there are billings in excess of revenues.

The Group disaggregates revenue from contracts with customers by the nature of services it provides to the customer.

The billing schedules agreed with customers include periodic performance based payments. Invoices are payable within contractually agreed credit period.

### Use of significant judgements in revenue recognition

- a. The Group's contracts with customers could include promises to transfer multiple services to a customer. The Group assesses the services promised in a contract and identifies distinct performance obligations in the contract. Identification of distinct performance obligation involves judgement to determine the deliverables and the ability of the customer to benefit independently from such deliverables.
- b. Judgement is also required to determine the transaction price for the contract. The transaction price could be either a fixed amount of customer consideration or variable consideration with elements such as volume rebates and discount. Any consideration payable to the customer is adjusted to the transaction price, unless it is a payment for a distinct product or service from the customer. The estimated amount of variable consideration is adjusted in the transaction price only to the extent that it is highly probable that a significant reversal in the amount of cumulative revenue recognised will not occur and is reassessed at the end of each reporting period. The Group allocates the elements of variable considerations to all the performance obligations of the contract unless there is observable evidence that they pertain to one or more distinct performance obligations.
- c. The Group uses judgement to determine an appropriate standalone selling price for a performance obligation. The Group allocates the transaction price to each performance obligation on the basis of the relative standalone selling price of each distinct product or service promised in the contract.
- d. The Group exercises judgement in determining whether the performance obligation is satisfied at a point in time or over a period of time. The Group considers indicators such as how customer consumes benefits as services are rendered or existence of enforceable right to payment for performance to date and alternate use of such service, transfer of significant risks and rewards to the customer, acceptance of delivery by the customer, etc.

### iii. Other Income

- a. Dividends, if any are recognised in statement of profit and loss only when:
  - a. the right to receive payment is established;
  - b. it is probable that the economic benefits associated with the dividend will flow to the Group; and
  - c. the amount of the dividend can be measured reliably.
- b. Interest income from financial assets is recognised using the effective interest rate method. The effective interest rate is the rate that discounts estimated future cash receipts through the expected life of the financial asset to the gross carrying amount of a financial asset. When calculating the effective interest rate, the Group estimates the expected cash flows by considering all the contractual terms of the financial instrument but does not consider the expected credit losses.

### iv. Principles of consolidation

The consolidated financial statements comprise the financial statements of the Company and its subsidiaries as at March 31, 2023. Control is achieved when the Group is exposed, or has rights, to variable returns from its involvement with the investee and has the ability to affect those returns through its power over the investee. Specifically, the Group controls an investee if and only if the Group has:



- a. Power over the investee (i.e. existing rights that give it the current ability to direct the relevant activities of the investee).
- b. Exposure, or rights, to variable returns from its involvement with the investee, and
- c. The ability to use its power over the investee to affect its returns.

The Group re-assesses whether or not it controls an investee if facts and circumstances indicate that there are changes to one or more of the three elements of control. Consolidation of a subsidiary begins when the Group obtains control over the subsidiary and ceases when the Group loses control of the subsidiary. Assets, liabilities, income and expenses of a subsidiary acquired or disposed of during the year are included in the consolidated financial statements from the date the Group gains control until the date the Group ceases to control the subsidiary.

The consolidated financial statements have been prepared on the following basis:

- The financial statements of the Company and its subsidiaries have been combined on a line-by-line basis by adding together the reported values of like items of assets, liabilities, revenues and expenses.
- Intra-group balances and intra-group transactions and resulting profits are eliminated in full.

The consolidated financial statements have been prepared using uniform accounting policies for like transactions and other events in similar circumstances and are presented to the extent possible in the same manner as the Company's separate financial statements.

### v. Property, plant and equipment

Property, plant and equipment are stated at acquisition cost less accumulated depreciation and impairment losses, if any. Cost of Property, plant and equipment comprises purchase price, duties, levies (excluding input tax credit) and any directly attributable cost of bringing the asset to its working condition and location for the intended use.

Subsequent costs are included in the asset's carrying amount or recognised as a separate asset, as appropriate, only when it is probable that future economic benefits associated with the item will flow to the Group and the cost of the item can be measured reliably. All other repairs and maintenance are charged to statement of profit and loss during the reporting period in which they are incurred. The carrying amount of any component accounted for as a separate asset is derecognised when replaced. The present value of the expected cost for the decommissioning of an asset (after its use) is included in the cost of the respective asset if the recognition criteria for a provision are met.

Cost incurred on Property, plant and equipment not ready for their intended use is disclosed as Capital Work-in-Progress. Advances paid towards the acquisition of Property, Plant and Equipment outstanding at each balance sheet date are classified as capital advances under other non-current assets. Unpaid amounts towards acquisition of Property, Plant and Equipment outstanding at each balance sheet date are classified under other current financial liabilities if due within one year from the date of these consolidated financial statements and under other non-current financial liabilities if due after a year from the date of these consolidated financial statements.

Depreciation on Property, Plant and Equipment other than leasehold improvements, is provided on written down value (WDV) method as per the useful life and in the manner specified in schedule II to the Act. Leasehold improvements are depreciated on straight line basis, over the lease period.

The estimated useful lives used by the Group to compute depreciation is as under:

Asset class	Depreciation Method	Useful lives estimated by the management (in years)
Building (including compensation paid for use of land)	WDV	60
Plant and equipments - Studio	WDV	15
Plant and equipments - Transmission	WDV	13
Furniture and fixtures	WDV	10
Office equipment	WDV	5
Motor vehicles	WDV	8
Computers	WDV	3
Computers - Servers	WDV	6
Leasehold improvements	Straight Line	Lease period

Depreciation methods, useful lives and residual values are reviewed periodically, including at each financial year end.

An item of Property, Plant & Equipment is derecognised upon disposal and any gain or loss arising on derecognition of the asset (calculated as the difference between the net disposal proceeds and the carrying amount of the asset) is included in the statement of profit and loss when the asset is derecognised. Assets to be disposed off are reported at the lower of the carrying value or the fair value less cost to sell.



### vi. Intangible assets

### a. Frequency Module (FM) Radio Licenses

Non-Refundable One Time Migration Fee paid by the Group for existing FM Radio licenses upon migration to Phase III of the Licensing policy and Non-Refundable One Time Entry Fee paid by the Group for acquiring new FM radio licenses have been capitalised as an intangible asset. These assets are stated at cost less accumulated amortisation and impairment losses, if applicable.

A summary of amortisation policies applied to the licenses is tabulated below:

Asset class	Amortization Method	Useful lives estimated by the management (in years)
Non-Refundable One Time Migration Fee	Straight Line	15 years with effect from April 1, 2015
Non-Refundable One Time Entry Fee	Straight Line	15 years from the date of operationalisation of the respective stations

The amortisation period and the amortisation method for finite-life intangible assets is reviewed at each financial year end and adjusted prospectively, if appropriate.

### b. Software

- a. Software acquired initially together with hardware is capitalised along with the cost of hardware and depreciated in the same manner as the hardware. All subsequent purchases of software licenses are treated as revenue expenditure and charged to the statement of profit and loss account in the year of purchase.
- b. Expenditure on Enterprise Software such as SAP, Sales CRM and Performance Appraisal Software etc. where the economic benefit is expected to be more than a year is recognised as an "Intangible Asset" and are amortised over a period of 45 to 60 months.

### vii. Investment properties

Investment in buildings that is not intended to be occupied substantially for use by, or in the operations of the Group, have been classified as investment property. Investment properties are measured initially at cost, including transaction costs. Subsequent to initial recognition, investment properties are stated at cost less accumulated depreciation and accumulated impairment loss, if any. All repairs and maintenance costs incurred for the investment properties are charged to statement of profit and loss account when incurred.

Investment properties are depreciated using the written down value method over their estimated useful lives. Investment properties generally have a useful life of 60 years.

Though the Group measures investment property using cost based measurement, the fair value of investment property is disclosed in the notes (Refer note 6). Fair values are determined based on an annual evaluation performed by a registered valuer. If at the balance sheet date there is an indication that a previously assessed impairment loss no longer exists, the recoverable amount is reassessed and the asset is reflected at the recoverable amount subject to a maximum of depreciated historical carrying value.

Investment properties are derecognised either when they have been disposed of or when they are permanently withdrawn from use and no future economic benefit is expected from their disposal. The difference between the net disposal proceeds and the carrying amount of the asset is recognised in profit or loss in the period of derecognition.

### viii. Borrowing cost

Borrowing cost directly attributable to qualifying assets, which take substantial period to get ready for its intended use, are capitalized to the extent they relate to the period until such assets are ready to be put to use. Other borrowing costs are recognised as an expense in the period in which they are incurred.

### ix. Foreign currency transactions

Foreign currency transactions are recorded at the exchange rates prevailing on the date of the transaction. Gains and losses arising out of subsequent fluctuations are accounted for on actual payment or realisation. Monetary items denominated in foreign currency as at the balance sheet date are converted at the exchange rates prevailing on that day. Exchange differences are recognised in the statement of profit and loss.

Non-monetary items that are measured in terms of historical cost in a foreign currency are translated using the exchange rates at the dates of the initial transactions.



Assets and liabilities of entities with functional currency other than the functional currency of the Company have been translated using exchange rates prevailing on the balance sheet date. Statement of profit and loss of such entities has been translated using weighted average exchange rates. Translation adjustments have been recognised in Other Comprehensive Income in the statement of Profit and Loss and reported as foreign currency translation reserve in the statement of changes in equity.

### x. Financial instruments

### a. Recognition and initial measurement

The Group recognizes trade receivables and trade payables when they are originated at transaction price. All other financial assets and financial liabilities are recognised when the Group becomes a party to the contractual provisions of the instrument. All financial assets and liabilities are recognised at fair value. In case of financial assets and liabilities that are not measured at fair value through profit or loss, directly attributable transaction costs are added to the fair value on initial recognition.

### b. Classification and subsequent measurement

### i. Financial assets

The Group classifies its financial assets in the following measurement categories:

- those to be measured at fair value through profit or loss; and
- those measured at amortised cost.

The classification depends on the Group's business model for managing the financial assets and the contractual terms of the cash flows.

Investments that are intended to be held for not more than a year from the date of investment are classified as current investments. All other investments are termed as non-current investments. The portion of non-current investments which is expected to be realized within twelve months from the balance sheet date are classified as current investments.

Realised and unrealised gains/ losses arising from changes in the fair value of the "financial assets at fair value through profit or loss" investment category are included in the statement of profit and loss in the period in which they arise.

### ii. Financial liabilities

Financial liabilities are subsequently carried at amortised cost using the effective interest rates method. For trade and other payables, the carrying amounts represents the fair value due to the short maturity of these instruments.

Realised and unrealised gains/ losses arising from changes in the fair value of the "financial liabilities at fair value through profit or loss" are included in the statement of profit and loss in the period in which they arise.

### c. Derecognition of financial instruments

The Group derecognizes a financial asset when the contractual rights to the cash flows from the financial asset expire or it transfers the financial asset and the transfer qualifies for derecognition under Ind AS 109- 'Financial Instruments'. A financial liability (or part of a financial liability) is derecognised from the Group's Balance Sheet when the obligation specified in the contract is discharged or cancelled or expires.

### d. Impairment of financial assets

The Group assesses on a forward-looking basis the expected credit losses associated with its assets carried at amortised cost. The impairment methodology applied depends on whether there has been a significant increase in the credit risk.

For trade receivables, the Group applies the simplified approach permitted by Ind AS 109- 'Financial Instruments', which requires expected lifetime losses to be recognised from initial recognition of the receivables. Lifetime losses are the expected credit losses resulting from all possible default events over the expected life of a trade receivables.

The Group uses a provision matrix to determine impairment loss allowance on portfolio of its trade receivables. The provision matrix is based on its historically observed default rates over the expected life of the trade receivables and is adjusted for forward-looking estimates. Every year, the historical observed default rates are updated and changes in the forward-looking estimates are analysed.



### xi. Employee benefits

### a. Defined Contribution Plans:

The Group has defined contribution plans for post-employment benefits such as Provident Fund, National Pension Scheme, Employee's State Insurance and Employee's Pension Scheme, 1995. The Group contributes to a government administered Provident Fund, state plan namely Employee's Pension Scheme, 1995, Employee State Insurance Scheme and National Pension Scheme on behalf of its employees and has no further obligation beyond making its contribution.

The Group's contributions to the above funds are recognised in the statement of profit and loss every year.

### b. Defined Benefit Plans:

The Group provides for gratuity benefit, which is a defined benefit plan, covering all its eligible employees. Liability for defined benefit plans is provided based on valuations, as at the balance sheet date, carried out by an independent actuary. The actuarial valuation method used by the independent actuary for measuring the liability is the projected unit credit method.

Actuarial losses and gains are recognised in other comprehensive income and shall not be reclassified to the statement of profit and loss in a subsequent period.

Changes in the present value of the defined benefit obligation resulting from plan amendments or curtailments are recognised immediately in the statement of profit and loss as past service costs.

The Code on Social Security, 2020 ("the Code") relating to employee benefits during employment and post-employment benefits received Presidential assent in September 2020. The Code has been published in the Gazette of India. However, the date on which the Code will come into effect has not been notified and the final rules/ interpretation have not yet been issued. The Group will assess the impact of the Code when it comes into effect and will record any related impact in the period the Code becomes effective.

### c. Other long term benefits

The Group has other long term benefits namely compensated absences for all its employees. The liabilities in respect of compensated absences which are expected to be encashed / utilised within twelve months from the balance sheet date are current. Other such liabilities are considered non-current.

d. Termination benefits are recognised as an expense as and when incurred.

### xii. Leases

The Group assesses at contract inception whether a contract is, or contains, a lease. That is, if the contract conveys the right to control the use of an identified asset for a period of time in exchange for a consideration.

### Group as a lessee

The Group applies a single recognition and measurement approach for all leases, except for short-term leases and leases of low-value assets. The Group recognises lease liabilities in respect of future lease payments and Right of Use assets representing the right to use the underlying assets.

### i) Right of Use assets

The Group recognises Right of Use assets at the commencement date of the lease (i.e., the date the underlying asset is available for use). Right of Use assets are measured at cost, less any accumulated depreciation and impairment losses, and adjusted for any remeasurement of lease liabilities. The cost of Right of Use assets includes the amount of lease liabilities recognised, initial direct costs incurred, and lease payments made at or before the commencement date less any lease incentives received. Right of Use assets are depreciated on a straight-line basis over the lease term.

### ii) Lease liabilities

The Group recognises lease liabilities measured at the present value of lease payments to be made over the lease term. The lease payments include fixed payments less any lease incentives receivable.

In calculating the present value of lease payments, the Group uses its incremental borrowing rate at the lease commencement date or April 1, 2019 whichever is later. After the commencement date, the amount of lease liabilities is increased to reflect the accretion of interest and reduced for the lease payments made. In addition, the carrying amount of lease liabilities is remeasured if there is a modification or a change in the lease term or a change in the lease payments.



### iii) Short-term leases and leases of low-value assets

The Group applies the short-term lease recognition exemption to its leases that have a lease term of 12 months or less and leases of low value assets. The Group recognises the lease payments associated with these leases as an expense in the statement of Profit and loss.

### iv) Termination/Modification of lease

The gain or loss arising from termination shall be determined as the difference between the carrying value of lease liability, and the carrying amount of right of use asset. It shall be recognised in statement of profit and loss when the asset is derecognised.

For a lease modification that is not accounted for as a separate lease, the Group accounts for the remeasurement of the lease liability by:

- (a) decreasing the carrying amount of the right-of-use asset to reflect the partial or full termination of the lease for lease modifications that decrease the scope of the lease. The Group recognises in profit or loss any gain or loss relating to the partial or full termination of the lease.
- (b) making a corresponding adjustment to the right-of-use asset for all other lease modifications.

### xiii. Cash and cash equivalents

Cash and cash equivalents include cash in hand, demand deposits with banks and other short-term highly liquid investments with original maturities of three months or less. Bank overdrafts, if any are shown as borrowings under current financial liabilities in the balance sheet.

### xiv. Earnings per share

Basic earnings per share is calculated by dividing the net profit or loss for the period attributable to equity shareholders by the weighted average number of equity shares outstanding during the period. The weighted average number of equity shares outstanding during the period and for all periods presented is adjusted for events (such as bonus shares), if any, other than the conversion of potential equity shares that have changed the number of equity shares outstanding without a corresponding change in resources. For calculating diluted earnings per share, the net profit or loss for the period attributable to equity shareholders and the weighted average number of shares outstanding during the period are adjusted for the effects of all dilutive potential equity shares.

### xv. Taxes

Tax expense comprises current and deferred tax. Current income tax and deferred tax are measured based on the amount expected to be paid to the tax authorities in accordance with the Income Tax Act, 1961.

### Current Tax

Current tax in the Statement of Profit and Loss is provided as the amount of tax payable in respect of taxable income for the period using tax rates and tax laws that have been enacted or substantively enacted by the balance sheet date.

### Minimum Alternate Tax (MAT)

MAT paid in accordance with tax laws which give rise to future economic benefits in the form of adjustment to future income tax liability is considered as an asset, if there is convincing evidence that the Group will pay normal tax in future. Accordingly, MAT is recognised as a deferred tax asset in the balance sheet when it is probable that the future economic benefit associated with it will flow to the Group and the asset can be measured reliably. The Group reviews the 'Minimum Alternate Tax (MAT) Credit Entitlement' asset at each reporting date and writes down the asset to the extent the Group does not have convincing evidence that it will pay normal tax during the specified period i.e. the period for which MAT credit is allowed to be carried forward.

### Deferred tax assets and liabilities

Deferred tax assets and liabilities are recognised for all temporary differences arising between the tax bases of assets and liabilities and their carrying amounts in the consolidated financial statements. Deferred tax assets are recognised only to the extent that there is reasonable certainty that sufficient future taxable income will be available against which such deferred tax assets can be realised. Deferred tax assets and liabilities are measured using the tax rates that have been enacted or substantively enacted by the balance sheet date.

Tax assets and liabilities are offset when there is a legally enforceable right to set off the recognised amounts and there is an intention to settle the asset and the liability on a net basis.

The carrying amount of deferred tax assets is reviewed at each reporting date and reduced to the extent that it is no longer probable that sufficient taxable profit will be available to allow all or part of the deferred tax asset to be utilised. Unrecognised deferred tax assets, if any are re-assessed at each reporting date and are recognised to the extent that it has become probable that future taxable profits will allow the deferred tax asset to be recovered.



Current and deferred tax is recognised in the statement of profit and loss, except to the extent that it relates to the items recognised in other comprehensive income or directly in equity. In such situations, the tax is also recognised in other comprehensive income or directly in equity, as the case may be.

### xvi. GST paid on acquisition of assets or on incurring expenses

Expenses and assets are recognised net of the amount of GST, except

- a. When the tax incurred on a purchase of assets or services is not recoverable from the taxation authority, in which case, the tax paid is recognised as part of the cost of acquisition of the asset or as part of the expense item, as applicable.
- b. The net amount of tax receivable/ payable is included as part of receivables/payables, as the case may be, in the balance sheet.

### xvii. Impairment of non-financial assets

The Group assesses at each balance sheet date whether there is any indication that a non-financial asset, other than goodwill, may be impaired. If any such indication exists, the Group estimates the recoverable amount of such asset. If recoverable amount of such asset or the recoverable amount of the cash generating unit to which the asset belongs is less than its carrying amount, the carrying amount is reduced to its recoverable amount. The reduction is treated as an impairment loss and is recognised in the statement of profit and loss. If at the balance sheet date there is an indication that a previously assessed impairment loss no longer exists, the recoverable amount is reassessed and the asset is reflected at the recoverable amount subject to a maximum of depreciated historical carrying value.

Goodwill if any, is not subject to amortisation and is tested for impairment at each reporting date. An impairment loss recognised for goodwill shall not be reversed in a subsequent period.

### xviii. Provisions and contingent liabilities

The Group recognises a provision when there is a present obligation as a result of a past event that probably requires an outflow of resources and a reliable estimate can be made of the amount of the obligation. Provisions are determined based on best estimates of the amount required to settle the obligation at the balance sheet date. These are reviewed at each balance sheet date and adjusted to reflect the current best estimates. If the effect of time value of money is material, provisions are discounted. The discount rate used to determine the present value is a pre-tax rate that reflects current market assessments of the time value of money and the risks specific to the liability. The increase in the provision due to the passage of time is recognised as interest expense.

A disclosure for a contingent liability is made when there is a possible obligation or a present obligation that may, but probably will not, require an outflow of resources embodying economic benefit. Where there is a possible obligation or a present obligation that the likelihood of outflow of resources is remote, no provision or disclosure is made.

### xix. Dividends

Final dividend on shares is recorded as a liability on the date of approval by the shareholders and interim dividend is recorded as a liability on the date of approval by the Group's Board of Directors.

### xx. License Fees

As per the applicable Frequency Module (FM) broadcasting policy, license fees is recognised in statement of profit and loss at the rate of 4% of gross revenue or minimum fixed fee for the concerned city, whichever is higher. Minimum fixed fee is 2.5% of the Non-Refundable One Time Entry Fee (NOTEF).

However, for the first three years of operations in the states of North East (i.e. Assam and Meghalaya) and Jammu & Kashmir the rate of License fee was 2% of Gross Revenue or 1.25% of NOTEF, whichever is higher.

Gross Revenue for this purpose shall mean revenue on the basis of billing rates inclusive of any taxes. Barter advertising contracts are also included in the gross revenue on the basis of relevant billing rates. NOTEF means the successful bid amount arrived at through an ascending e-auction process for private FM Radio Phase-III Channels conducted by the Ministry of Information & Broadcasting ('MIB').



# NOTE 3: PROPERTY, PLANT AND EQUIPMENT

									(K IN (akhs)
Particulars		GROSS CAR	GROSS CARRYING VALUE		ACC	CUMULATE	ACCUMULATED DEPRECIATION	NOI	NET CARRYING VALUE
	As at April 1, 2022	Additions	Disposals	As at March 31, 2023	As at April 1, 2022	For the year	Disposals	As at March 31, 2023	As at March 31, 2023
Building (including compensation paid for use of land)	58.83	i   	1	58.83	31.65	1.32	1	32.97	25.86
Leasehold improvements	3,229.70	78.44	119.96	3,188.18	1,413.76	257.25	117.08	1,553.93	1,634.25
Office equipments	348.52	45.95	101.69	292.78	163.81	74.80	97.64	140.97	151.81
Plant and equipments (Refer note A)	8,324.99	286.73	272.87	8,338.85	5,090.51	625.58	253.60	5,462.49	2,876.36
Computers	2,218.73	284.43	279.55	2,223.61	1,670.22	334.56	263.92	1,740.86	482.75
Furniture and fixtures	219.07	14.98	11.27	222.78	132.14	22.26	10.79	143.61	79.17
Motor vehicles	100.22	1	7.41	92.81	67.92	66.6	7.04	70.87	21.94
Translation difference (Refer note B)	4.38	9.17	ı	13.55	0.93	5.64	I	6.57	86.98
Total	14,504.44	719.70	792.75	14,431.39	8,570.94	1,331.40	750.07	9,152.27	5,279.12
Less: Transfer to assets held for sale (Refer note 46)	(17.54)	(1.18)	1	(18.72)	(6.28)	(5.63)	1	(11.91)	(6.81)
Total (net)	14,486.90	718.52	792.75	14,412.67	8,564.66	1,325.77	750.07	9,140.36	5,272.31

ı		GROSS CARI	GROSS CARRYING VALUE	ш	ACC	UMULATED	ACCUMULATED DEPRECIATION	NOI	NET CARRYING VALUE
	As at April 1, 2021	Additions	Disposals	As at March 31, 2022	As at April 1, 2021	For the year	Disposals	As at March 31, 2022	As at March 31, 2022
Building (including compensation paid for use of land)	58.83	 	1	58.83	30.27	1.38	1	31.65	27.18
Leasehold improvements	3,723.93	192.86	687.09	3,229.70	1,694.87	264.93	546.04	1,413.76	1,815.94
Office equipments	492.57	103.72	247.77	348.52	324.06	78.30	238.55	163.81	184.71
Plant and equipments (Refer note A)	8,486.65	179.13	340.79	8,324.99	4,655.23	752.70	317.42	5,090.51	3,234.48
Computers	2,186.97	356.67	324.91	2,218.73	1,729.08	252.05	310.91	1,670.22	548.51
Furniture and fixtures	223.80	17.88	22.61	219.07	127.76	24.91	20.53	132.14	86.93
Motor vehicles	100.22	1	I	100.22	53.40	14.52	I	67.92	32.30
Translation difference (Refer note B)	0.93	3.45	I	4.38	0.93	1	I	0.93	3.45
Total	15,273.90	853.71	1,623.17	14,504.44	8,615.61	1,388.79	1,433.45	8,570.94	5,933.50

# Note:

- A. Net carrying value of Plant and equipments includes jointly held assets at Common Transmission Infrastructure (CTI) amounting to ₹712.59 Lakhs (as at March 31,2022: ₹875.72 Lakhs).
- Translation difference is on account of conversion of the tangible assets held by the Company's foreign subsidiary into the Company's functional currency.
- Refer note 33 for commitments to the extent not provided for.

(₹ in lakhs)

# Significant accounting policies and other explanatory information to the consolidated financial statements

# NOTE 4: RIGHT-OF-USE ASSETS

			(₹ in lakhs)
Particulars	Transmission facilities	Office premises	Total
Carrying value as at March 31, 2021	9,529.81	5,971.04	15,500.85
Add: Additions for the year	3,867.18	1,112.92	4,980.10
Add: Modification for the year	104.99	905.99	1,010.98
Less: Disposal for the year		235.04	235.04
Less: Depreciation for the year	2,045.93	1,083.13	3,129.06
Translation difference	60.33	6.77	67.10
Carrying value as at March 31, 2022	11,516.38	6,678.55	18,194.93
Add: Additions for the year	1,021.24	97.85	1,119.09
Add: Modification for the year	9.52	(42.36)	(32.84)
Less: Disposal for the year	2,354.23	87.70	2,441.93
Less: Depreciation for the year	2,072.74	991.59	3,064.33
Translation difference	241.65	(0.49)	241.16
Carrying value as at March 31, 2023	8,361.82	5,654.26	14,016.08

Note: The Group has lease contracts for offices and transmission facilities used in its operations. Leases of transmission facilities generally have a lease terms ranging from 2 to 10 years.

# NOTE 5: CAPITAL WORK-IN-PROGRESS (CWIP)

Particulars	Amount
Carrying value as at March 31, 2021	172.90
Add: Additions for the year	851.61
Less: Amount capitalized out of the same	962.62
Closing balance as on March 31, 2022	61.89
Add: Additions for the year	769.03
Less: Amount capitalized out of the same	77.077
Closing balance as on March 31, 2023	60.15



CWIP ageing schedule as at March 31, 2023

					(₹ in lakhs)
Particulars		Amount in CWIP for a period of	for a period of		Total
	Less than 1 year	1-2 years	2-3 years	2-3 years More than 3 years	
Projects in progress	54.15	00'9	1	1	60.15
Projects temporarily suspended	I	I	ı	I	ı
Total	54.15	00.9	1	I	60.15

CWIP ageing schedule as at March 31, 2022

Particulars		Amount in CWIP for a period of	r a period of		Total
	Less than 1 year	1-2 years	2-3 years	More than 3 years	
Projects in progress	55.82	6.07	1	1	61.89
Projects temporarily suspended	I	I	I	I	I
Total	55.82	6.07	ı	   I	61.89

**NOTE 6: INVESTMENT PROPERTIES** 

(₹ in lakhs)

Particulars	Amount
Carrying value as at March 31, 2021	225.14
Add: Additions	4.44
Less: Depreciation	11.64
Carrying value as at March 31, 2022	217.94
Add: Additions	
Less: Depreciation	10.00
Less: Disposal	(148.49)
Carrying value as at March 31, 2023	59.45

Note: The Group's Investment Properties consists of commercial properties whose fair value is as tabulated below. These valuations are based on valuations performed by registered valuer as defined under rule 2 of Companies (Registered valuers and valuation) Rules, 2017.



	(₹ in lakhs)
Fair value	Amount
As at March 31, 2021	236.78
As at March 31, 2022	236.13
As at March 31 2023	9902

# **NOTE 7: OTHER INTANGIBLE ASSETS**

Particulars		GROSS CARRYING VALUE	ING VALUE			AMORT	AMORTISATION		NET CARRYING VALUE
	As at Ad April 1, 2022 (Refer	Additions Disposals (Refer note A)	Disposals	As at March 31, 2023	As at April 1, 2022		For the Disposals year	As at March 31, 2023	Mar
Computer software	444.63	27.84	1	472.47	287.90	74.55	ı	362.45	110.02
Trademark license	272.07	1	1	272.07	29.29	31.64	1	60.93	211.14
Migration fees (Refer note B)	36,804.74	ı	1	36,804.74	17,154.69 2,456.63	2,456.63	I	19,611.32	17,193.42
One time entry fees (Refer note C)	41,866.34	I	ı	41,866.34	22,198.68 2,014.78	2,014.78	I	24,213.46	17,652.88
Translation difference	10.71	23.23	I	33.94	I	I	I	I	33.94
Total	79,398.49	51.07	I	79,449.56	39,670.56 4,577.60	4,577.60	I	44,248.16	35,201.40
Less: Transfer to assets held for sale (Refer note 46)	(7.30)	(1.51)	1	(8.81)	(1.31)	(1.54)	1	(2.85)	(96.2)
Total (net)	79,391.19	49.56	ı	79,440.75	39,669.25 4,576.06	4,576.06	I	44,245.31	35,195.44

Particulars		GROSS CARRYING VALUE	IG VALUE			AMOR	AMORTISATION		NET CARRYING VALUE
	As at April 1, 2021	Additions (Refer note A)	Disposals	As at March 31, 2022	As at April 1, 2021		For the Disposals year	As at March 31, 2022	As at March 31, 2022
Computer software	345.06	99.57	ı	444.63	223.96	63.94	ı	287.90	156.73
Trademark license	272.07	   I 	I	272.07	0.82	28.47	I	29.29	242.78
Migration fees (Refer note B)	36,804.74	   I 	I	36,804.74	14,698.06 2,456.63	2,456.63	I	17,154.69	19,650.05
One time entry fees (Refer note C)	41,866.34	   I	I	41,866.34	20,183.90 2,014.78	2,014.78	I	22,198.68	19,667.66
Translation difference	1.37	9.34	I	10.71	1	I	I	1	10.71
Total	79,289.58	108.91	I	79,398.49	35,106.74 4,563.82	4,563.82	I	39,670.56	39,727.93

# Notes:

- Additions in Other intangible assets ₹ 49.56 lakhs includes assets acquired separately (March 31, 2022: ₹ 108.91 lakhs). B S
- As per the modified policy for expansion of FM Radio Broadcasting Services through Private Agencies (Phase III), effective April 1, 2015 the Company was given the option to migrate all its existing licenses from Phase II regime to Phase III regime on payment of Non Refundable One Time Migration Fee ("NOTMF"). NOTMF for each station was determined based on the prescribed formula by the MIB vide its order dated January 21, 2015. The Company had exercised the option to migrate 35 out of its 36 stations from Phase II to Phase III for which the gross migration fee was ₹ 36,558.51 lakhs and the net migration fee after taking into account the residual value of the Phase II licenses was ₹ 34,082.48 lakhs . NOTMF has a remaining amortisation period of seven years.
  - The NOTEF was partially funded through borrowings. During the year 2016-17 the Company had won 21 new licenses in the Batch 2 of Phase III auctions. The Company paid Non-refundable One In the financial year 2015-16, the Company had won 17 new licenses in the Phase III auctions. The Company paid ₹ 33,924.23 lakhs Non Refundable One Time Entry Fees ('NOTEF') for these stations. Time Entry Fee ("NOTEF") of ₹ 5,140.43 lakhs for these licenses. The NOTEF was funded through borrowings. All the Phase III licenses have a tenure of 15 years from the date of operationalization of such licenses  $\widehat{\mathsf{O}}$



NOTE 8 : INVESTMENTS (₹ in lakhs)

NON-CURRENT INVESTMENTS	As at	As at
	March 31, 2023	March 31, 2022
	Amount	Amount
Investment in Spardha Learnings Private Limited	700.28	_
Total	700.28	_

				(₹ in lakhs)
CURRENT INVESTMENTS	Figure March 3		Figures March 3:	
	Nos. of Units	Amount	Nos. of Units	Amount
Investments carried at fair value through profit or loss				
Mutual fund units (unquoted)				
Aditya Birla Sun Life Saving Fund - Growth-Regular-Plan, of ₹ 100 each (March 31, 2022 - ₹ 100 each)	661,556	3,070.65	780,895	3,438.44
ICICI Prudential Money Market Fund- Direct Plan Growth, of ₹ 100 each (March 31, 2022 - ₹ 100 each)	941,866	3,054.56	941,866	2,890.53
Aditya Birla Sun Life overnight Fund -Growth-Direct Plan, of ₹ 100 each (March 31, 2022 - ₹ 100 each)	182,342	2,210.80	199,557	2,294.28
DSP Liquidity Fund - Direct Plan- Growth, of ₹ 1,000 each (March 31, 2022 - ₹ 1,000 each)	68,003	2,187.80	68,003	2,069.34
Axis Treasury Advantage Fund - Regular Growth, of ₹ 1,000 each (March 31, 2022 - ₹ 1,000 each)	82,172	2,155.75	82,172	2,051.94
Kotak Money Market Fund - Direct Plan - Growth, of ₹ 1,000 each (March 31, 2022 - ₹ 1,000 each)	39,320	1,505.32	39,320	1,423.68
Edelweiss India Liquid Fund - Direct Plan - Bonus, of ₹ 1,000 each (March 31, 2022 - ₹ 1,000 each)	_	_	61,218	978.58
ICICI Prudential Banking & PSU Debt Fund - Growth, of ₹10 each	1,814,989	499.98	_	_
ICICI Prudential Corporate Bond Fund - Growth, of ₹ 10 each	2,002,126	499.98	_	_
ICICI Prudential Fixed Maturity Plan - Series 88 - Plan U - Direct plan - Growth, of ₹10 each	3,999,800	400.72	_	_
Sundaram Banking and PSU Debt Fund - Direct Plan Bonus, of ₹ 10 each (March 31, 2022 - ₹ 10 each)	_	_	5,105,654	902.73
Aditya Birla Sun Life Money Manager Fund- Growth- Regular Plan, of ₹ 100 each (March 31, 2022 - ₹ 100 each)	283,737	888.18	283,737	840.65
UTI Money Market Fund -Direct plan - Growth, of ₹ 1,000 each (March 31, 2022 - ₹ 1,000 each)	23,321	614.47	23,321	580.67
Nippon India Liquid Fund - Growth Plan - Growth Option - LFIG, of ₹ 1,000 each (March 31, 2022 - ₹ 1,000 each)	_	_	6,973	360.11
Aditya Birla Sun Life Saving Fund - Growth-Direct-Plan, of ₹ 100 each (March 31, 2022 - ₹ 1,000 each)	19,656	92.21	104,083	357.14
Nippon India Liquid Fund - Direct - Growth Plan - Growth Option of ₹ 1,000 each (March 31, 2022 - ₹ 1,000 each)	_	_	5,167	269.06
Nippon India Money Market Fund-Direct Growth of $\ref{1,000}$ each (March 31, 2022 - $\ref{1,000}$ each)	_	_	3,613	121.05
Aditya Birla Sun Life Saving Fund - Growth-Direct-Plan, of ₹100 each	_	_	19,656	87.53
Investments carried at amortised cost				
Corporate fixed deposits				
LIC Housing Finance Limited		_		900.00
ICICI Home Finance Company Limited		1,000.00		
Kotak Mahindra Investments Limited		5,000.00		2,100.00
Housing Development Finance Corporation Limited		2,460.00		_
Total		25,640.42		21,665.73



Aggregate value of quoted and unquoted investments is as follows:

(₹	in	lakhs)

Particulars	As at March 31, 2023	As at March 31, 2022
Aggregate value of quoted investments	-	_
Aggregate value of unquoted investments (net of impairment)	25,640.42	21,665.73
Aggregate market value of quoted investments	_	_
Aggregate value of impairment of investments	_	_

### **NOTE 9: OTHER FINANCIAL ASSETS (NON CURRENT)**

(Unsecured, considered good, unless otherwise stated)		
Security deposits	2,209.49	2,203.91
Employee Loans	90.36	_
	2,299.85	2,203.91
Less: related to discontinuing operations (Refer Note 46)	(4.22)	_
Total	2,295.63	2,203.91

### **NOTE 10A: DEFERRED TAX ASSETS (NET)**

Deferred tax assets and liabilities are attributable to the following items:

Assets:		
Provision for bad and doubtful debts	991.98	997.70
Provision for compensated absences	100.80	106.33
Provision for gratuity	332.21	334.66
Deferred rent	_	4.80
MAT credit entitlement	5,540.25	5,545.00
Business loss carried forward	2,086.46	2,630.51
Lease liabilities and Right-of-use assets - Ind AS 116	2,067.40	1,969.48
Other	492.06	432.01
	11,611.16	12,020.49
Liability:		
Depreciation	7,756.88	8,014.54
Unrealised gain on securities carried at fair value through profit or loss	201.85	816.78
Others	1.79	10.16
	7,960.52	8,841.48
Total Deferred Tax Assets (Net)	3,650.64	3,179.01

### **NOTE 10B: INCOME TAX ASSETS (NET)**

Total	3,188.51	2,780.34
[Net of provision of ₹ 2,317.85 Lakhs (Previous year: ₹ 4,136.45 Lakhs)]		
Advance tax and tax deducted at source	3,188.51	2,780.34

### **NOTE 11: OTHER NON-CURRENT ASSETS**

Total	591.97	568.18
Other non current assets	0.80	0.90
Receivables from group companies (Refer note 39)	522.63	514.16
Capital advances	68.54	53.12



### **NOTE 12: TRADE RECEIVABLES**

(₹ in lakhs)

Particulars	As at	As at	
	March 31, 2023	March 31, 2022	
Unsecured, considered good			
From related parties (Refer note 39)	916.08	2,173.23	
From others (Refer notes below)	12,348.99	10,941.05	
Total	13,265.07	13,114.28	
Breakup of security details			
Secured, considered good	_	_	
Unsecured considered good	13,265.07	13,114.28	
Trade receivables which have significant increase in credit risk	_	_	
Trade receivables - Credit impaired	3,006.76	2,998.40	
Total (A)	16,271.83	16,112.68	
Less: Allowance for doubtful trade receivables			
Unsecured considered good	_	_	
Trade receivables which have significant increase in credit risk	_	_	
Trade receivables - Credit impaired	(3,006.76)	(2,998.40)	
Total (B)	(3,006.76)	(2,998.40)	
Total receivables (net) (A+B) - C	13,265.07	13,114.28	
Less: related to discontinuing operations (Refer Note 46) - D	(18.07)		
Total receivables (net) (C+ D)	13,247.00	13,114.28	

### Trade receivables ageing as at March 31, 2023

(₹ in lakhs)

Par	ticulars	Outstandin	g for following	g periods fro	m due date	of payment	Total
	Less t		6 months -	1-2	2-3	More than	
		6 months	1 year	years	years	3 years	
(i)	Undisputed Trade receivables - considered good	11,703.34	1,176.21	313.56	37.59	34.37	13,265.07
(ii)	Undisputed Trade receivables - which have significant increase in credit risk	_	_	_	-	_	-
(iii)	Undisputed Trade receivables - credit impaired	75.12	92.16	425.71	284.48	2,129.29	3,006.76
(iv)	Disputed Trade receivables - considered good	_	_	_	_	_	_
(v)	Disputed Trade receivables - which have significant increase in credit risk	_		_	-	_	_
(vi)	Disputed Trade receivables - credit impaired	_	_	_	_	_	_
	Total	11,778.46	1,268.37	739.27	322.07	2,163.66	16,271.83
Les	s: Allowance for doubtful trade receivables	_	_	_	_	_	(3,006.76)
Tota	al (net)	_			_		13,265.07

### Trade receivables ageing schedule as at March 31, 2022

(₹ in lakhs)

Par	ticulars	Outstandin	g for following	g periods fro	m due date	of payment	Total
		Less than	6 months -	1-2	2-3	More than	
		6 months	1 year	years	years	3 years	
(i)	Undisputed Trade receivables - considered good	12,356.53	559.74	170.28	27.73		13,114.28
(ii)	Undisputed Trade receivables - which have significant increase in credit risk		_	_	-	_	_
(iii)	Undisputed Trade receivables - credit impaired	138.09	76.84	268.48	658.43	1,856.56	2,998.40
(iv)	Disputed Trade receivables - considered good	_		_	-		_
(v)	Disputed Trade receivables - which have significant increase in credit risk			_	_	_	
(vi)	Disputed Trade receivables - credit impaired			_	_		_
	Total	12,494.62	636.58	438.76	686.16	1,856.56	16,112.68
Les	s: Allowance for doubtful trade receivables				_		(2,998.40)
Tot	al	_		_	_		13,114.28

### Notes:

A) No trade or other receivables are due from directors or other officers of the Group either severally or jointly with any other person. Further, no trade or other receivables are due from firms or Private Companies respectively in which any director is a partner, a director or a member.



- Trade receivables are non-interest bearing and are normally settled within 60 to 90 days.
- Refer note 45 for information about credit risk of trade receivables.

### Expected credit loss for trade receivables under simplified approach as at March 31, 2023

(₹ in lakhs)

Particulars	Less than 6 months	6 months - 1 year	1-2 years	2-3 years	More than 3 years	Total
Gross carrying amount - trade receivables	11,778.46	1,268.37	739.27	322.07	2,163.66	16,271.83
Gross carrying amount - contract assets	11.64	69.94	_	_	_	81.58
Expected loss rate	0.64%	7.27%	57.59%	88.33%	98.41%	18.48%
Expected credit losses (Loss allowance provision) - trade receivables	75.12	92.16	425.71	284.48	2,129.29	3,006.76
Expected credit losses (Loss allowance provision) - contract assets	_	_	_	-	_	_
Carrying amount of trade receivables	11,703.34	1,176.21	313.56	37.59	34.37	13,265.07
Carrying amount of contract assets (net of impairment)	11.64	69.94	_	-	_	81.58

### Expected credit loss for trade receivables under simplified approach as at March 31, 2022

Particulars	Less than 6 months	6 months - 1 year	1-2 years	2-3 years	More than 3 years	Total
Gross carrying amount - trade receivables	12,494.62	636.58	438.76	686.16	1,856.56	16,112.68
Gross carrying amount - contract assets	97.80	3.22		_		101.02
Expected loss rate	1.11%	12.07%	61.19%	95.96%	100.00%	18.61%
Expected credit losses (Loss allowance provision) - trade receivables	138.09	76.84	268.48	658.43	1,856.56	2,998.40
Expected credit losses (Loss allowance provision) - contract assets	_	_	_	_	_	_
Carrying amount of trade receivables	12,356.53	559.74	170.28	27.73	_	13,114.28
Carrying amount of contract assets (net of impairment)	97.80	3.22		_		101.02

### **NOTE 13: CASH AND CASH EQUIVALENTS**

(₹ in lakhs)

Particulars	As at March 31, 2023	As at March 31, 2022
Deposits with banks with maturity of less than 3 months	250.00	
Balances with banks:		
in current accounts	1,919.44	1,189.99
	2,169.44	1,189.99
Less: related to discontinuing operations (Refer Note 46)	(154.23)	_
Total	2,015.21	1,189.99

### NOTE 14: BANK BALANCES OTHER THAN CASH AND CASH EQUIVALENTS

Unpaid dividend account	1.65	1.28
Deposits with banks having maturity of more than 3 months upto 12 months	200.00	_
Total	201.65	1.28



### **NOTE 15: OTHER FINANCIAL ASSETS (CURRENT)**

(₹ in lakhs)

Particulars	As at	As at
	March 31, 2023	March 31, 2022
(Unsecured, considered good unless otherwise stated)		
Due from related parties (Refer note 39)	20.11	1.06
Security deposits	21.26	60.29
Interest accrued on deposits	185.46	98.29
Employee loans - Unamortised Interest cost	16.01	_
Contract assets - unbilled receivables	81.58	101.02
Total	324.42	260.66
NOTE 16: OTHER CURRENT ASSETS		
(Unsecured, considered good unless otherwise stated)		
Prepaid expenses	543.53	514.12
Advances recoverable in cash or in kind or for value to be received	1,124.15	531.68
Receivables from group companies (Refer note 39)	350.00	450.00
Others	25.00	25.00
	2,042.68	1,520.80
Less: related to discontinuing operations (Refer Note 46)	(4.25)	_
Total	2,038.43	1,520.80
NOTE 17: EQUITY SHARE CAPITAL		
Authorised capital		
120,000,000 (Previous Year: 120,000,000) equity shares of ₹ 10 each	12,000.00	12,000.00
Issued, Subscribed and Paid-up		
47,670,415 (Previous Year: 47,670,415) equity Shares of ₹ 10 each fully paid-up share capital	4,767.04	4,767.04
Total	4,767.04	4,767.04

### Notes:

### (a) Terms attached to equity shares

The Group has only one class of equity shares. Each shareholder is eligible for one vote per share held. The par value per share is ₹ 10. The Company declares dividend in Indian Rupees. The dividend proposed by the Board of Directors is subject to approval of the shareholders in the ensuing annual general meeting. In the event of liquidation of the Company, the equity shareholders will be entitled to receive the remaining assets of the Company in proportion to the number of equity shares held by the shareholders.

(b)	Sha	ares held by Holding company	No. of Shares	No. of Shares	
	i)	Equity Shares of ₹ 10 each held by Bennett, Coleman & Company Limited	33,918,400	33,918,400	
(c)		tails of shares held by shareholders holding more than 5% of the aggregate shares in eCompany	No. of Shares (in %)	No. of Shares (in %)	
	i)	Bennett, Coleman & Company Limited, the Holding Company	33,918,400 (71.15%)	33,918,400 (71.15%)	

### (d) Reconciliation of number of shares

Particulars	As at March 3	31, 2023	As at March 31, 2022	
	No. of shares	Amount	No. of shares	Amount
Balance as at beginning of the year	47,670,415	4,767.04	47,670,415	4,767.04
Add: Equity shares issued during the year	_	_	_	_
Balance as at the end of the year	47,670,415	4,767.04	47,670,415	4,767.04



### **NOTE 18: OTHER EQUITY**

Particulars	As at	(₹ in lakhs) As at
	March 31, 2023	March 31, 2022
Securities Premium	18,850.70	18,850.70
Retained earnings	50,862.11	52,443.60
Legal reserve	17.21	3.92
Foreign currency translation reserve	71.65	12.27
	69,801.67	71,310.49
Retained Earnings		
Balance as at beginning of the year	52,443.60	56,595.14
Add: Loss for the year	(1,075.65)	(3,630.21)
Add: Other comprehensive income for the year	(15.85)	(40.70)
Less: Dividend on equity shares (Refer Note 36) [per share ₹ 1.00 (Previous year: ₹ 1.00)]	(476.70)	(476.70)
Less: Transfer to legal reserve	(13.29)	(3.92)
Balance as at the end of the year	50,862.11	52,443.60
Foreign currency translation reserve		
Balance as at beginning of the year	12.27	(6.49)
Add: Other comprehensive income for the year	59.38	18.76
Balance as at the end of the year	71.65	12.27
Legal Reserve		
Balance as at beginning of the year	3.92	_
Add: Transfer from Retained Earnings	13.29	3.92
Balance as at the end of the year	17.21	3.92
Non-controlling interests		
Balance as at beginning of the year	29.54	20.03
Add: Profit for the year	23.42	9.18
Add: Other comprehensive income for the year	9.79	0.33
Balance as at the end of the year	62.76	29.54
	_	
NOTE 19: LEASE LIABILITIES (NON CURRENT)		
(Refer Note 34)	C 464 07	7.777.45
Office Transmission facilities	6,461.87	7,273.45 13,949.09
Total	17,698.19	21,222.54
	17,030.13	L1,LLL.3 1
NOTE 20: PROVISIONS (NON CURRENT)		
Provision for employee benefits obligations		
Provision for gratuity (Refer note 37)	803.92	860.91
Total	803.92	860.91
NOTE 21: LEASE LIABILITIES (CURRENT)		
(Refer Note 34)		
Office	818.89	650.32
Transmission facilities	1,135.18	1,662.40
Total	1,954.07	2,312.72



### **NOTE 22: TRADE PAYABLES**

(₹ in lakhs)

Par	ticulars	As at March 31, 2023	As at March 31, 2022
(A)	total outstanding dues of micro enterprises and small enterprises (Refer note 35)	67.12	41.82
(B)	total outstanding dues of creditors other than micro enterprises and small enterprises		
	Payable to related parties (Refer note 39)	469.04	116.32
	Other Trade payables	7,692.74	7,308.38
		8,228.90	7,466.52
	Less: related to discontinuing operations (Refer Note 46)	(295.53)	_
	Total	7,933.37	7,466.52

### Trade payables ageing schedule as at March 31, 2023

(₹ in lakhs)

Particulars	Outstanding fo	Total				
				2-3 years	More than 3 years	
(i) MSME	37.28	10.90	2.07	16.87	67.12	
(ii) Others	4,619.10	884.42	632.33	2,025.93	8,161.78	
(iii) Disputed Dues - MSME	_	_	_	_	_	
(iv) Disputed Dues - Others	_	_	_	_	_	
Total	4,656.38	895.32	634.40	2,042.80	8,228.90	

### Trade payables ageing schedule as at March 31, 2022

Particulars	Outstanding fo	Total			
	Less than 1-2 1 year years		2-3 years	More than 3 years	
(i) MSME	23.23	8.81	7.18	2.60	41.82
(ii) Others	4,343.80	775.04	840.38	1,465.48	7,424.70
(iii) Disputed Dues - MSME	_	_	_	_	_
(iv) Disputed Dues - Others	_	_	_	_	_
Total	4,367.03	783.85	847.56	1,468.08	7,466.52

Trade payables are non-interest bearing and are normally settled within 60 to 90 days.

### **NOTE 23: OTHER FINANCIAL LIABILITIES (CURRENT)**

		( <b>C</b> III lakris)	
Particulars	As at March 31, 2023	As at March 31, 2022	
Employee dues	2,734.87	474.96	
Unpaid dividend	1.36	1.23	
Payables for acquisition of property, plant and equipment	56.91	106.12	
Security deposit	22.78	22.78	
Total	2,815.92	605.09	
NOTE 24 : OTHER CURRENT LIABILITIES  Contract liabilities	1,119.52	 576.41	
Statutory dues	666.75	971.40	
Others	45.05	63.78	
	1,831.32	1,611.59	
Less: related to discontinuing operations (Refer Note 46)	(12.51)		
	(12.51)	_	



### **NOTE 25: PROVISIONS (CURRENT)**

(₹ in lakhs)

Particulars	As at	As at
	March 31, 2023	March 31, 2022
Provision for employee benefits obligations		
Provision for gratuity (Refer Note 37)	185.86	133.59
Provision for compensated absences	278.35	300.34
Provision for onerous contract	263.13	_
	727.34	433.93
Less: related to discontinuing operations (Refer Note 46)	(12.22)	_
Total	715.12	433.93

### **NOTE 26: REVENUE FROM OPERATIONS**

(₹ in lakhs)

Pai	ticular	rs	For the year ended March 31, 2023	For the year ended March 31, 2022
A)	Reve	nue from contracts with customers		
	Reve	nue disaggregation by type of service		
	l) l	Radio Advertising Services (FCT)		
	ć	a) Owned	29,988.14	22,936.11
	ı	o) Traded	-	_
	I	Less: related to discontinuing operations (Refer Note 46)		
	ć	a) Owned	(282.27)	(325.21)
	ŀ	o) Traded	_	_
	•	Total (I)	29,705.87	22,610.90
	II) S	Solutions business		
	ć	a) Branded Solutions	8,019.85	5,431.81
	ŀ	b) Managed Solutions	6,197.46	3,769.19
	I	Less: related to discontinuing operations (Refer Note 46)		
	ć	a) Owned	(107.96)	(58.11)
	l	b) Traded	_	
	-	Total (II)	14,109.35	9,142.89
	-	Total (A) = (I)+(II)	43,815.22	31,753.79

While disclosing the aggregate amount of transaction price yet to be recognised as revenue towards unsatisfied (or partially satisfied) performance obligations, along with the broad time band for the expected time to recognise those revenues, the Group has applied the practical expedient in Ind AS 115 as unsatisfied (or partially satisfied) performance obligation are parts of contracts that have an original expected duration of one year or less. Accordingly, the Group has not disclosed the aggregate transaction price allocated to unsatisfied (or partially satisfied) performance obligations which pertain to contracts where revenue recognised corresponds to the value transferred to customer typically involving time and material, outcome based and event based contracts.

Changes	in	contract	assets	are	as	follows:
Cilaliges		COLLIGACE	assets	alc	as	IOLLOWS.

Balance at the end of the year	1,119.52	576.41
Add: Increase due to invoicing during the year, excluding amounts recognised as revenue during the year	1,069.53	576.41
Less: Unclaimed credit write back	(29.56)	(7.55)
Less: Revenue recognised that was included in the contract liabilities balance at the beginning of the year	(496.86)	(507.64)
Balance at the beginning of the year	576.41	515.19
Changes in contract liabilities are as follows:		
Balance at the end of the year	81.58	101.02
Add: Revenue recognised during the year	8.42	101.02
Less: Invoices raised during the year	(27.86)	(45.26)
Balance at the beginning of the year	101.02	45.26



(₹ in lakhs)

Pai	rticulars	For the year ended March 31, 2023	For the year ended March 31, 2022	
B)	Other operating income			
	Provision no longer required written back	179.18	147.37	
	Other operating income	3.24	1.61	
		182.42	148.98	
	Less: related to discontinuing operations (Refer Note 46)	(0.42)	_	
	Total (B)	182.00	148.98	
	Total Revenue from operations (A+B)	43,997.22	31,902.77	

### **NOTE 27: OTHER INCOME**

Particulars	(₹ in lakhs)			
Farticulars	For the year ended March 31, 2023	For the year ended March 31, 2022		
Interest income				
<ul> <li>On Income tax refund</li> </ul>	97.76	23.39		
<ul> <li>On fair valuation of deposits</li> </ul>	13.36	15.41		
<ul><li>On others</li></ul>	9.45	0.82		
Profit on sale of current investments	245.29	132.70		
Profit on Sale of Property, plant and equipment	5.41	_		
Gain on fair value of investment	715.09	570.89		
Gain on foreign currency transaction	4.76	1.13		
Management fees	370.72	249.83		
Rent income	77.53	49.73		
Unclaimed credit written back	29.56	7.55		
Interest on corporate fixed deposit and others	284.64	153.47		
Profit on rent waiver received - Ind As 116	1.49	22.47		
Gain on termination and modification of lease - Ind AS 116	398.10	368.11		
Insurance claims	20.03	44.32		
Miscellaneous income	0.18	42.16		
	2,273.37	1,681.98		
Less: related to discontinuing operations (Refer Note 46)	(48.40)	_		
Total	2,224.97	1,681.98		
Salaries, wages and bonus  Contributions to provident and other funds	14,576.47 464.51	10,252.40		
contributions to provident and other rands		495 48		
Gratuity (Refer note 37)	166.35			
		155.97		
Gratuity (Refer note 37) Staff welfare expenses	166.35	155.97 286.46		
Staff welfare expenses	166.35 437.32			
	166.35 437.32 <b>15,644.65</b>	155.97 286.46 <b>11,090.21</b> (73.95)		
Staff welfare expenses  Less: related to discontinuing operations (Refer Note 46)	166.35 437.32 <b>15,644.65</b> (117.90)	155.97 286.46 <b>11,090.21</b> (73.95)		
Staff welfare expenses  Less: related to discontinuing operations (Refer Note 46)  Total	166.35 437.32 <b>15,644.65</b> (117.90)	155.97 286.46 <b>11,090.21</b> (73.95) <b>11,016.26</b>		
Staff welfare expenses  Less: related to discontinuing operations (Refer Note 46)  Total  NOTE 29: FINANCE COSTS	166.35 437.32 <b>15,644.65</b> (117.90) <b>15,526.75</b>	155.97 286.46 <b>11,090.21</b> (73.95) <b>11,016.26</b>		
Staff welfare expenses  Less: related to discontinuing operations (Refer Note 46)  Total  NOTE 29: FINANCE COSTS  Interest on lease liabilities under Ind AS 116	166.35 437.32 <b>15,644.65</b> (117.90) <b>15,526.75</b>	155.97 286.46 11,090.21 (73.95) 11,016.26 1,815.98 8.17		
Staff welfare expenses  Less: related to discontinuing operations (Refer Note 46)  Total  NOTE 29: FINANCE COSTS  Interest on lease liabilities under Ind AS 116  Interest on others	166.35 437.32 <b>15,644.65</b> (117.90) <b>15,526.75</b> 1,735.54 13.21 <b>1,748.75</b>	155.97 286.46 11,090.21 (73.95) 11,016.26 1,815.98 8.17 1,824.15		
Staff welfare expenses  Less: related to discontinuing operations (Refer Note 46)  Total  NOTE 29: FINANCE COSTS  Interest on lease liabilities under Ind AS 116	166.35 437.32 <b>15,644.65</b> (117.90) <b>15,526.75</b> 1,735.54 13.21	155.97 286.46 11,090.21 (73.95) 11,016.26 1,815.98 8.17 1,824.15 (91.02)		
Staff welfare expenses  Less: related to discontinuing operations (Refer Note 46)  Total  NOTE 29: FINANCE COSTS  Interest on lease liabilities under Ind AS 116  Interest on others  Less: related to discontinuing operations (Refer Note 46)	166.35 437.32 <b>15,644.65</b> (117.90) <b>15,526.75</b> 1,735.54 13.21 <b>1,748.75</b> (83.13)	155.97 286.46 11,090.21 (73.95) 11,016.26 1,815.98 8.17 1,824.15 (91.02)		
Staff welfare expenses  Less: related to discontinuing operations (Refer Note 46)  Total  NOTE 29: FINANCE COSTS  Interest on lease liabilities under Ind AS 116  Interest on others  Less: related to discontinuing operations (Refer Note 46)  Total	166.35 437.32 <b>15,644.65</b> (117.90) <b>15,526.75</b> 1,735.54 13.21 <b>1,748.75</b> (83.13)	155.97 286.46 11,090.21 (73.95) 11,016.26 1,815.98 8.17 1,824.15 (91.02) 1,733.13		
Staff welfare expenses  Less: related to discontinuing operations (Refer Note 46)  Total  NOTE 29: FINANCE COSTS  Interest on lease liabilities under Ind AS 116  Interest on others  Less: related to discontinuing operations (Refer Note 46)  Total  NOTE 30: DEPRECIATION AND AMORTISATION EXPENSES	166.35 437.32 15,644.65 (117.90) 15,526.75 1,735.54 13.21 1,748.75 (83.13) 1,665.62	155.97 286.46 11,090.21 (73.95) 11,016.26 1,815.98 8.17 1,824.15 (91.02) 1,733.13		
Staff welfare expenses  Less: related to discontinuing operations (Refer Note 46)  Total  NOTE 29: FINANCE COSTS  Interest on lease liabilities under Ind AS 116  Interest on others  Less: related to discontinuing operations (Refer Note 46)  Total  NOTE 30: DEPRECIATION AND AMORTISATION EXPENSES  Depreciation on Property, plant and equipment	166.35 437.32 15,644.65 (117.90) 15,526.75 1,735.54 13.21 1,748.75 (83.13) 1,665.62	155.97 286.46 11,090.21 (73.95) 11,016.26 1,815.98 8.17 1,824.15 (91.02) 1,733.13		
Staff welfare expenses  Less: related to discontinuing operations (Refer Note 46)  Total  NOTE 29: FINANCE COSTS  Interest on lease liabilities under Ind AS 116  Interest on others  Less: related to discontinuing operations (Refer Note 46)  Total  NOTE 30: DEPRECIATION AND AMORTISATION EXPENSES  Depreciation on Property, plant and equipment  Depreciation on Right-of-use assets	166.35 437.32 15,644.65 (117.90) 15,526.75 1,735.54 13.21 1,748.75 (83.13) 1,665.62	155.97 286.46 11,090.21 (73.95) 11,016.26  1,815.98 8.17 1,824.15 (91.02) 1,733.13  1,388.79 3,129.06 11.64		
Staff welfare expenses  Less: related to discontinuing operations (Refer Note 46)  Total  NOTE 29: FINANCE COSTS  Interest on lease liabilities under Ind AS 116  Interest on others  Less: related to discontinuing operations (Refer Note 46)  Total  NOTE 30: DEPRECIATION AND AMORTISATION EXPENSES  Depreciation on Property, plant and equipment  Depreciation on Right-of-use assets  Depreciation on Investment properties	166.35 437.32 15,644.65 (117.90) 15,526.75 1,735.54 13.21 1,748.75 (83.13) 1,665.62 1,331.40 3,064.33 10.00 4,577.60	155.97 286.46 11,090.21 (73.95) 11,016.26  1,815.98 8.17 1,824.15 (91.02) 1,733.13  1,388.79 3,129.06 11.64 4,563.82		
Staff welfare expenses  Less: related to discontinuing operations (Refer Note 46)  Total  NOTE 29: FINANCE COSTS  Interest on lease liabilities under Ind AS 116  Interest on others  Less: related to discontinuing operations (Refer Note 46)  Total  NOTE 30: DEPRECIATION AND AMORTISATION EXPENSES  Depreciation on Property, plant and equipment  Depreciation on Right-of-use assets  Depreciation on Investment properties	166.35 437.32 15,644.65 (117.90) 15,526.75 1,735.54 13.21 1,748.75 (83.13) 1,665.62	155.97 286.46 11,090.21 (73.95) 11,016.26 1,815.98 8.17 1,824.15		



### **NOTE 31: OPERATING AND OTHER EXPENSES**

Particulars	For the year ended March 31, 2023	For the year ended March 31, 2022
Royalty	1,235.81	1,211.67
Programming and production expenses	6,916.44	4,416.12
Technical costs	207.39	192.06
License fees	3,514.77	3,383.28
Rent	222.78	161.52
Rates and taxes	60.28	38.15
Power and fuel	1,300.63	1,175.84
Marketing	2,061.96	897.46
Travelling and Conveyance	569.60	266.99
Insurance	52.45	49.06
Communication	125.64	113.20
Repairs and maintenance on:		
- Buildings	20.62	21.89
- Plant and equipment	1,020.68	945.47
- Others	370.73	338.14
Legal and professional fees	1,721.79	1,747.46
Software expenses	868.85	504.82
Payments to auditors (Excluding GST)		
- Audit fee	54.48	53.80
- Other services	13.80	3.00
<ul><li>Reimbursement of expenses</li></ul>	2.14	
·	70.42	56.80
Bad debts written off	106.54	66.94
Provision for doubtful debts	23.39	(283.70)
Provision for doubtful debts withdrawn	_	(0.63)
	23.39	(284.33)
Loss on sale of property, plant and equipment	_	3.46
Property, plant and equipment written off	7.91	146.46
Director's sitting fees and remuneration/ commission	90.20	66.20
Expenditure towards Corporate Social Responsibility Activities (Refer Note 41)	-	40.00
Miscellaneous expenses	954.83	900.00
Total	21,523.71	16,458.66
Less: related to discontinuing operations (Refer Note 46)	(141.62)	(90.64)
Total	21,382.09	16,368.02



### **32. INCOME TAX EXPENSE**

### a. The major components of income tax expense are:

(₹ in lakhs)

Particulars	For the year ended March 31, 2023	For the year ended March 31, 2022	
Income tax expense			
Current tax (i)	17.91	7.57	
Deferred tax			
Increase in deferred tax assets	404.57	(1,023.10)	
Decrease in MAT Credit entitlement	4.76	47.48	
Increase / (Decrease) in deferred tax liabilities	(881.18)	77.68	
Total deferred tax credit (ii)	(471.85)	(897.94)	
Income tax expense (i+ii)	(453.94)	(890.37)	
Out of the above recognised in:			
Statement of profit and loss as total tax expenses	(450.10)	(877.23)	
Other Comprehensive Income	(3.84)	(13.14)	
Deferred tax expense of earlier years	_	_	
Total tax expense in Statement of profit and loss	(453.94)	(890.37)	

### b. Reconciliation of income tax expenses and the accounting profit/ (loss) multiplied by tax rate for the year ended:

Others	0.06	(8.84)
Deferred tax on exceptional items	621.47	
MAT credit reversal	_	31.05
Deferred tax created as per concessional rate	(61.96)	367.42
Tax on other comprehensive income	(3.84)	(13.14)
Expenses not deductible for tax purposes	0.27	19.20
Tax saving due to capital gains	(186.53)	(27.56)
Reconciling items		
Tax at the maximum tax rate as applicable	(823.41)	(1,258.50)
Loss before taxation	(1,502.34)	(4,498.26)

Consequent to reconciliation items shown above, the effective tax rate is 31.24% (March 31, 2022: 19.56%).

### c. Deferred tax related to the following:

Particulars	As at March 31, 2023	Recognised through profit and loss and OCI	As at March 31, 2022	through	As at March 31, 2021
Deferred tax assets on account of:					
Provision for bad and doubtful debts	991.98	(5.72)	997.70	(71.81)	1,069.51
Provision for compensated absences	100.80	(5.53)	106.33	4.68	101.65
Provision for gratuity	332.21	(2.45)	334.66	26.97	307.69
Deferred rent	_	(4.80)	4.80	(2.94)	7.74
MAT credit entitlement	5,540.25	(4.75)	5,545.00	(47.48)	5,592.48
Business loss carried forward	2,086.46	(544.05)	2,630.51	981.53	1,648.98
Lease liabilities and Right-of-use assets - Ind AS 116	2,067.40	97.92	1,969.48	108.34	1,861.14
Others	492.06	60.05	432.01	(23.66)	456.83
Total deferred tax assets	11,611.16	(409.33)	12,020.49	975.63	11,046.02
Deferred tax liabilities on account of:					
Depreciation	7,756.88	(257.66)	8,014.54	(8.89)	8,023.43
Unrealised gain on securities carried at fair value through profit or loss	201.85	(614.94)	816.78	83.86	732.93
Others	1.79	(8.58)	10.16	2.72	7.44
Total deferred tax liabilities	7,960.52	(881.18)	8,841.48	77.69	8,763.80
Total deferred tax assets/(liabilities) (net)	3,650.64	471.85	3,179.01	897.94	2,282.22



### 33. COMMITMENTS TO THE EXTENT NOT PROVIDED FOR

Estimated amount of capital expenditure contracted for at the end of the reporting period but not recognised as liabilities are as follows:

(₹ in lakhs)

Particulars	As at	As at
	March 31, 2023	March 31, 2022
Property, plant and equipment (net of advances)	222.48	272.31
Total	222.48	272.31

### 34. DISCLOSURE AS PER IND AS 116

The Group, at the inception of a contract, assesses the contract as, or containing, a lease if the contract conveys the right to control the use of an identified asset for a period of time in exchange for consideration. To assess whether a contract conveys the right to control the use of an identified asset:

- the Group assesses whether the contract involves the use of an identified asset,
- the Group has the right to obtain substantially all of the economic benefits from use of the asset throughout the period
  of use; and
- the Group has the right to direct the use of the asset.

The Group has lease contracts for offices premises and transmission facilities used in its operations. Leases of transmission facilities generally have a lease term ranging from 2 to 15 years, while office premises generally have lease terms ranging from 2 to 10 years.

The Group has also applied the available practical expedients wherein it:

- 1. Used a single discounting rate to a portfolio of leases with reasonably same characteristics.
- 2. Applied short term leases exemptions to leases with lease term that ends within 12 months at the date on initial application.
- 3. Excluded the initial direct cost from the measurement of the Right of use of asset at the date of initial application.

### Lease Liabilities

The Group recognised a lease liability measured at the present value of all the remaining lease payments, discounted using the Group's incremental borrowing rate.

The Group's non-current lease liabilities are included in Non-current financial liabilities (Refer note 19) and current lease liabilities are included in Other current financial liabilities (Refer note 21). The maturity analysis of lease liabilities is disclosed in note 45 – Financial Risk Management

Movement in lease liability during the year are follows:

Particulars	Offices premises	Transmission facilities	Total	
As on April 1, 2022	7,923.77	15,611.50	23,535.27	
Additions	97.85	1,019.84	1,117.69	
Modifications	(44.30)	(4.24)	(48.54)	
Deletions	(126.96)	(2,744.95)	(2,871.91)	
Accretion of interest	531.70	1,203.84	1,735.54	
Provisions	(44.64)	(258.76)	(303.40)	
Payments	(1,100.65)	(2,722.08)	(3,822.73)	
Translation difference	43.99	266.35	310.34	
As on March 31, 2023	7,280.76	12,371.50	19,652.26	
Current	818.89	1,135.18	1,954.07	
Non-current	6,461.87	11,236.32	17,698.19	



(₹ in lakhs)

Particulars	Offices premises	Transmission facilities	Total
As on April 1, 2021	7,282.14	13,249.65	20,531.79
Additions	1,083.10	3,848.70	4,931.80
Modifications	894.22	(17.27)	876.95
Deletions	(308.53)	_	(308.53)
Accretion of interest	551.99	1,263.99	1,815.98
Payments	(1,581.92)	(2,680.24)	(4,262.16)
Translation difference	2.76	(53.33)	(50.57)
As on March 31, 2022	7,923.76	15,611.50	23,535.26
Current	650.31	1,662.41	2,312.72
Non-current	7,273.45	13,949.09	21,222.54

#### **Right of Use Assets**

For new lease contracts, the Group recognises a Right of Use asset and a corresponding lease liability with respect to all lease agreements in which it is the lease. The lease liability and the Right of Use assets is initially measured at the present value of remaining lease payments, discounted using the incremental borrowing rate at the date of recognition. Depreciation is computed using straight-line method over the lease term. The Group's Right of Use assets were recognised and shown separately in the Balance Sheet (Refer Note 4).

#### Short-term leases and leases of low-value assets

The Group has elected not to recognise Right of Use assets and lease liabilities for short term leases that have a lease term of 12 months or less and leases of low value assets. The Group recognises the lease payments associated with these leases as an expense on a straight-line basis over the lease term.

#### For the year:

- a. Depreciation expense increased by ₹ 3,064.33 lakhs (previous year: ₹ 3,129.06 lakhs) on account of depreciation on Right of Use assets recognised.
- b. Rent expense included in 'Operating and other expenses', decreased by ₹ 4,257.08 lakhs (previous year: ₹ 4,009.09 lakhs) on account of operating leases recognised previously.
- c. Finance costs increased by ₹ 1,735.54 lakhs (previous year: ₹ 1,815.98 lakhs) on account of interest expense on lease liabilities recognised.
- d. Cash outflow from operating activities decreased by ₹ 4,257.08 lakhs (previous year: ₹ 4,009.09 lakhs) on account of decrease in operating lease payments.
- e. Cash outflow from financing activities increased by ₹ 3,822.73 lakhs (previous year: ₹ 4,321.47 lakhs) on account of increase in principal and interest payments of lease liabilities.

#### **35. TRADE PAYABLES**

#### **Details of Micro, Small and Medium Enterprises**

Information, as per the requirement of Section 22 of The Micro, Small and Medium Enterprises Development Act, 2006, has been determined to the extent such parties have been identified on the basis of information available with the Group and are relied upon by the Statutory auditors.

The details are as follows:

Pai	ticulars	As at March 31, 2023	As at March 31, 2022
a.	The principal amount remaining unpaid to any supplier at the end of accounting year included in		
i.	Trade payables	60.11	34.76
ii.	The interest due on above	7.01	7.06
The	e total of (i) and (ii)	67.12	41.82
b.	The amount of interest paid by the buyer in terms of section 16 of the Act	_	_
C.	The amount of the payment made to the supplier beyond the appointed day during the accounting year	_	_
d.	The amounts of interest accrued and remaining unpaid at the end of financial year	7.01	7.06
e.	The amount of interest due and payable for the period of delay in making payment (which have been paid but beyond the due date during the year) but without adding the interest specified under this Act	_	_



#### 36. DIVIDEND PAID AND PROPOSED

(₹ in lakhs)

Particulars	As at	As at
	March 31, 2023	March 31, 2022
Dividends declared and paid on equity shares:		
Dividend for the year ended on March 31, 2022 - ₹1 per share (March 31, 2021 -	476.70	476.70
₹1 per share)		
Proposed Dividend on equity shares: (Refer note below)		
Dividend for the year ended on March 31, 2023 - ₹1 per share (March 31, 2022-	476.70	476.70
₹1 per share)		

#### 37. THE GROUP HAS CLASSIFIED THE VARIOUS EMPLOYEE BENEFITS PROVIDED TO EMPLOYEES AS UNDER:

#### Defined contribution plans

- a) Provident Fund
- b) Employee's Pension Scheme
- C) Employee State Insurance Scheme
- d) National Pension Scheme

During the year, the Group has recognised the following amounts in the consolidated statement of profit and loss:

(₹ in lakhs)

Particulars		For the year ended March 31, 2023	For the year ended March 31, 2022
- Employers' Contribut	on to Provident Fund*	300.28	237.86
- Employers' Contribut	on to Employee's Pension Scheme 1995*	144.18	138.31
- Employers' Contribut	on to Employee State Insurance Scheme*	0.38	1.34
- Employers' Contribut	on to National Pension Scheme*	20.05	19.21
<ul> <li>Employers' Contribution</li> </ul>	on to Labour welfare fund*	0.47	0.41

<sup>\*</sup> Included in Contributions to Provident and Other Funds (Refer Note 28)

#### II) Defined Benefit Plans

#### Post-employment obligations

Employees who are in continuous service for a period of 5 years or death while in employment are eligible for gratuity. The amount of gratuity payable on retirement/termination is the employees last drawn basic salary per month computed proportionately for 15 days' salary multiplied for the number of years of service. The liability in respect of gratuity is uncapped and is not restricted to ₹ 20 lakhs.

These plans typically expose the Group to actuarial risks such as interest risk and salary inflation risk.

- Interest risk A decrease in the discount rate will increase the plan liability.
- Salary inflation risk The present value of the defined plan liability is calculated by reference to the future salaries of plan participants. As such, an increase in the salary of the plan participants will increase the plan's liability.

In accordance with Ind AS 19, actuarial valuation was done in respect of the aforesaid Defined Benefit Plan of gratuity (unfunded) based on the following assumptions:-

Particulars	As at March 31, 2023	As at March 31, 2022	
Discount Rate (per annum)	7.31%	6.09%	
Rate of increase in Compensation levels	8.00%	10.00% p.a. for the next 1 year, 8.00% p.a. thereafter	
Rate of employee turnover	27.50% p.a.; For service 3 years to	For service 2 years and below 27.50% p.a.; For service 3 years to 4 years 22.50% p.a.; For service 5 years and above 15.00% p.a.	
Mortality rate during employment	Indian Assured Lives Mortality 2012-14 (Urban)	Indian Assured Lives Mortality 2012-14 (Urban)	

Proposed dividend on equity shares is subject to approval at the ensuing annual general meeting and is not recognised as a liability as at March 31, 2023.



#### A) Changes in the Present value of obligation

(+	in	Inlaba)
1/	1111	lakhs)

Particulars	As at	As at	
	March 31, 2023	March 31, 2022	
Present value of obligation at the beginning of the year	987.28	891.58	
Interest cost	60.13	54.03	
Past service cost	-	_	
Current service cost	99.07	94.67	
Benefits paid	(188.61)	(106.84)	
Actuarial (Gain) / Loss on obligations	19.69	53.84	
Present Value of Obligation as at the year end	977.56	987.28	

#### B) Reconciliation of Present Value of defined benefit obligation and the fair value of assets

Unfunded (Liability) recognised in Balance Sheet	977.56	987.28
Unrecognised actuarial (Gains) / Losses	-	
Present value of unfunded obligation as at the year end	977.56	987.28
Funded status	_	
Fair value of plan assets as at the year end		
Present value of funded obligation as at the year end	_	

#### C) Amount recognised in the Balance Sheet

Present value of obligation at the beginning of the year	977.56	987.28
Fair Value of Plan Assets as at the end of the year		
Liability recognised in the Balance Sheet	977.56	987.28
Recognised under:		
Employee benefit obligations – non current	803.92	860.91
Employee benefit obligations – current	173.64	126.37

#### D) Expenses recognised in the Statement of Profit and Loss

Particulars	For the year ended March 31, 2023	For the year ended March 31, 2022
Current service cost	99.06	94.67
Past service cost	-	_
Interest cost	60.13	54.03
Total amount recognised in profit or loss	159.19	148.70
Loss from change in demographic assumptions	-	0.15
Loss from change in financial assumptions	(55.32)	18.28
Experience losses	75.01	35.41
Total Expenses recognised in the statement of Profit and Loss	178.88	202.54

#### E) Experience adjustment

(₹ in lakhs)

		,
Particulars	As at March 31, 2023	As at March 31, 2022
Defined Benefit Obligation	977.56	987.28
Plan Assets	_	_
Deficit / (Surplus)	977.56	987.28
Experience Adjustment on Plan Liabilities (Gain) / Loss	19.69	53.84

The estimates of future salary increases, considered in actuarial valuation, take into account inflation, seniority, promotion and other relevant factors such as supply and demand in the employment market.



#### F) Sensitivity Analysis

Significant actuarial assumptions for the determination of the defined obligation are discount rate, expected salary increase and attrition rate. The sensitivity analysis below have been determined based on reasonably possible changes of the respective assumptions occurring at the end of the reporting period, while holding all other assumptions constant.

The sensitivity of the defined benefit obligation to changes in the principal assumptions:

(₹ in lakhs)

Particulars	As atMarch 31, 2023	As at March 31, 2022
Projected Benefit Obligation on Current Assumptions	977.56	987.28
Increase of 1% in rate of discounting	(40.63)	(41.58)
Decrease of 1% in rate of discounting	44.84	46.01
Increase of 1% in rate of Salary increase	44.11	44.57
Decrease of 1% in rate of Salary increase	(40.74)	(41.10)
Increase of 1% in rate of employee turnover	(5.15)	(7.78)
Decrease of 1% in rate of employee turnover	5.41	8.33

#### G) Maturity analysis of Projected Benefit Obligation from the employer

1st following year	173.64	126.37
2 <sup>nd</sup> following year	142.70	197.23
3 <sup>rd</sup> following year	150.07	154.97
4 <sup>th</sup> following year	103.87	119.71
5 <sup>th</sup> following year	90.08	90.57
Sum of years 6 to 10	371.41	313.19
Above 10 years	422.68	365.35

#### H) Other details

Weighted Average Duration of the Projected benefit obligation as on March 31, 2023 is 6 years (March 31, 2022 - 6 years).

#### **38. SEGMENT INFORMATION**

In accordance with Ind AS-108, 'Operating Segments', the Group's business segment is Media and Entertainment, and it has no other primary reportable segments. Accordingly, the segment revenue, segment results, total carrying amount of segment assets and segment liabilities, total cost incurred to acquire segment assets and total amount of charge for depreciation during the year, is as reflected in the consolidated financial statements as at and for the year ended March 31, 2023.

The Group primarily caters to the domestic market and hence there are no reportable geographical segments.

Particulars	For the year ended March 31, 2023	For the year ended March 31, 2022
Revenue from operations		
A. Continuing operations		
India	40,830.24	29,928.11
Outside India	3,166.98	1,974.66
Total Revenue from continuing operations (A)	43,997.22	31,902.77
B. Discontinuing operations (Refer Note 46)		
India	-	_
Outside India	390.65	383.32
Total Revenue from discontinuing operations (B)	390.65	383.32
Revenue from total operations (A+B)		
India	40,830.24	29,928.11
Outside India	3,557.63	2,357.98
Total Revenue from operations	44,387.87	32,286.09



(₹ in lakhs)

Particulars	As at March 31, 2023	As at March 31, 2022
Non-Current assets		
India	57,505.72	63,919.70
Outside India	878.19	3,565.02
Total	58,383.91	67,484.72

As per Ind AS 108 - Operating Segments, non-current assets include assets other than financial instruments, deferred tax assets, post-employment benefit assets, and rights arising under insurance contracts if any,

- (i) located in the entity's country of domicile and
- (ii) located in all foreign countries in which the entity holds assets.

#### 39. RELATED PARTY DISCLOSURES

#### i. Parties where control exists

Bennett, Coleman & Company Limited (BCCL) - Holding Company

#### ii. Fellow Subsidiary Companies

Times Innovative Media Limited (TIM)

Grade Stack Learning Private Limited (GSLPL)

Times Internet Limited (TIL)

Optical Media Solutions Limited (OMSL)

Gamma Gaana Limited (GGL)

Metropolitan Media Company Limited (formerly Times VPL Limited) (MMCL)

Vardhaman Publishers Limited (VPL)

Junglee Picture Limited (JPL)

BCCL Media International FZ- LLC (BCCL MI)

Worldwide Media Private Limited (WWM)

MX Media and Entertainment Pte Ltd (MX Media)

Times Club Inc. (TCI)

Times Internet (UK) Ltd (TIL-UK)\*

Brand Equity Treaties Limited (BETL) (Merged with BCCL w.e.f. September 10, 2020)\*

Times Global Broadcasting Company Limited (TGBCL)\*

Zoom Entertainment Network Limited (ZENL)\*

Magic Bricks Realty Services Limited (MBRSL)\*

#### iii. Related Parties of Holding Company

OML Entertainment Private Limited (OMLEPL)\*

MX Media India Limited (MX India)

BCCL Worldwide Inc. (BWI)

#### iv. Key Management Personnel

#### **Managing Director and Chief Executive Officer**

Mr. Prashant Panday (till January 31, 2023)

#### Executive Director & Group Chief Financial Officer

Mr. N Subramanian

#### Manager and Chief Executive Officer

Mr. Yatish Mehrishi (W.e.f November 1, 2022)

#### **Non-Executive Directors**

Mr. Vineet Jain

Mr. N.Kumar

Mr. Richard Saldanha

Mr. Ravindra Kulkarni

Ms. Sukanya Kripalu

<sup>\*</sup>There are no transactions with the entities during the year.

(₹ in lakhs)

# Significant accounting policies and other explanatory information to the standalone financial statements

# **Transactions with Related Parties**

Particulars										2022-23	23									
	Holding Company						Fel	low sub	sidiary C	Fellow subsidiary Companies	Se						Rela Ho	Related Parties of the Holding Company	e	
		GSLPL	MIT	Ħ	OMSL	GGL	MMCL	VPL	부	TCI	BCCL	JPL	l	WWM MBRSL	GRL	MX Media	BWI	MX India OMLEPL	MLEPL	lotal
Transactions with Related Parties:											1									
Revenue from contract with customers	3,430.09	1	1.16	1.16 150.85		60.66	43.90	1	1	5.62	212.68	6.50	61.04	14.81		8.79	1	1	7	4,034.53
Rendering of services	300.83	1	134.68 12.60	12.60	1	1	1	1	1	I	1	1	1	I	0.14	1	1	1	   I	448.25
Receiving of services	423.52	I	53.90	53.90 599.16	1	161.42	4.26	1.58	1	I	I	1	46.12	I	1	8.50	39.52	13.91		1,351.89
Reimbursement of expenses	2.19	1	1	I	1	3.03	1	1	1	I	1	1	1	I	1	1	I	1	1	5.22
Dividend Paid	339.18	I	1	I	1	1	I	I	1	I	I	I	1	I	I	1	I	1	1	339.18
Balances as at March 31, 2023																				
Trade receivables	689.20	1	1	14.24	1	1	9.72	I	1	5.75	139.68	ı	9.40	13.58	I	33.82	69.0	1	   I	916.08
Other current assets (Refer Note A)	350.00	1	1	1	1	1	1	1	1	I	I	1	1	I		1	I	1	   I	350.00
Other non-current assets (Refer Note A)	522.63	1	1	1	1	1	I	1	1	I	I	I	I	I	1	1	I	1	   I	522.63
Other current financial assets	1	1	18.88	1	1.23	1	1	1	1	1	I	1	1	1	1	1	1	1	1	20.11
Payables (net)	ı	1	1	- 281.51	1	167.88	1	1	ı	1	1	1	1	1	ı	1	1	19.65	1	469.04

Holding         Fellow subsidiary Companies           BCCL         GSLPL         TIL         OMSL         GGL         MMCL         VPL         TTIL         TCI         BCCL         JPL           with Related Parties:         3,826.27         0.11         1.74         395.15         -         118.39         22.25         -         3.18         -         25.61         648           services         146.80         -         124.20         7.73         -         20.83         -         3.18         -         25.61         648           ervices         507.23         -         124.20         7.73         -         20.83         -         3.18         -         25.61         648           ervices         507.23         -         13.12         -         20.83         -         -         25.61         648           March 31, 2022         37.31         172.27         -         13.11         - <td< th=""><th>Particulars</th><th></th><th></th><th></th><th></th><th></th><th></th><th></th><th></th><th></th><th>2021-22</th><th>22</th><th></th><th></th><th></th><th></th><th></th><th></th><th></th><th></th><th></th></td<>	Particulars										2021-22	22									
BCCL         GSLPL         TIM         OMSL         GGL         MMCL         VPL         TIL-         TCI         BCCL         JPL         JPL         AMI           ated Parties:	-	Holding Company						Fe	llow suk	sidiary C	Compani	es						Rela	Related Parties of the Holding Company	of the sany	F
ated Parties:         3,826.27         0.11         1,74         395.15         -         118.39         22.25         -         3.18         -         25.61         6.48           penses         -         124.20         7,73         -         20.83         -	- '	BCCL	GSLPL	MIL	Ħ	OMSL	GGL	MMCL	VPL	투꽃	IZI	BCCL	JPL	WWW	MBRSL	GRL	MX Media	BWI	MX India	MX India OMLEPL	lotat
ct with customers         3,826.27         0.11         1.74         395.15         -         118.39         22.25         -         3.18         -         25.61         6.48           penses         -         124.20         7.73         -         20.83         -	Transactions with Related Parties:																				
146.80	Revenue from contract with customers	3,826.27	0.11	1.74		1	118.39			3.18	1	25.61	6.48	34.03	I	1	106.20	0.63	1	1	4,540.04
penses	Rendering of services	146.80		124.20		I	20.83	I	I	I	I	I	I	I	I	I		1	I	I	299.57
A) 2,050,55 45,83 - 5,92 26,10	Receiving of services	507.23	1	3.73	172.27	I	231.83		1.58		1	1	ı	24.81	1	1	1	292.73	11.83	2.90	1,256.30
8 A)     450.06     -	Reimbursement of expenses	I	I	I	I	I	1.31	I	I	I	I	I	I	ı	I	I		1	I	I	1.31
e A) 2,050,55 45,83 - 5,92 26,10 100 100 100 100	Dividend paid	339.18	1			I				1	1		ı	ı	1		1	1	1		339.18
les 2,050.55 45.83 - 5.92 26.10	Balances as at March 31, 2022																				
assets (Refer Note A) 450.00	Trade receivables	2,050.55	1			45.83		5.92		1	1	26.10	1	9.68	I	1	34.50	0.64	1	I	2,173.22
rrent assets (Refer Note A) 514.16	Other current assets (Refer Note A)	450.00	1		1	I		I	1	I	I	I	1	I	I	1	1	1	I	I	450.00
financial assets – – – – – 1.06 – – – – – – – – – – – – – – – – – – –	Other non-current assets (Refer Note A)	514.16	1			1		I	1	I	1	I	1	1	I			1	1	I	514.16
2017	Other current financial assets	I	1	1		1.06			I	I	1	1	1	1	I	1	1	1	1	I	1.06
	Payables (net)	I	ı		15.91		96.72		I	I	1	1	ı	ı	I	1	ı	ı	3.69	I	116.32

Note:
Balances pertains to unutlised print inventory from the holding Company.



#### vi. Details relating to Persons referred to in 39(iv) above

#### I. A. Mr. Prashant Panday

B.

C.

(₹ in lakhs)

Particulars	For the year ended March 31, 2023	For the year ended March 31, 2022
Short-term employee benefits	292.32	321.59
Post-Employment Benefit Obligation	3.26	12.77
Total Compensation	295.58	334.36
Mr. N Subramanian		
Short-term employee benefits	427.86	387.73
Post-Employment Benefit Obligation	7.56	11.23
Total Compensation	435.42	398.96
Mr. Yatish Mehrishi		
Short-term employee benefits	93.84	
Post-Employment Benefit Obligation	-	
Total Compensation	93.84	

#### II. Non-executive directors

(₹ in lakhs)

Particulars	For the year ended March 31, 2023	For the year ended March 31, 2022
Directors' sitting fees and remuneration/ commission	90.20	66.70
Total	90.20	66.70

#### Terms and conditions of transactions with related parties

The sales to and purchases from related parties are made on terms equivalent to those that prevail in arm's length transactions.

There have been no guarantees provided or received for any related party receivables and payables for the year ended March 31, 2023 and for the year ended March 31, 2022.

#### 40. EARNINGS / (LOSS) PER SHARE (BASIC AND DILUTED)

The number of shares used in computing basic Earnings Per Share (EPS) is the weighted average number of shares outstanding during the year.

#### a. From continuing operations

		(< 111 tax115)
Particulars	For the year ended March 31, 2023	For the year ended March 31, 2022
Loss for the year (₹ in lakhs)	(670.08)	(3,310.34)
Weighted average number of Equity shares (Nos.)	47,670,415	47,670,415
Earnings per share – basic and diluted (₹)	(1.41)	(6.94)
Nominal value of an equity share (₹)	10.00	10.00
From discontinuing operations		
Loss for the year (₹ in lakhs)	(382.15)	(310.69)
Weighted average number of Equity shares (Nos.)	47,670,415	47,670,415
Earnings per share – basic and diluted (₹)	(0.80)	(0.66)
Nominal value of an equity share (₹)	10.00	10.00
From total operations		
Loss for the year (₹ in lakhs)	(1,052.23)	(3,621.03)
Weighted average number of Equity shares (Nos.)	47,670,415	47,670,415
Earnings per share – basic and diluted (₹)	(2.21)	(7.60)
Nominal value of an equity share (₹)	10.00	10.00



**41.** Gross amount required to be spent by the Group during the year for Corporate Social Responsibility (CSR) activities was ₹ Nil (March 31, 2022 - ₹ 40.00 lakhs). Amount spent during the year by the Group is as follows:

(₹ in lakhs)

Particulars	For the year ended March 31, 2023	For the year ended March 31, 2022
Amount required to be spent as per section 135 of the Companies Act, 2013	_	40.00
Amount spent during the year on:		
(i) Construction/acquisition of an asset	_	_
(ii) On purposes other than (i) above	_	40.00

Nature of activities include promotion of education including special education and employment enhancing vocational skills.

#### 42. PENDING LITIGATIONS, CLAIMS AND CONTINGENT LIABILITY:

#### a. Pending litigations and claims

The Group is involved in various litigations, the outcome of which are considered probable and in respect of which the Group has aggregate provisions of ₹ 2,058.08 lakhs as at March 31, 2023 (March 31, 2022 - ₹ 1,970.04 lakhs).

#### b. Contingent liability - taxation

The Group is contesting certain disallowances to the taxable income and demands raised by the Income tax authorities, the estimated tax liability of which is ₹19.00 lakhs as at March 31, 2023 (March 31, 2022 - ₹19.00 lakhs). The management does not expect the liability from these claims to crystallize and accordingly, no provision has been recognised in the financial statements for the same.

#### c. Other Litigation

Subsequent to the year ended March 31, 2023, in the matter of the Company vs Phonographic Performance Limited ('PPL'), the Hon'ble Madras High Court partly allowed the appeal of PPL. The management is in the process of filing a special leave petition before the Hon'ble Supreme Court of India for an immediate stay of the said order. The management, based on legal advice, believes that the chances of a cash outflow on account of the aforesaid matter is remote.

#### 43. CAPITAL MANAGEMENT

Capital includes issued equity capital and other equity reserves attributable to the equity holders of the parent Company. The Group's objective is to maintain a strong capital base to ensure a sustainable future growth, maintain a strong credit rating, and to provide adequate returns to the shareholders. The funding requirements of the Group are not large and are generally met through internal accruals.

The net debt of the Group as at March 31, 2023 is Nil (March 31, 2022- Nil).

#### 44. FAIR VALUE

The fair values of financial assets and liabilities are included at the amount at which the instrument can be exchanged in a current transaction between willing parties, other than in a forced or liquidation sale.

The following methods and assumptions were used to estimate the fair values:

- a. Fair value of cash and cash equivalents, other bank balances, trade and other current financial assets, trade and other payables approximate their carrying amounts due to the short maturities of these instruments. The fair value of the financial assets and liabilities is included at the amount at which the instrument could be exchanged in a current transaction between willing parties, other than in a forced or liquidation sale.
- b. The Group uses the following hierarchy for determining and disclosing the fair value of financial instruments by valuation technique:
  - Level 1: quoted (unadjusted) prices in active markets for identical assets or liabilities Investment in Mutual funds
  - Level 2: other techniques for which all inputs which have a significant effect on the recorded fair value are observable, either directly or indirectly.
  - Level 3: techniques which use inputs that have a significant effect on the recorded fair value that are not based on observable market data.



#### Fair Value measurement

Total financial liabilities

Financial instruments by category (₹ in lakhs) **Particulars** As at March 31, 2023 Carrying **Fair Values** amount Level 1 Level 3 Level 2 Financial assets at amortised cost Trade receivables 13,247.00 Cash and cash equivalents 2,015.21 Bank balances other than cash and cash equivalents 201.65 Investment in Corporate fixed deposits 8,460.00 Security deposits - non current 2,209.49 Security deposits - current 21.26 Employee Loans - Non current 90.36 Employee Loans - current 16.01 Other current financial assets 287.15 26,548.13 **Total** Financial assets at fair value through Profit or Loss Current investments in mutual funds 17,180.38 17.180.38 Investment in Spardha Learnings Private Limited 700.28 700.28 Total 17,880.66 17,180.38 700.28 **Total financial assets** 44,428.79 17,180.38 700.28 Financial liabilities at amortised cost Lease liabilities 19,652.26 Employee dues 2,734.87 Trade payables 7,933.37 Payables for acquisition of property, plant and equipment 56.91 Unpaid dividend 1.36 Security deposits - current 22.78

30,401.55

Particulars		As at March	31, 2022	
	Carrying		Fair Values	
	amount	Level 1	Level 2	Level 3
Financial assets at amortised cost		·		
Trade receivables	13,114.28	_		_
Cash and cash equivalents	1,189.99	_		_
Other bank balances	1.28	_		_
Security deposits - non current	2,203.91	_		_
Security deposits - current	60.29	_		_
Investment in Corporate fixed deposits	3,000.00	_		_
Other current financial assets	200.37	_		_
Total	19,770.12			_
Financial assets at fair value through Profit or Loss				
Current investments in mutual funds	18,665.71	18,665.71		_
Total	18,665.71	18,665.71		_
Total financial assets	38,435.83	18,665.71		_
Financial liabilities at amortised cost				
Lease liabilities	23,535.26	_		_
Employee dues	474.96	_		_
Trade payables	7,466.52			_
Payables for acquisition of property, plant and equipment	106.12	_		_
Unpaid dividend	1.23			_
Security deposits - current	22.78			_
Total financial liabilities	31,606.87			_



#### Assets for which fair values are disclosed

(₹ in lakhs)

Particulars		As at Marc	n 31, 2023	
	Carrying		Fair Values	
	amount	Level 1	Level 2	Level 3
Investment properties (Note 6)*	59.45	_	70.66	-
Total	59.45	_	70.66	-

Particulars		As at March	31, 2022	
	Carrying		Fair Values	
	amount	Level 1	Level 2	Level 3
Investment properties (Note 6)*	217.94		236.13	_
Total	217.94	_	236.13	_

<sup>\*</sup>The value is determined based on rate prescribed by Government authorities for commercial properties.

During the year ended March 31, 2023 and year ended March 31, 2022, there were no transfers between Level 1, Level 2 and Level 3 fair value instruments.

#### Reconciliation of level 3 fair value measurements of financials assets is given below:

(₹ in lakhs)

Particulars	For the year ended March 31, 2023	For the year ended March 31, 2022
Opening balance	_	
Addition during the year	_	_
Redemption during the year	-	_
Closing balance	-	

#### 45. FINANCIAL RISK MANAGEMENT

The Group's principal financial liabilities comprise lease liabilities, trade and other payables. The main purpose of these financial liabilities is to finance and support the Group's operations. The Group's principal financial assets include security deposits, investment in mutual funds, trade and other receivables, and cash and cash equivalents that derive directly from its operations.

The Group's senior management oversees the management of these risks. The Group's activities expose it to a variety of credit risks, market risks, and liquidity risks. This note explains the sources of risk which the entity is exposed to and how the entity manages the risks in the financial statements.

#### a. Credit risk

Credit risk refers to the risk of default on its obligation by the counterparty resulting in a financial loss. The Group is exposed to credit risk from its operating activities (primarily trade receivables) and from its financing activities, including investments in debt mutual funds, investment in Corporate fixed deposits, balances with banks and foreign exchange transactions.

#### **Trade Receivables**

Customer credit risk is managed by each business unit subject to the Group's established policy, procedures and control relating to customer credit risk management. The Group undertakes a detailed review of the credit worthiness of clients before extending credit. Outstanding customer receivables are regularly monitored.

Trade receivables consists of a large number of customers. The Group has a credit evaluation policy for each customer and based on the evaluation, credit limit of each customer is defined. Total Trade receivables (net of provisions) as on March 31, 2023 is ₹ 13,247.00 lakhs (March 31, 2022: ₹ 13,114.28 lakhs). The Group believes the concentration of risk with respect to trade receivables is low, as its customers are located in several jurisdictions and industries and operate in largely independent markets.

The Group uses the expected credit loss model as per Ind AS 109 – 'Financial Instruments' to assess the impairment loss. The Group uses a provision matrix to compute the expected credit loss allowance for trade receivables. The provision matrix considers available external and internal credit risk factors and the Group's historical experience in respect of customers. The maximum exposure, to credit risk at the reporting date is the carrying value of each class of financial assets disclosed in Note 12.



Movement in allowance for doubtful debts are as follows: -

(₹ in lakhs)

Particulars	As at	As at
	March 31, 2023	March 31, 2022
Opening provision	2,998.40	3,280.92
Add/(Less): Additional provision recorded	8.36	(283.70)
Add: Foreign Currency translation	_	1.18
Closing provisions	3,006.76	2,998.40

#### Investments in debt mutual funds, Corporate fixed deposit, and balances with banks

Credit risk from balances with banks and investments in debt mutual funds is managed by the Group's treasury department in accordance with the Group's policy. The Group believes the concentration of risk with respect to Investment in debt mutual funds, balances with banks and investment in Corporate fixed deposits is low, as the investments of surplus funds are made only with approved counterparties.

#### b. Liquidity Risk

Liquidity risk is defined as a risk that the Group will not be able to settle or meet its obligations on time. The Group's treasury department is responsible for liquidity, funding as well as settlement management. Management monitors the Group's net liquidity position through rolling forecasts based on expected cash flows. In addition, processes and policies related to such risks are overseen by the Senior Management.

The Group's principal sources of liquidity are cash and cash equivalents, Investments in mutual funds and the cash flow generated from operations. The Group believes that the working capital is sufficient to meet its current requirements. Accordingly, no liquidity risk is perceived.

At the end of the reporting period, the Group held Mutual fund investments of ₹ 17,180.42 lakhs (March 31, 2022 ₹ 18,665.73 lakhs) that are expected to readily generate cash inflows for managing liquidity risk.

#### Maturities of financial liabilities

The tables below represents the Group's entire non-derivative financial liabilities. The amounts disclosed in the table are the contractual undiscounted cash flows.

(₹ in lakhs)

Contractual maturities of financial liabilities	As at March	31, 2023	As at March 31, 2022			
	Less than 1 year	More than 1 year	Less than 1 year	More than 1 year		
Trade payables	7,933.37	-	7,466.52	_		
Lease liabilities	3,479.69	22,952.34	4,040.62	27,882.31		
Other financial liabilities	2,815.92	_	605.09	_		

#### c. Market Risk

Market risk is the risk that the fair value of future cash flows of a financial instrument will fluctuate because of changes in market prices. Market risk comprises three types of risk viz. Currency risk, Interest rate risk and other Price risk such as equity Price risk and commodity risk.

Financial instruments affected by market risk include investments in mutual fund. The analysis excludes the impact of movements in market variables on the carrying values of gratuity and other postretirement obligations, provisions.

#### Foreign Currency risk

Foreign currency risk arises due to the fluctuations in foreign currency exchange rates. The Group does not have any material transactions in foreign currencies. Accordingly, its exposure to the foreign currency risk is limited.

Particulars of unhedged foreign currency exposures as at the reporting date:

Particulars		As at March 31, 2023		
	USD	AED	EUR	
Trade receivables	1.65	6.25	0.17	
Trade payables	0.16	_	_	

**Statutory Reports** 

# Significant accounting policies and other explanatory information to the consolidated financial statements

(₹ in lakhs)

Particulars	As	at March 31, 20	)22
	USD	AED	EUR
Trade receivables	1.29	1.26	0.42
Trade payables	0.01	_	_

The Company does not have derivatives contract outstanding as at March 31, 2023 (March 31, 2022: Nil).

#### Foreign currency risk sensitivity analysis:

A reasonably possible change in foreign exchange rates by 5% (March 31, 2022: 5%) would have increased/ (decreased) profit or loss by the amounts shown below. This analysis assumes that all other variables remain constant.

(₹ in lakhs)

Particulars	For the yea March 31		For the year ended March 31, 2022		
	5% increase	5% decrease	5% increase	5% decrease	
USD – INR	5.46	(5.46)	4.11	(4.11)	
AED – INR	6.98	6.98 (6.98)		(1.30)	
EUR – INR	1.07	(1.07)	1.78	(1.78)	
Increase/(decrease) in profit or loss	13.51	(13.51)	7.19	(7.19)	

#### Interest rate risk

Interest rate risk is the risk that the fair value or future cash flows of a financial instrument will fluctuate because of changes in market interest rates. The Group does not have any financial instruments other than investments in mutual funds that are subject to fluctuation on account of change in market interest rates.

#### Price risk

The Group is mainly exposed to the price risk due to its investment in mutual funds. The price risk arises due to uncertainties about the future market values of these investments. As at March 31, 2023, the investments in mutual funds amounts to ₹17,180.38 lakhs (March 31, 2022: ₹18,665.71 lakhs). These are exposed to price risk. To manage its price risk arising from investments in Mutual funds, the Group diversifies its portfolio. Diversification of the portfolio is in accordance with the framework and policies set by the Board of Directors. A 1% increase/ (decrease) in prices would increase/(decrease) the profit or loss by the amounts shown below.

(₹ in lakhs)

Particulars	As at March 31, 2023	As at March 31, 2022
Impact on profit/ loss		
Increase by 1%	171.80	186.66
Decrease by 1%	(171.80)	(186.66)

#### 46. Exceptional items and discontinuing operations:

Mirchi Bahrain W.L.L (MBW) launched radio broadcasting operations in the Kingdom of Bahrain on May 21, 2021. However, considering the adverse impact of COVID 19 since the launch of operations and huge quantum of license fees payables to the Ministry of Information Affairs (MOIA), Kingdom of Bahrain, the operations of MBW had become unsustainable in the current year ended March 31, 2023.

Considering the above, the Group served a notice of termination to the Ministry of Information Affairs (MOIA), Government of Bahrain expressing its inability to continue services in the region due to continued losses and high license fees. The Group is currently awaiting a formal revert on the request from the MOIA. As a part of the above, the Group had made a provision of ₹ 263.13 lakhs for onerous contracts and disclosed it as exceptional items.

Post serving the aforementioned notice and subject to the outcome of ongoing discussions with the MOIA, the operations in the Kingdom of Bahrain is considered and disclosed as discontinuing operations in the financial statements for the year ended March 31, 2023.



The financial performance and cash flows for the year ended March 31, 2023 and March 31, 2022 along with assets held for sale and liabilities associated with assets for sale for the discontinuing operations as at March 31, 2023 is given below:

#### i. Analysis of loss from discontinuing operations

(₹ in lakhs)

Particulars	For the year ended March 31, 2023	For the year ended March 31, 2022
Revenue from operations	390.65	383.32
Other income	48.40	_
Total Income -I	439.05	383.32
Expenses:		
Employee benefits expense	117.90	73.95
Finance cost	83.13	91.02
Depreciation and amortization	478.55	438.40
Operating and other expenses	141.62	90.64
Total Expenses - II	821.20	694.01
Loss before tax (I- II)- III	(382.15)	(310.69)
Tax expense	_	_
Loss for the period - IV	(382.15)	(310.69)
Expenses:		
Other Comprehensive Income for the year		
Items that will be reclassified to profit or loss		
<ul> <li>Exchange differences on translation of foreign operations</li> </ul>	5.58	9.95
<ul> <li>Income tax relating to items that will be reclassified to profit or loss</li> </ul>	_	_
Other comprehensive income for the period, net of tax - V	5.58	9.95
Total Comprehensive Income for the period (IV+ V)	(376.57)	(300.74)

#### ii. Net cash flows attributable to discontinuing operations.

(₹ in lakhs)

Particulars	For the year ended March 31, 2023	For the year ended March 31, 2022
Net cash generated from Operating Activities	177.18	107.64
Net cash used in Investing Activities	(1.18)	(24.51)
Net cash used in Financing Activities	(273.15)	(374.15)

#### iii. Information of assets and associated liabilities classified as held for sale

Particulars	For the year ended
	March 31, 2023
Non-current assets	
Property, plant and equipment	6.81
Other intangible assets	5.96
Financial assets	
Security deposits	4.22
Current assets	
Trade receivables	18.07
Cash and cash equivalents	154.23
Other current assets	4.25
Total assets classified as held for sale	193.54
Current liabilities	
Trade Payables	295.53
Other current liabilities	12.51
Employee benefit obligations	12.22
Total Liabilities associated with assets classified as held for sale	320.26



47. The relevant details in respect of the subsidiary considered in the consolidated financial statements are summarized below:

#### Year ended March 31, 2023

Name of the entity in the group	% of holding	Net Assets i.e. minus total		Shar profit		Share in other comprehensive income (OCI)		Share in total comprehensive income (OCI)	
Parent company									
Entertainment Network (India) Limited	100%	97.47%	72,743.07	41.16%	(433.07)	(29.74%)	(15.86)	44.94%	(448.93)
Subsidiary companies									
Indian									
Alternate Brand Solutions (India) Limited (ABSIL)	100%	1.63%	1,216.73	(3.10%)	32.57	_	-	(3.26%)	32.57
Foreign									
Entertainment Network, INC (EN, INC)	100%	0.31%	233.69	34.20%	(359.91)	45.85%	24.45	33.58%	(335.46)
Global Entertainment Network Limited W.L.L (GENL)	49%	0.76%	567.47	(7.86%)	82.71	73.42%	39.15	(12.20%)	121.86
Mirchi Bahrain W.L.L (MBW)	100%	(0.17%)	(129.49)	35.59%	(374.53)	10.46%	5.58	36.94%	(368.95)
Inter Company Elimination	-		1,986.48				-	_	-
Non-controlling interest									
Foreign									
GENL	-	_	_	_	23.42		9.79	_	33.21

#### Year ended March 31, 2022

Name of the entity in the group	% of holding			Share in profit or loss		Share in other comprehensive income (OCI)		Share in total comprehensive income (OCI)	
Parent company									
Entertainment Network (India) Limited	100%	97.16%	73,949.08	75.89%	(2,747.88)	188.25%	(40.70)	76.55%	(2,788.58)
Subsidiary companies									
Indian									
Alternate Brand Solutions (India) Limited (ABSIL)	100%	1.56%	1,184.16	(0.90%)	32.57	0.00%	-	(0.89%)	32.57
Foreign									
Entertainment Network, INC (EN, INC)	100%	0.38%	289.23	17.06%	(617.88)	(39.96%)	8.64	16.73%	(609.24)
Global Entertainment Network Limited W.L.L (GENL)	49%	0.59%	445.61	(1.01%)	36.74	(5.97%)	1.29	(1.04%)	38.03
Mirchi Bahrain W.L.L (MBW)	100%	0.31%	238.99	8.96%	(324.58)	(42.32%)	9.15	8.66%	(315.43)
Inter Company Elimination			3,221.89	_		_	-	_	_
Non-controlling interest									
Foreign									
GENL	_	_	227.26	_	9.18	_	0.32	_	9.51

- **48.** On October 31, 2022, the Group entered into a Share Subscription and Shareholders Agreement (SSHA) with Spardha Learnings Private Limited. As a part of the SSHA, the Group has subscribed to the below:
  - a. 9,238 Pre-Series A2 CCPS of face value of ₹ 10 and 5 equity shares of face value of ₹ 10, for a total consideration of ₹ 500.32 lakhs on November 11, 2022 as tranche 1.
  - b. 3,694 Pre-Series A2 CCPS of face value of ₹ 10 for a total consideration of ₹ 199.96 lakhs on January 30, 2023, as tranche 2.

The total investment constitutes 11.50% of the share capital of Spardha Learnings Private Limited on a fully diluted basis. The Group has classified the above investments as non-current investment in its financial information.



**49.** During the year ended March 31, 2023 and previous year ended March 31, 2022, no funds have been advanced or loaned or invested (either from borrowed funds or share premium or any other sources or kind of funds) by the Group to or in any other person(s) or entity(ies), including foreign entities ("Intermediaries") with the understanding, whether recorded in writing or otherwise, that the Intermediary shall lend or invest in party identified by or on behalf of the Group (Ultimate Beneficiaries).

The Group has not received any fund from any party(s) (Funding Party) with the understanding that the Group shall whether, directly or indirectly lend or invest in other persons or entities identified by or on behalf of the Group ("Ultimate Beneficiaries") or provide any guarantee, security or the like on behalf of the Ultimate Beneficiaries.

#### 50. DISCLOSURE OF TRANSACTIONS WITH STRUCK OFF COMPANIES

The Group did not have any material transactions with companies struck off under Section 248 of the Companies Act, 2013 or Section 560 of Companies Act, 1956 during the year ended March 31, 2023 and previous year ended March 31, 2022.

- **51.** The Group did not have any transactions to report against the following disclosure requirements as notified by MCA pursuant to amended Schedule III:
  - (a) Crypto currency or virtual currency
  - (b) Benami Property held under Prohibition of Benami Property Transactions Act, 1988 and rules made thereunder
  - (c) Registration of charges or satisfaction with Registrar of Companies
  - (d) Relating to borrowed funds:
    - i. Willful defaulter
    - ii. Utilisation of borrowed funds & share premium
    - iii. Borrowings obtained on the basis of security of current assets
    - iv. Discrepancy in Utilisation of borrowings

#### 52. DISCLOSURE IN RELATION TO UNDISCLOSED INCOME

During the year ended March 31, 2023, and previous year ended March 31, 2022, the Group has not surrendered or disclosed any income in the tax assessments under the Income Tax Act, 1961 (such as, search or survey or any other relevant provisions of the Income Tax Act, 1961). Accordingly, there are no transaction which are not recorded in the books of accounts.

53. The previous year figures have been reclassified/ regrouped to conform to this year's classification.

Signatures to notes "1" to "53" forming part of the consolidated financial statements.

#### For Walker Chandiok & Co LLP

Chartered Accountants
ICAI Firm Registration No.: 001076N/N500013

#### Gautam Wadhera

Partner Membership No. 508835 Place : Mumbai Dated : May 4, 2023 For and on behalf of the Board of Directors of **Entertainment Network (India) Limited** 

#### Vineet Jain

Chairman [DIN: 00003962] Place: Delhi Dated: May 4, 2023

#### Yatish Mehrishi

Manager and Chief Executive Officer

Place : Mumbai Dated : May 4, 2023

#### N. Subramanian

Executive Director and Group CFO [DIN: 03083775]

#### Mehul Shah

EVP Compliance and Company Secretary [Membership No. FCS: 5839]





FM RADIO | DIGITAL | LIVE



#### Entertainment Network (India) Limited

#### **REGISTERED OFFICE**

Entertainment Network (India) Limited, CIN: L92140MH1999PLC120516, 4<sup>th</sup> Floor, A-Wing, Matulya Centre, Senapati Bapat Marg, Lower Parel (West), Mumbai - 400 013.

Phone: 022-66620600 Fax: 022-66615030

E-mail: enil.investors@timesgroup.com

Website: www.enil.co.in